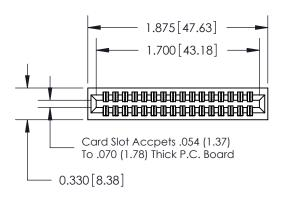
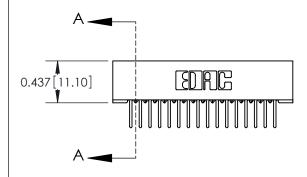
#### **Mounting Option**

01-No Mounting Lugs

#### **Contact Detail**

521-P.C. Tail .025x.013(0.64x0.33) - Tail LG.=.260(6.60) .100 [2.54] Contact Spacing x .140 [3.56] Row Spacing

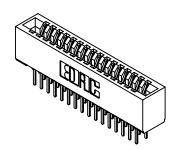


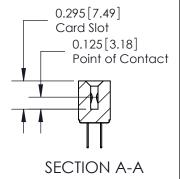


## **See Accompanying Pages for:**

- **Contact Bend Details**
- **Mounting Options**
- **Features and Specifications**







| 341/391 Series Card Edge Connector |
|------------------------------------|
| Part Number: 391-032-521-201       |

YOUR CONNECTION TO QUALITY & SERVICE

DATE: SEPT. 03/09 J.LEE SHEET 1 OF 3 NTS

341 Assembly

341 ENG MASTER

DRIGINAL

1

## **Bend Detail**







# **Mounting Options**



| 341/391 Series Card Edge Connector<br>Bend Detail and Mounting Options |                              | ACAD REFERENCE NO. 341 ENG MASTER |                          |        |  |  |
|--|------------------------------|-----------------------------------|--------------------------|--------|--|--|
|  |                              | DRAWN: J.LEE                      | DATE: <b>SEPT. 03/09</b> |        |  |  |
|  |                              | CHECKED:                          | DATE:                    |        |  |  |
| EDAC INC   | OR USED AS THE BASIS FOR THE | SCALE: NTS                        | SHEET 2                  | 2 OF 3 |  |  |
| TORONTO, ONTARIO   |                              | DRAWING NUMBER                    |                          | ISSUE  |  |  |
| YOUR CONNECTION TO QUALITY & SERVICE                                   |                              | 341 Assembly                      |                          | 1      |  |  |

ISSUE NUME

ORIGINA

#### **Features**

- UL Recognized
- .100 (2.54) Contact Spacing x .140 (3.56) Row Spacing
- Accepts .062 (1.57) Nominal Thickness P.C. Board
- Low Profile Insulator Body .437 (12.01)
- Contact Termination Options include P.C. Tail, Wire Hole, and Extender Board Bends
- Single or Dual Row Configurations
- Variety of Mounting Options
- Accepts Between Contact and In-Contact Polarizing Keys

### **Specifications**

- Insulator Material: Thermoplastic Polyester, UL 94V-0
- Contact Material: Copper, Nickel, Tin Alloy CA-725
- Contact Plating: Gold on the Mating Area, Tin on the Contact Tails, Nickel Underplate
- Current Rating: 3 Amperes Continuous
- Contact Resistance: 10 Milliohms Maximum
- Dielectric Withstanding Voltage: 1200 V AC rms at Sea Level Between Adjacent Contacts
- Insulation Resistance: 5000 Megohms Minimum
- Operating Temperature: -65 to +105 Degrees C
- Insertion Force: 16 oz (4.45 N) Maximum per Contact Pair when Tested with a .070 (1.78) Thick Gauge
- Withdrawal Force: 1 oz (0.28 N) Minimum per Contact Pair when Tested with a .054 (1.37) Thick Gauge

| 341/391 Series Card Edge Connector<br>Features and Specifications     |   | ACAD REFERENCE NO. 341 ENG MASTER |             |           |           |
|---|---|-----------------------------------|-------------|-----------|-----------|
|   |   | DRAWN:                            | J.LEE       | DATE: SEF | PT. 03/09 |
|   |   | CHECKED:                          |             | DATE:     |           |
| EDAC INC TORONTO, ONTARIO CANADA YOUR CONNECTION TO QUALITY & SERVICE | OR USED AS THE BASIS FOR THE MANUFACTURE OR SALE OF APPARATUS | SCALE:                            | NTS         | SHEET :   | 3 OF 3    |
|   |   | DRAWING                           | NUMBER      |           | ISSUE     |
|   |   | 3                                 | 41 Assembly |           | 1         |