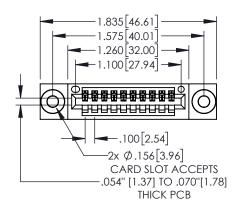
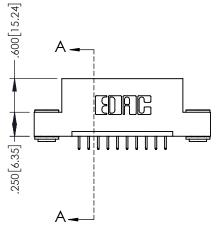
Contact Dimensions: 525-P.C. Tail .018 Sq.(0.46 Sq.) - Tail LG=.150(3.81) .100 (2.54) Contact Spacing x .200 (5.08) Row Spacing





- INSULATOR MATERIAL: THERMOPLASTIC, UL 94V-0
  - CONTACT MATERIAL; COPPER TIN ALLOY
    CONTACT PLATING: GOLD ON THE MATING AREA, TIN PLATING
    ON THE CONTACT TAILS, NICKEL UNDERPLATE



.330[8.38] CARD SLOT

1

B45/895 SERIES HIGH TEMP CARD EDGE CONNECTOR PART NUMBER: 845-010-525-103	R



ACAD REFERENCE NO	. 845-ENG-MASTER
DRAWN: R.STA.MONICA	DATE:MAY.16/2017
CHECKED:	DATE:
SCALE: 1:1	SHEET 1 OF 2
DRAWING NUMBER	ISSUE

845-ENG-MASTER

.200 5.08

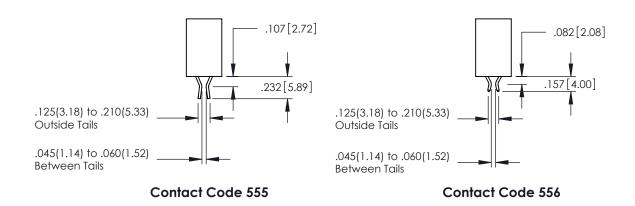
**SECTION A-A** 

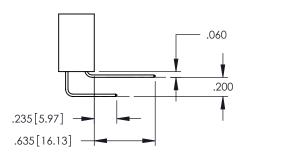
—.370<sup>[9.40]</sup>

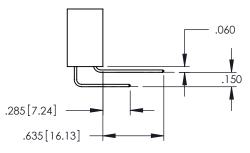
.160[4.06]

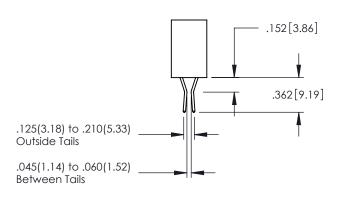
POINT OF CONTACT











## **Contact Code 558**

## **Contact Code 559**

## **Contact Code 560**

INSULATOR MATERIAL: THERMOPLASTIC POLYESTER, UL 94V-0 DAP MATERIAL AVAILABLE UPON REQUEST

CONTACT MATERIAL; COPPER ALLOY CONTACT PLATING: GOLD ON THE MATING AREA, TIN PLATING ON THE CONTACT TAILS, NICKEL UNDERPLATE

845/895 SERIES HIGH TEMP CARD EDGE CONNECTOR CONTACT CODE 555,556,558,559,560 DIMENSIONS

YOUR CONNECTION TO QUALITY & SERVICE

	ACAD REFERENCE N	0. 845-ENG-MASTER
	DRAWN: R.STA.MONICA	DATE:MAY.16/2017
	CHECKED:	DATE:
S D ED	SCALE: 1:1	SHEET 2 OF 2
	DRAWING NUMBER	ISSUE

845-ENG-MASTER