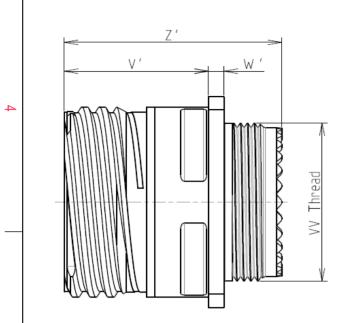
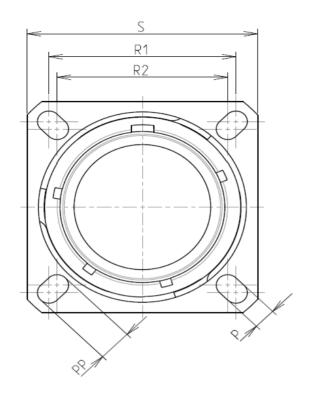
т	۵	п	m	0







LAYOUT SHOWN AS

Keying Shown as example

## CHARACTERISTICS

BASIC SERIES:

SHELL SIZE : 11

PLATING : M = Nickel

Н

SHELL TYPE : Square Flange Receptacle

CONTACT TYPE : Standard Crimp Contact

ယ

-Standard : Based on MIL-DTL-38999 Series III

	-Shell Material	: Composite			
N	-Shell Plating	: Nickel			
	-Insulator	: Thermoplastic			
	-Contacts	: Copper Alloy			
	-Seals & Grommet	: Silicon Elastomer			
	-Contact Plating	: Gold over copper Alloy 0.8µm minimum			
	-Durability	: 500 Mating cycles			
	-Delivered with Souriau contacts and Accessories				
	-Temperature Range	65°C to +200°C			
	-Salt Spray	: 2000 hours			
	-Mass	: 13.3 g ± 10%			

8D 0

G

11

М

01

В

F

E

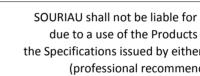
Dim	Nominal		
Р	3.25±0.2		
PP	4.93±0.2		
R1	20.62		
R2	18.26		
S	26.2±0.3		
V'	19.5+1.4/-0		
W'	2.1/3.65		
Ζ'	32 Max		
VV THREAD	M15x1-6g		


ORIENTATION : E

CONTACT LAYOUT : 11-01

CONTACT TYPE : SOCKET(500 Matings)

Е





σ		A			
				4	
AS EXAMPLE				3	
r any non-conformity or damage s which does not comply with er of the Parties or by a third party indation, technical notice.) Untry Jurisdiction & Control List FR Not Listed 1M01BE					
			MOD N°		
	CUSTOMER DRAWING				
	te Receptacle 8D series				
ar :	NPRDS / PROJECT <b>859</b>				
J.COM This document is the property of SOURIAU it must not be reproduced or communicated without permission					
U DRG N° M01BE-C			SHEET		
B		A		J	

	Ξ	۵	<b>п</b>	m		0	
		Contact Layout				Panel Cu	itout
4		01			A	SQUARE FLANGE RECEPTACLE (TYPE 0) REAR MOUNTING	
	Ctc	1#12 11-01 X Y	]		<u>∞</u> –	ØT	
ى س	A	0 0				Dim ØA ØAA R1 ØT	
						SOURIAU shall not be liable for due to a use of the Products the Specifications issued by eithe	whi er of
22						(professional recommen	intry R
					ISS DATE Designed By:	16 First Release Latest modification - by Date:	
<u> </u>					SCALE NA	General linea Tolerances:	ar
	H	G	F	E	FORMAT A3	J WWW.SOURIAU SOURIA 8D011	Ĵ
			-	- \	V		

