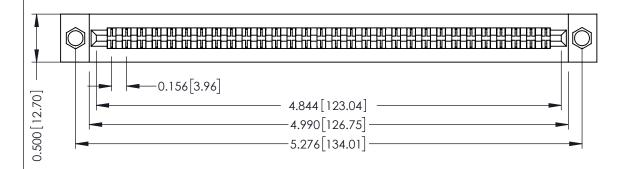
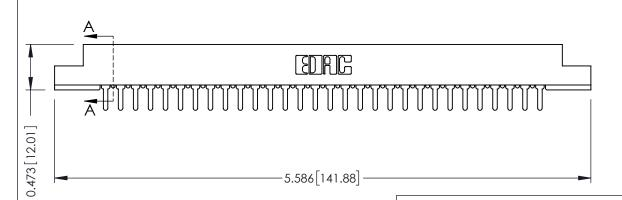
Mounting Option
.156 (3.96) Dia. Mounting Holes

**Contact Detail** 

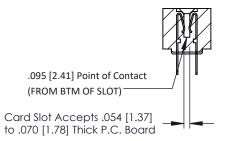
PC Tail .046x.013(1.17x0.33) - Tail LG=.213(5.41) .156 [3.96] Contact Spacing x .200 [5.08] Row Spacing THIS IS A C.A.D. GENERATED DRAWING DO NOT MAKE MANUAL REVISIONS TO MAS

ORIGINAL





## **SECTION A-A**



J.LEE

307 / 357 Card Edge Connector Part Number: 307-060-420-204

YOUR CONNECTION TO QUALITY & SERVICE

EDAC INC TORONTO, ONTAR CANADA THESE DRAWINGS AND SPECIFICATIONS
ARE THE PROPERTY OF EDAC INC.,AND
SHALL NOT BE REPRODUCED,OR COPIE
OR USED AS THE BASIS FOR THE
MANUFACTURE OR SALE OF APPARATUS
WITHOLIT WRITTEN EFFMISSION

CHECKED: DATE:

SCALE: NTS SHEET 1 OF 3

DRAWING NUMBER ISSUE

307 Assembly 1

307 ENG MASTER

DATE: AUG. 11/09

## See Accompanying Pages for:

- Contact Bend Details
- Mounting Options



