

| TOLERANCE<br>UNLESS OTHERWISE<br>SPECIFIED |       |  |
|--|-------|--|
| .X   | ±0.25 |  |
| XX   | +0.13 |  |

.XXX ±0.05

THIS IS A C.A.D. GENERATED DRAWING DO NOT MAKE MANUAL REVISIONS TO MASTER.



ISSUE NUMBER ORIGINAL





MATERIAL:

HOUSING: THERMOPLASTIC POLYESTER, UL94V-0

SHELL: STEEL, Sn or Ni PLATED

CONTACT: COPPER ALLOY SEE ORDERING GUIDE FOR PLATING

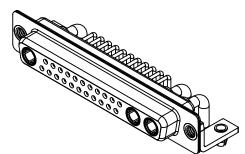
OPERATING TEMPERATURE: -55°C ~ 125°C

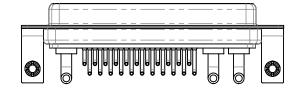


SIGNAL CONTACT RESISTANCE: 10mΩ MAX. INSULATOR RESISTANCE:  $5000M\Omega$  min.

**DIELECTRIC** 

WITHSTANDING VOLTAGE: 1000V AC rms





## **COMBINATION D-SUB**



EDAC INC TORONTO, ONTARIO CANADA

THESE DRAWINGS AND SPECIFICATIONS ARE THE PROPERTY OF EDAC INC..AND SHALL NOT BE REPRODUCED,OR COPIED OR USED AS THE BASIS FOR THE MANUFACTURE OR SALE OF APPARATUS WITHOUT WRITTEN PERMISSION.

| SW REFERENCE NO.: 630 C  | OMBO ASSEMBLY      |
|--------------------------|--------------------|
| DRAWN: C.B               | DATE: JAN. 01/2019 |
| CHECKED:                 | DATE:              |
| SCALE: (IN C.A.D. 1:1)   | SHEET 1 OF 4       |
| DRAWING NUMBER: 630-25W3 | 3240-2NB ISSUE     |

630-25W3240-2NB

PART NUMBER:



THIS SERIES FULLY CONFORMS TO THE EUROPEAN UNION DIRECTIVES 2011/65/EU FOR RoHS COMPLIANCY.

TOLERANCE UNLESS OTHERWISE SPECIFIED

.X ±0.25 .XX ±0.13 .XXX ±0.05

THIS IS A C.A.D. GENERATED DRAWING DO NOT MAKE MANUAL REVISIONS TO MASTER.



ISSUE NUMBER (1) **ORIGINAL** 

(<u>00</u>) 2W2

(OO) 0 2WK2

o(::0:

5W1

00000 3W3







11W1

00000 5W5





13W3

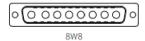




000000:::



17W5





13W6






21W4









43W2

47W1

**COMBINATION D-SUB** 



EDAC INC TORONTO, ONTARIO CANADA

THESE DRAWINGS AND SPECIFICATIONS ARE THE PROPERTY OF EDAC INC..AND SHALL NOT BE REPRODUCED, OR COPIED OR USED AS THE BASIS FOR THE MANUFACTURE OR SALE OF APPARATUS WITHOUT WRITTEN PERMISSION.

|   | SW REFERENCE NO.: 630 COMBO ASSEMBLY |  |          |      |       |       |
|---|--------------------------------------|--|----------|------|-------|-------|
|   | DRAWN: C.B                           |  | DATE:    | JAN. | 01/20 | 19    |
|   | CHECKED:                             |  | DATE:    |      |       |       |
|   | SCALE: N.T.S                         |  | SHEET    | 2    | OF    | 6     |
| ) | DRAWING NUMBER: 630-25W3             |  | 3240-2NE | 3    |       | ISSUE |

630-25W3240-2NB

PART NUMBER:

TOLERANCE UNLESS OTHERWISE SPECIFIED .X ±0.25 .XX ±0.13

.XXX ±0.05

THIS IS A C.A.D. GENERATED DRAWING DO NOT MAKE MANUAL REVISIONS TO MASTER.



ISSUE NUMBER ORIGINAL

2W2 / 2WK2

3W3 / 3WK3

5W1 Male/Female

24W7 Male/Female



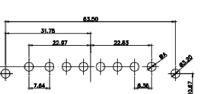






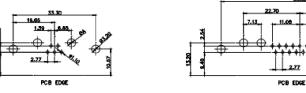
5W5 Male



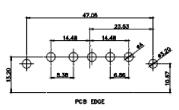


7W2 Male/Female





5W5 Female

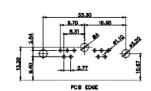


8W8 Female

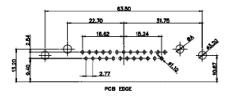


PCB EDGE

11W1 Male/Female

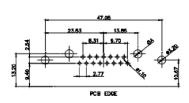


27W2 Male/Female



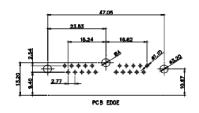


17W2 Male/Female



21W1 Male/Female

PART NUMBER:



## **COMBINATION D-SUB**



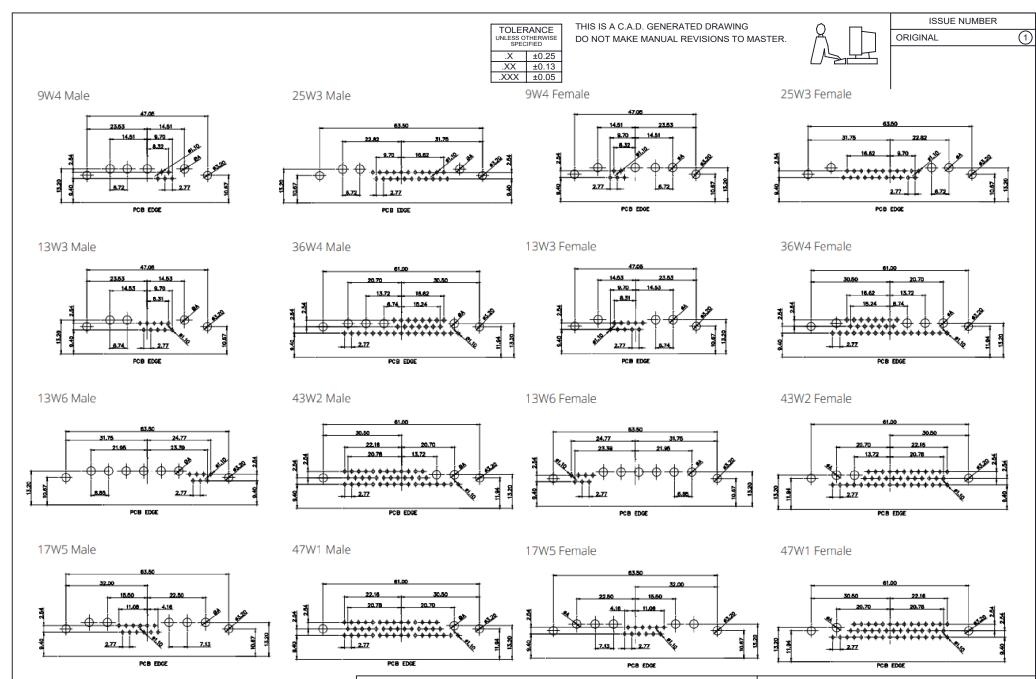
EDAC INC TORONTO, ONTARIO CANADA

THESE DRAWINGS AND SPECIFICATIONS ARE THE PROPERTY OF EDAC INC..AND SHALL NOT BE REPRODUCED,OR COPIED OR USED AS THE BASIS FOR THE MANUFACTURE OR SALE OF APPARATUS WITHOUT WRITTEN PERMISSION.

| SW REFERENCE NO.: 630 COMBO ASSEMBLY |  |       |      |       |    |  |
|--------------------------------------|--|-------|------|-------|----|--|
| DRAWN: C.B                           |  | DATE: | JAN. | 01/20 | 19 |  |
| CHECKED:                             |  | DATE: |      |       |    |  |
| SCALE: N.T.S                         |  | SHEET | 3    | OF    | 4  |  |
| DRAWING NUMBER: 630-25W3240-2NB      |  | ISSU  | F    |       |    |  |

630-25W3240-2NB

THIS SERIES FULLY CONFORMS TO THE EUROPEAN UNION DIRECTIVES 2011/65/EU FOR RoHS COMPLIANCY.





THIS SERIES FULLY CONFORMS TO THE EUROPEAN UNION DIRECTIVES 2011/65/EU FOR RoHS COMPLIANCY.

## **COMBINATION D-SUB**



EDAC INC TORONTO, ONTARIO CANADA

THESE DRAWINGS AND SPECIFICATIONS ARE THE PROPERTY OF EDAC INC..AND SHALL NOT BE REPRODUCED,OR COPIED OR USED AS THE BASIS FOR THE MANUFACTURE OR SALE OF APPARATUS WITHOUT WRITTEN PERMISSION.

| SCALE: N.T.S                         | SHEET 4 OF 4       |  |
|--------------------------------------|--------------------|--|
| CHECKED:                             | DATE:              |  |
| DRAWN: C.B                           | DATE: JAN. 01/2019 |  |
| SW REFERENCE NO.: 630 COMBO ASSEMBLY |                    |  |

DRAWING NUMBER: 630-25W3240-2NB **ISSUE** 630-25W3240-2NB PART NUMBER: