Mounting Option
No Mounting Lugs

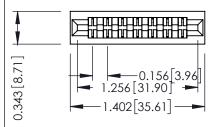
**Contact Detail** 

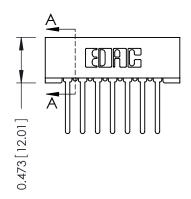
Wire Wrap .046x.013(1.17x0.33) - Tail LG=.520(13.21) .156 [3.96] Contact Spacing x .200 [5.08] Row Spacing

THIS IS A C.A.D. GENERATED DRAWING DO NOT MAKE MANUAL REVISIONS TO MAS ER.

1220F NOWBER

ORIGINAL

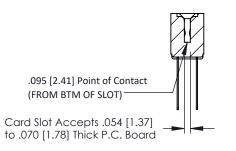




## **See Accompanying Pages for:**

- Contact Bend Details
- Mounting Options

SECTION A-A



	7 Card Edge Connector  mber: 357-014-442-201		
Pan Number.	33/-014-442-2	U1	CH
	EDAC INC	THESE DRAWINGS AND SPECIFICATIONS	SC
YOUR CONNECTION TO	TORONTO, ONTARIO CANADA OUALITY & SERVICE	ARE THE PROPERTY OF EDAC INC.AND SHALL NOT BE REPRODUCED, OR COPIED OR USED AS THE BASIS FOR THE MANUFACTURE OR SALE OF APPARATUS WITHOUT WRITTEN PERMISSION	DF

	ACAD REFERENCE NO. 307 ENG MASTER		
	DRAWN: J.LEE	DATE: AUG. 11/09	
	CHECKED:	DATE:	
S ID	SCALE: NTS	SHEET 1 OF 3	
IED	DRAWING NUMBER	ISSUE	
JS	307 Assembly	1	



