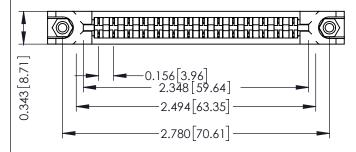
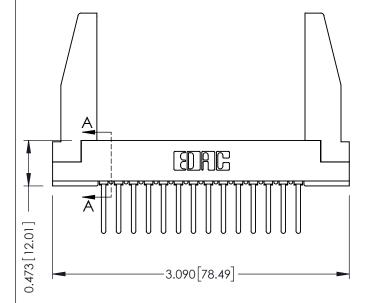
Mounting Option In-Line Card Guides **Contact Detail**

Wire Wrap .046x.014(1.17x0.36) - Tail LG=.495(12.57) .156 [3.96] Contact Spacing x .200 [5.08] Row Spacing

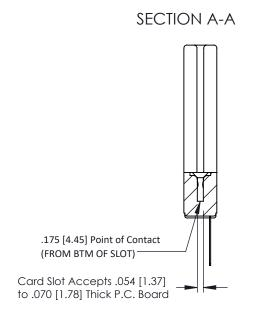






See Accompanying Pages for:

- **Contact Bend Details**
- **Mounting Options**



307 / 357 Card Edge Connector
Part Number: 357-014-541-178



ACAD KLI LIKLINGE INC	. SUV LING MASIER
DRAWN: J.LEE	DATE: AUG. 11/09
CHECKED:	DATE:
SCALE: NTS	SHEET 1 OF 3
DRAWING NUMBER	ISSUE
307 Assembly	1



