DATE: LOCATION:

TYPE: PROJECT:

CATALOG #:

LIGHTHAWK® PASSIVE INFRARED WALL SWITCH SENSOR

WALL SWITCH OCCUPANCY SENSORS

FEATURES

- · Digital passive infrared (PIR) sensor
- IntelliDAPT® self-adaptive technology; no manual adjustment required
- Single and dual relay models for ON/OFF switching
- Occupancy (auto-on) and Vacancy (manual-ON) operating modes
- 1,000 square-foot, 180° coverage area
- RhinoTuff™ vandal resistant lens
- 120/277VAC, 347VAC and 24VDC models















SPECIFICATIONS

CONSTRUCTION

- Casing high Impact injection molded plastic (UL-94-5V Impact-resistance lens)
- · Color-coded leads are 6" (152.4mm) long
- Wrap around galvanized steel mounting strap
- 2.9 oz. (82.21g)
- · White; Ivory; Light Almond; Gray; Black
- Dual-element pyrometer and 12-element cylindrical RhinoTuff lens

MOUNTING

- Single-gang NEMA-style switch box (standard switch box)
- Decorator-style wall plate sold separately

ELECTRICAL

- Natural light override range: 10-500 footcandles
- 120/277VAC;50/60Hz
- 347VAC; 50/60Hz
- 24VDC (requires power pack-sold separately)
- 120VAC: 800W Incandescent/ Electronic Ballast/ LED Driver: 1,000W Magentic Ballast; % HP Motor
- 277VAC: 1,800W Magnetic Ballast/ Electronic Ballast/ LED Driver; 1/6 HP Motor

ELECTRICAL (CONTINUED)

 347VAC: 1,500W Magnetic Ballast/ Electronic Ballast/ LED Driver: % HP Motor

OPERATIONS

- IntelliDAPT
- · Self-adjusting timer
- Self-adjusting passive infrared (PIR) sensitivity
- · Automatic false-ON/ false-OFF corrections
- No manual adjustments required
- Coverage
 - 1,000 square-foot, 180° coverage area
- Timer Settings
 - Auto mode: 4-30 minutes; self-adjusts based on occupancy
 - Fixed mode: 4, 8, 15, and 30 minutes
- · Timer Settings (Continued)
 - · Test mode: 5 seconds

OPERATING ENVIRONMENT

- Indoor use only
- Operating temperature: 32° to 104°F (0° to 40°C)
- Relative humidity (non-condensing): 0% to 95%

CERTIFICATIONS

- · Listed UL and cUL
- This product qualifies as "designated country construction material" per FAR 52.225-11 Buy American-Construction Materials under Trade Agreements effective 5/27/2020.

WARRANTY

• 5 year warranty



DATE: LOCATION:

TYPE: PROJECT:

CATALOG #:

LIGHTHAWK® PASSIVE INFRARED WALL SWITCH SENSOR

WALL SWITCH OCCUPANCY SENSORS

ORDERING GUIDE

Example: LHRIRS1-G347-WH

CATALOG #

				_			1_			_			_		
Series		But	tons		Wiring			Color			Mode*			TAA**	
LHRIRS	Passive Infrared Technology,	0	0	1	G	Ground (120/277V)		WH	White ¹		Blank	Switchable Vacancy or	1	Blank	Standard
	Single Relay	1	1		N	Neutral (120/277V)		ıv	lvory ²			Occupancy Mode			Product
		'	'		24V	Low Voltage ³		LA	Light Almond ²		М	Vacancy Mode Only		Т	TAA
					G347	Ground (347V) ⁴		GY	Gray ²						
					N347	Neutral (347V) ⁴		вк	Black ²						

Example: LHRDCIRD2-N-WH

CATALOG #

				_] –			_		
Series		Butt	tons		Wiring			Color			Mode*	
LHRDCIRD	Passive Infrared Technology, Dual Relay (Two Inputs / Two Outputs)	2	2		G N	Ground (120/277V) Neutral (120/277V)		WH IV GY	White ¹ Ivory ² Gray ²		Blank	Switchable Vacancy or Occupancy Mode

Notes:

- 1 All options available in white (WH)
- 2 Please consult factory for color options other than white
- 3 Low voltage sensors require a power pack that is sold separately
- 4 347V options only available in white (WH)
 - * Please see vacancy mode only options table below ** Please see Buy American Solutions table below

*Vacancy Mode Only Options
LHIRS1-G-WH-M
LHRIRS1-N-WH-M

**Buy American Solutions
TAA FAR §52.225-11
LHIRS1-G-WH
LHIRS1-N-WH
LHIRS1-24V-WH

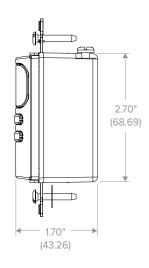


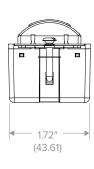
LIGHTHAWK® PASSIVE INFRARED WALL SWITCH SENSOR

WALL SWITCH OCCUPANCY SENSORS

DIMENSIONS

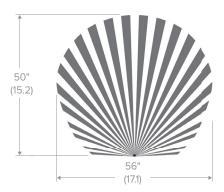






ADDITIONAL INFORMATION

Coverage Pattern

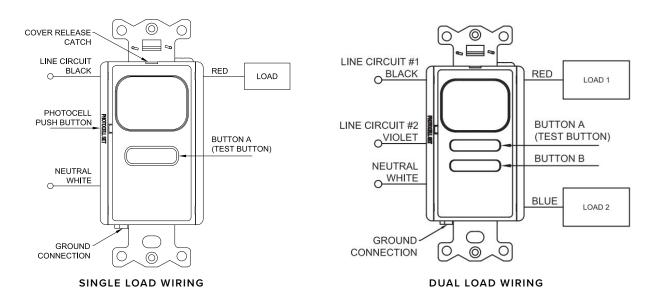


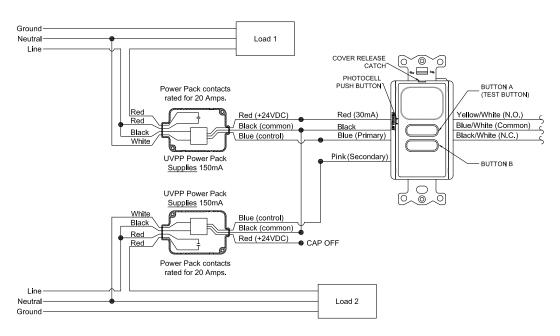
LIGHTHAWK® PASSIVE INFRARED WALL SWITCH SENSOR

WALL SWITCH OCCUPANCY SENSORS

ADDITIONAL INFORMATION CONTINUED

Wiring Diagrams





LOW VOLTAGE DUAL LEVEL CONTROL WITH TWO POWER PACKS

Pink wire replaces previous gray wire. Units with a gray instead of pink wire should be wired as the pink wire shown in the diagram.