

POWER TRANSFORMER Chassis Mount: Single Secondary

F-56X

Electrical Specifications (@25C)

- 1. Maximum Power: 71 VA
- 2. Primary: 115V 50/60 Hz
- 3. Secondary: 25.2VCT @ 2.80 Amps
- 4. Voltage Regulation: 15 % TYP @ full load to no load
- 5. Temperature Rise: 35C TYP (45C MAX allowed)

Description:

The F-56X is part of a series which has a long history of reliable service in the field, made from a proven design and constructed with UL recognized materials.

Construction:

Wound on a single channel nylon bobbin. Materials are UL recognized, Class B (130° C) rated.

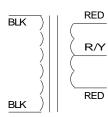
Safety:

These products are 100% hipot tested with an insulation of 1500V between primary and secondary windings as well as between the primary / secondary windings and the core.

Dimen	sions:	Units: In inches	
А	В	С	D
2.565	4.0	2.5	3.562

2.565	4.0	2.5	3.562		
Mounting Hole Diameter: .187 in					
Lead length: 7.0 inches + 1 inch					
Weight:	2.50 lb)S			

Schematic:



Primary: Black to Black Secondary: Red to Red

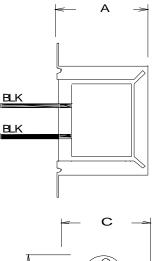
RoHS Compliance: As of manufacturing date February 2016, all standard products meet the requirements of 2015/863/EU, known as the RoHS 3 initiative.

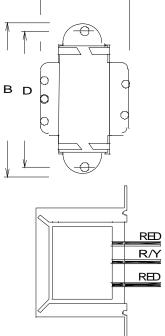
* Upon printing, this document is considered "uncontrolled". Please contact Triad Magnetics' website for the most current version.

Web: www.TriadMagnetics.com Phone 951-277-0757 Fax 951-277-2757

460 Harley Knox Blvd. Perris, California 92571







Publish Date: May 1, 2019