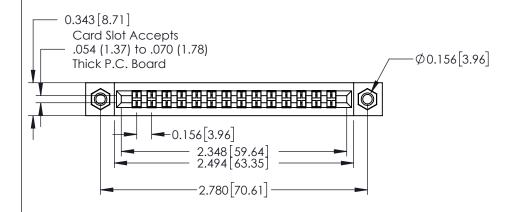
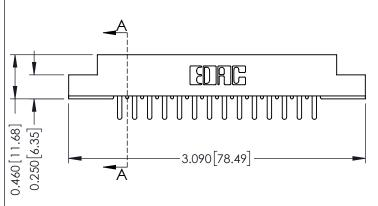
Mounting Option

107-M3-0.5 Metric Threaded Inserts

Contact Detail

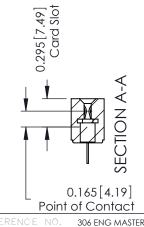
520-P.C. Tail .046x.015(1.17x0.38) - Tail LG.=.213(5.41) .156 [3.96] Contact Spacing with Single Centreline Row





See Accompanying Pages for:

- **Mounting Options**
- **Features and Specifications**



306 / 316 / 356 Card Edge Connector	
Part Number: 306-014-520-107	

YOUR CONNECTION TO QUALITY & SERVICE

DATE: SEPT. 14/09 J.LEE SHEET 1 OF 2 NTS

306 Assembly

