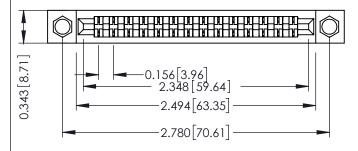
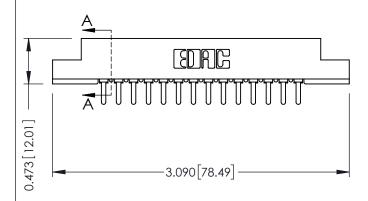
Mounting Option
.156 (3.96) Dia. Mounting Holes

Contact Detail

PC Tail .046x.014(1.17x0.36) - Tail LG=.213(5.41) .156 [3.96] Contact Spacing x .200 [5.08] Row Spacing THIS IS A C.A.D. GENERATED DRAWING DO NOT MAKE MANUAL REVISIONS TO MASTER.

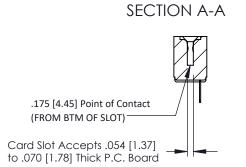
ISSUE NUMBER
ORIGINAL





See Accompanying Pages for:

- Contact Bend Details
- Mounting Options



ACAD REFERENCE NO.

307 / 357 Card Edge Connector
Part Number: 357-014-421-104

EDAC INC
TORONTO, ONTARIO
CANADA

THESE DRAWINGS AND SPECARE THE PROPERTY OF EDGE
SHALL NOT BE REPRODUCE
OR USED AS THE BASIS FOR

YOUR CONNECTION TO QUALITY & SERVICE

THESE DRAWINGS AND SPECIFICATIONS
ARE THE PROPERTY OF EDAC INC., AND
SHALL NOT BE REPRODUCED, OR COPIED
OR USED AS THE BASIS FOR THE
MANUFACTURE OR SALE OF APPARATUS
WITHOUT WRITTEN PERMISSION.

DRAWN: J.LEE	DATE: AUG. 11/09	
CHECKED:	DATE:	
SCALE: NTS	SHEET	1 OF 3
DRAWING NUMBER		ISSUE
307 Assembly		1

307 ENG MASTER



