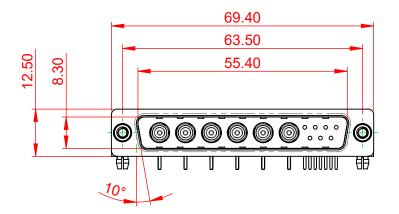
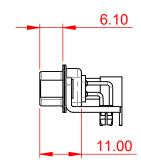


THIS IS A C.A.D. GENERATED DRAWING DO NOT MAKE MANUAL REVISIONS TO MASTER.



ISSUE NUMBER **ORIGINAL**





NOTES:

MATERIAL:

HOUSING: THERMOPLASTIC POLYESTER, UL94V-0

SHELL: STEEL, Sn or Ni PLATED

CONTACT: COPPER ALLOY SEE ORDERING GUIDE FOR PLATING

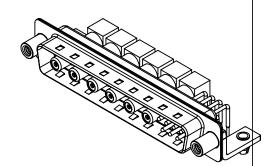
OPERATING TEMPERATURE: -55°C ~ 125°C

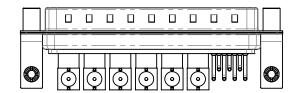


SIGNAL CONTACT RESISTANCE: 10mΩ MAX. INSULATOR RESISTANCE: $5000M\Omega$ min.

DIELECTRIC

WITHSTANDING VOLTAGE: 1000V AC rms





COMBINATION D-SUB



EDAC INC TORONTO, ONTARIO CANADA

THESE DRAWINGS AND SPECIFICATIONS ARE THE PROPERTY OF EDAC INC..AND SHALL NOT BE REPRODUCED, OR COPIED OR USED AS THE BASIS FOR THE MANUFACTURE OR SALE OF APPARATUS WITHOUT WRITTEN PERMISSION.

| | SW REFERENCE NO.: 629 COMBO ASSEMBLY | | | | |
|--|--------------------------------------|--------------------|--|--|--|
| | DRAWN: C.B | DATE: JAN. 01/2019 | | | |
| | CHECKED: | DATE: | | | |
| | SCALE: (IN C.A.D. 1:1) | SHEET 1 OF 4 | | | |
| | DRAWING NUMBER: 629-13W6240-5T5 | | | | |

629-13W6240-5T5

PART NUMBER:



THIS SERIES FULLY CONFORMS TO THE EUROPEAN UNION DIRECTIVES 2011/65/EU FOR RoHS COMPLIANCY.

TOLERANCE UNLESS OTHERWISE SPECIFIED

.X ±0.25 .XX ±0.13 .XXX ±0.05

THIS IS A C.A.D. GENERATED DRAWING DO NOT MAKE MANUAL REVISIONS TO MASTER.



ISSUE NUMBER (1) **ORIGINAL**

00 2W2





5W1

00000 3W3



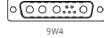




11W1

00000

5W5





13W3





000000:::



17W5

00000000 8W8



13W6




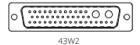
00*******00


21W4











COMBINATION D-SUB



EDAC INC TORONTO, ONTARIO CANADA

THESE DRAWINGS AND SPECIFICATIONS ARE THE PROPERTY OF EDAC INC..AND SHALL NOT BE REPRODUCED,OR COPIED OR USED AS THE BASIS FOR THE MANUFACTURE OR SALE OF APPARATUS WITHOUT WRITTEN PERMISSION.

| | SW REFERENCE NO.: 629 COMBO ASSEMBLY | | | | | | |
|---|--------------------------------------|--|-------|-------|-------|----|--|
| | DRAWN: C.B | | DATE: | JAN. | 01/20 | 19 | |
| | CHECKED: | | DATE: | | | | |
| | SCALE: N.T.S | | SHEET | 2 | OF | 6 | |
|) | DRAWING NUMBER: 629-13W6240-5T5 | | | ISSUE | : | | |

629-13W6240-5T5

PART NUMBER:

COMPLIANT

TOLERANCE UNLESS OTHERWISE SPECIFIED .X ±0.25 .XX ±0.13

.XXX ±0.05

THIS IS A C.A.D. GENERATED DRAWING DO NOT MAKE MANUAL REVISIONS TO MASTER.



ISSUE NUMBER ORIGINAL

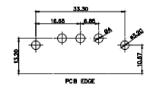
2W2 / 2WK2

3W3 / 3WK3

5W1 Male/Female

24W7 Male/Female





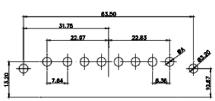




5W5 Male

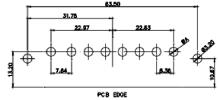
5W5 Female

8W8 Male



7W2 Male/Female

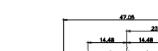




11W1 Male/Female

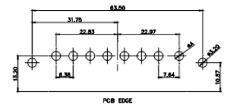
27W2 Male/Female


21W4 Male/Female



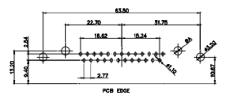
PCB EDGE

8W8 Female



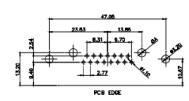


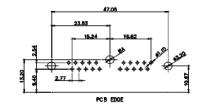
PCB EDGE



17W2 Male/Female

21W1 Male/Female





CURRENT RATING / ØA

10A / 2.2 20A / 3.3 30A / 3.7 40A / 4.2





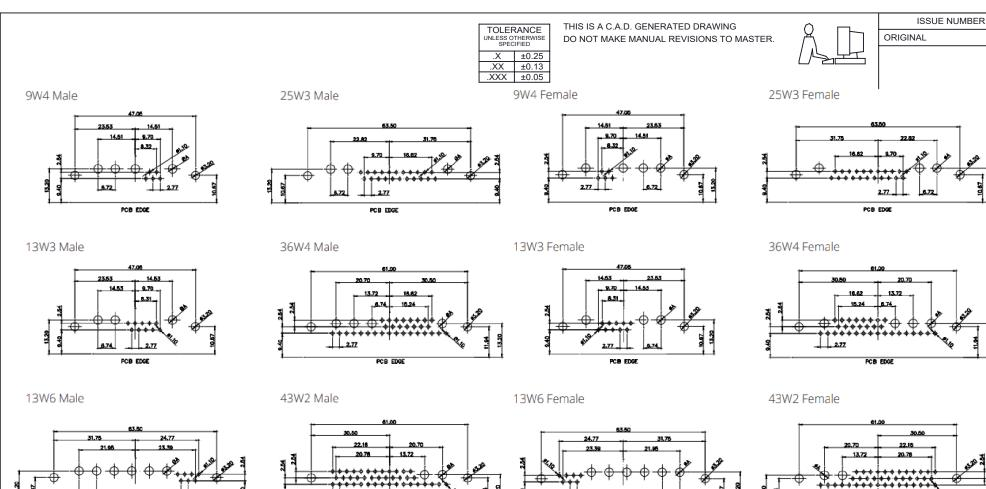
EDAC INC TORONTO, ONTARIO CANADA

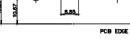
THESE DRAWINGS AND SPECIFICATIONS ARE THE PROPERTY OF EDAC INC..AND SHALL NOT BE REPRODUCED,OR COPIED OR USED AS THE BASIS FOR THE MANUFACTURE OR SALE OF APPARATUS WITHOUT WRITTEN PERMISSION.

| SW REFERENCE NO.: 629 COMBO ASSEMBLY | | | | | | |
|--------------------------------------|--|--------------------|---|----|----|--|
| DRAWN: C.B | | DATE: JAN. 01/2019 | | | 19 | |
| CHECKED: | | DATE: | | | | |
| SCALE: N.T.S | | SHEET | 3 | OF | 4 | |
| DRAWING NUMBER: 629-13W6240-5T5 | | ISSU | F | | | |

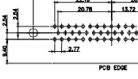
PART NUMBER: 629-13W6240-5T5

THIS SERIES FULLY CONFORMS TO THE EUROPEAN UNION DIRECTIVES 2011/65/EU FOR RoHS COMPLIANCY.

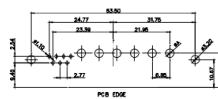


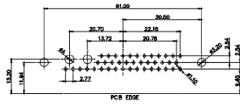


17W5 Male

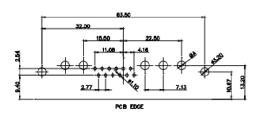


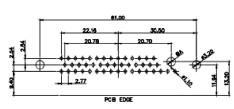
47W1 Male

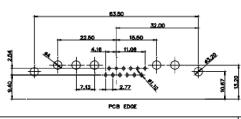


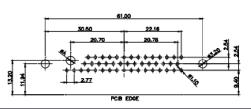


47W1 Female









COMBINATION D-SUB

17W5 Female





EDAC INC TORONTO, ONTARIO CANADA

THESE DRAWINGS AND SPECIFICATIONS ARE THE PROPERTY OF EDAC INC..AND SHALL NOT BE REPRODUCED,OR COPIED OR USED AS THE BASIS FOR THE MANUFACTURE OR SALE OF APPARATUS WITHOUT WRITTEN PERMISSION.

| SW REFERENCE NO.: 629 COMBO ASSEMBLY | | | | | |
|--------------------------------------|-------------------------------------|--------------------|-------|----|---|
| DRAWN: C.B | | DATE: JAN. 01/2019 | | | |
| CHECKED: | | DATE: | | | |
| SCALE: N.T.S | | SHEET | 4 | OF | 4 |
| DRAWING NUMBER: | 20/MING NI IMBED: 620-13/M62/10-5T5 | | ISSUE | | |

629-13006240-515 ISSUE DRAWING NUMBER: PART NUMBER: 629-13W6240-5T5