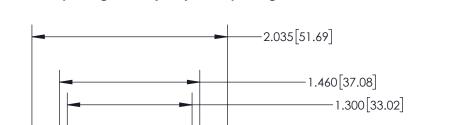
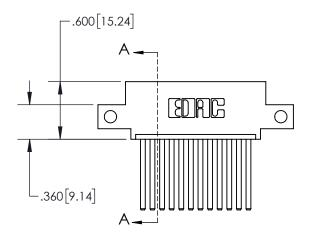
## **Contact Dimensions:** 544-Wire Wrap .050x.025(1.27x0.64) - Tail LG=.750(19.05) .100 (2.54) Contact Spacing x .200 (5.08) Row Spacing



CARD SLOT ACCEPTS -.054" [1.37] TO .070"[1.78] THICK PCB





.330[8.38] CARD SLOT SECTION A-A -.370[9.40] .160 [4.06] POINT OF **CONTACT** 

845/895 SERIES HIGH TEMP CARD EDGE CONNECTOR PART NUMBER: 845-012-544-412

YOUR CONNECTION TO QUALITY & SERVICE

CANADA

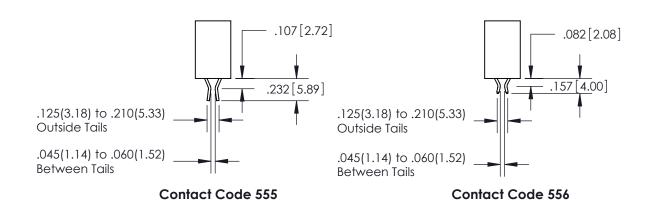
DRAWN: R.STA.MONICA DATE:MAY.16/2017 1:1 SHEET 1 OF 2 845-ENG-MASTER

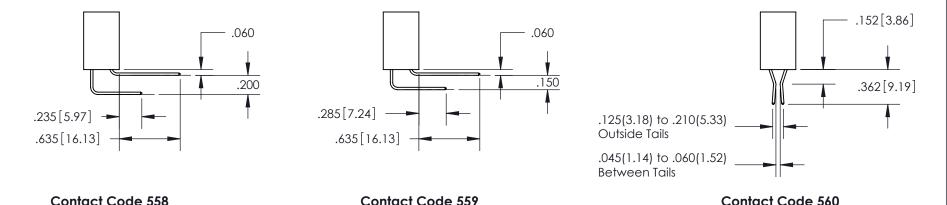
845-ENG-MASTER

INSULATOR MATERIAL: THERMOPLASTIC, UL 94V-0

CONTACT MATERIAL; COPPER TIN ALLOY
CONTACT PLATING: GOLD ON THE MATING AREA, TIN PLATING
ON THE CONTACT TAILS, NICKEL UNDERPLATE







- INSULATOR MATERIAL: THERMOPLASTIC POLYESTER, UL 94V-0 DAP MATERIAL AVAILABLE UPON REQUEST
- CONTACT MATERIAL; COPPER ALLOY

CONTACT PLATING: GOLD ON THE MATING AREA, TIN PLATING ON THE CONTACT TAILS, NICKEL UNDERPLATE

## 845/895 SERIES HIGH TEMP CARD EDGE CONNECTOR CONTACT CODE 555,556,558,559,560 DIMENSIONS

YOUR CONNECTION TO QUALITY & SERVICE

	ACAD REFERENCE NO. 845-ENG-MASTER	
	DRAWN: R.STA.MONICA	DATE: <b>MAY.16/2017</b>
	CHECKED:	DATE:
	SCALE: 1:1	SHEET 2 OF 2
D	DRAWING NUMBER	ISSUE

845-ENG-MASTER