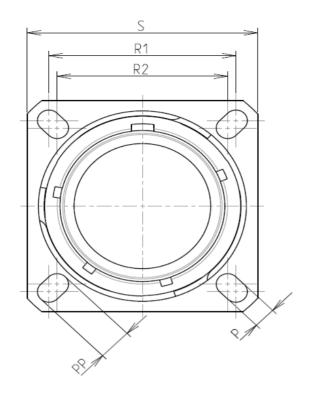
т	۵	н <b>т</b>	m	0







LAYOUT SHOWN AS

Keying Shown as example

## CHARACTERISTICS

-Salt Spray

BASIC SERIES:

ယ

 $\sim$ 

-Standard : Based on MIL-DTL-38999 Series III

-Shell Material	: Composite			
-Shell Plating	: Olive drab Cadmium			
-Insulator	: Thermoplastic			
-Contacts	: Copper Alloy			
-Seals & Grommet	: Silicon Elastomer			
-Contact Plating	: Gold over copper Alloy 0.8 $\mu m$ minimum			
-Durability	: 500 Mating cycles			
-Delivered with Souriau contacts and Accessories				
-Temperature Range	: -65°C to +175°C			

: 2000 hours

8D 0

21

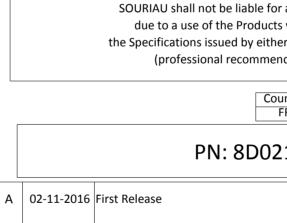
J

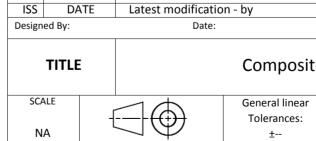
11

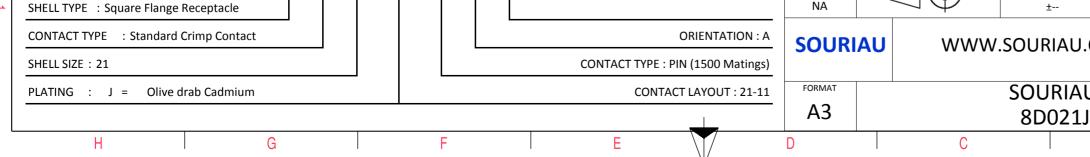
Н

А

Connector dimension			
Dim	Nominal		
Р	3.25±0.2		
PP	4.93±0.2		
R1	31.75		
R2	29.36		
S	39.7±0.3		
V	18.7+1.4/-0		
W'	2.1/4.35		
Ζ'	32 Max		
VV THREAD	M31x1-6g		







	σ	I	А		
					4
S EXA	MPLE				3
whic er of t	non-conformit h does not co he Parties or k n, technical n	mply with by a third part	.y		
intry R	y Jurisdiction & Control List Not Listed				2
1J1	1J11HA				
		CUSTOME	R DRAWING	MOD N°	
ite Receptacle 8D series					
ar	NPRDS / PROJECT				
			59		1
.cc	.COM This document is the property of SOURIAU it must not be reproduced or communicated without permission				
	DRG N°			SHEET	
J11	LHA-C			1/2	J
	В		А		

	<b>工</b>	۵	н п	m	D	0	
		Contact Layout				Panel Cuto	out
4	-x (	$ \begin{array}{c}                                     $				SQUARE FLANGE RECEPTACLE (TYPE 0) REAR MOUNTING	
	B         +:306 (7.77)           C         +:348 (8.84)           D         +:227 (5.77)           E         +:000 (0.00)           F         -:227 (5.77)           Shell         Arrangement no.         Nu	Contacts           (Insert arrangement 21-11)           On Contact Location           Y-axis         position         X-axis         Y-axis           (mm)         ID         (mm)         (mm)         (mm)           +332 (8.43)         G         -348 (8.84)         -061 (1.55)           +177 (4.50)         H         -306 (7.77)         +177 (4.50)           -061 (1.55)         J         -121 (3.07)         +332 (8.43)           -270 (6.86)         K         +000 (0.00)         +123 (3.12)           -353 (8.97)         L         +.000 (0.00)         -115 (.29)           -270 (6.86)              mber of contacts         Service contact         Contact Supersed intacts           11         12         I         All MS20055-	5		Ξ		
ယ						Dim ØA ØAA R1 ØT	
	3					SOURIAU shall not be liable for a due to a use of the Products v the Specifications issued by either (professional recommend	vhi of
N						Coun FR	try
						PN: 8D021	J
					A 02-11	-2016 First Release	
					ISS DA Designed By:	TE Latest modification - by Date:	
					TITLE	Composit	e
<b>_</b>					SCALE	General linear Tolerances:	
					SOURI	AU WWW.SOURIAU.	С
					FORMAT A3	SOURIAU 8D021J	
l	Н	G	F	E	D	С	

