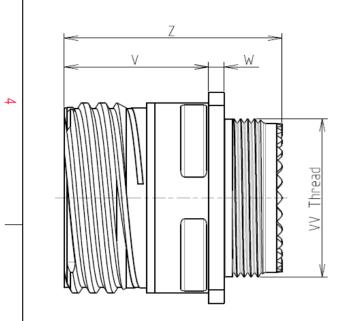
Ŧ	۵	н п	m	0







LAYOUT SHOWN AS

Keying Shown as example

CHARACTERISTICS

-Salt Spray

BASIC SERIES:

SHELL SIZE : 25

SHELL TYPE : Square Flange Receptacle

PLATING : Z = Black Zinc Nickel

Н

CONTACT TYPE : Standard Crimp Contact

ယ

 \sim

-Standard : Based on MIL-DTL-38999 Series III

-Shell Material	: Aluminium			
-Shell Plating	: Black Zinc Nickel			
-Insulator	: Thermoplastic			
-Contacts	: Copper Alloy			
-Seals & Grommet	: Silicon Elastomer			
-Contact Plating	: Gold over copper Alloy 0.8µm minimum			
-Durability	: 500 Mating cycles			
-Delivered with Souriau contacts and Accessories				
-Temperature Range	: -65°C to +175°C			

: 500 hours

8D 0

G

25

Ζ

41

S

F

E

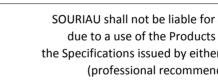
Connector dimension			
Dim	Nominal		
Р	3.91±0.2		
PP	6.15±0.2		
R1	38.1		
R2	34.93		
S	46±0.3		
V	20.07+0/-1.25		
W	2.1/3.2		
Z	31.5 Max		
VV THREAD	M37x1-6g		


ORIENTATION : E

CONTACT LAYOUT : 25-41

CONTACT TYPE : SOCKET(500 Matings)

Е





	Φ		A				
		I					
		•			4		
A		"			4		
	C G	N. W.W.W.					
		1					
C					3		
S EXA	AMPLE						
	non-conformit ch does not co						
er of the Parties or by a third party adation, technical notice.)							
Intry R	Jurisdiction & Control List Not Listed				2		
25Z41SE							
-							
		CUSTOME	R DRAWING	MOD N°	<u> </u>		
um	Recentari	e 80 ceri	e s				
un	m Receptacle 8D series						
ar	NPRDS / PROJECT 859						
This document is the property of							
I.COM it must not be reproduced or communicated without permission							
	DRG N°	commun		SHEET			
	1SE-C			1/2			
	В		А		,		

-	Ŧ	۵	г	m	D	0	
		Contact Layout 41				Pa SQUARE FLANGE RECEPTACLE (TYPE 0) REAR MOUNTING R1	nel Cutou
4		22#22D, 3#20 11#16, 2#12 3#8 Triax 25-41	٦		22 -		2
	Ctc X A 0 B 7.09 C 10.77 D 12.94 E 13.27 F 8.17 G 4.67 H 0 J -4.67	Y Ctc X Y 10.79 Y -5.37 7.92 11.34 Z 3.32 5.72 7.92 a 7.96 -0.42 3.39 b 0 -6.6 -1.62 c -7.96 -0.42 -6.44 d -3.32 5.72 -12.53 e 0 4.48 -13.37 f 3.07 -12.53 g 5.32 0.005			¥	ØA	δT
cى ا	$\begin{array}{c c c c c c c c c c c c c c c c c c c $	$\begin{array}{c c c c c c c c c c c c c c c c c c c $				Dim ØA ØAA R1 ØT	
	+					SOURIAU shall not be liab due to a use of the Pro the Specifications issued by (professional recor	oducts wh y either of
N						PN: 8[Country FR D0252
					A 10-10-20 ISS DATE Designed By:	16 First Release Latest modification - by Date:	
_					SCALE NA		minium ral linear rances: ±
					FORMAT		RIAU.C
					A3		025Z4
_	Н	G	F	E	D	C	

