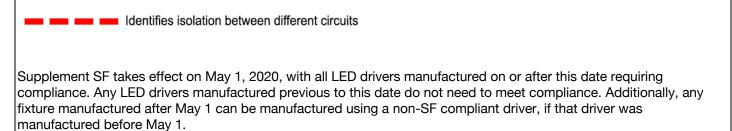
	PRODUCT BULLETIN				
CUSTOMER NAME	ALL CUSTOMERS	ALL CUSTOMERS			
MODEL AFFECTED	ESS, ESP, ESM, EV	ESS, ESP, ESM, EVM, PSB, PHB, SLM, TLM SERIES			
PROCESS CHANGE ORDER #	PB20191202001	IMPLEMENTATION DATE	12/02/2019		
DESCRIPTION OF CHANGE: ERP changes to accommodate UL8750 supplement SF (0-10 V dimming circuit isolation)					
CUSTOMER CONTACT	MARC MC/	ANDREW (Marc@erp-power.com)			
CUSTOMER CONTACT DATE OF NOTIFICATION	MARC MC/	ANDREW (Marc@erp-power.com) 12/04/2019			
DATE OF NOTIFICATION DESCRIPTION OF CHANGE LED drivers manufactured on or after	: UL standard 8750 suppleme er May 1, 2020. This suppleme Itput circuit. In order to achiev		tween an LED		



Control Circuits

Secondary Circuits

Control Circuits

Primary Circuits

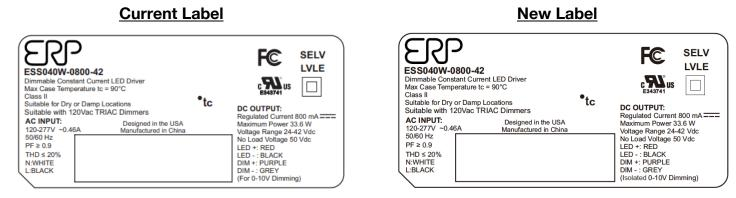
ERP LED drivers that have been updated to supplement SF compliance will not feature any changes to its case design, and all dimensions of the case will remain the same. Additionally, the electrical specifications of updated drivers will remain the same. There will be no change to how customers order ERP drivers, as both the part numbering system, and price of drivers will remain unchanged.

Manufacturers do not need to resubmit their fixtures to UL for recertification when switching to SF compliant drivers. Their previous certification will remain valid.

DATE OF /	APPROVAL
-----------	----------

12/04/2019

There are two characteristics of ERP drivers that have been updated to supplement SF compliance that will change: the 0-10 V dimming profile, and a label change to signify supplement SF compliance. New 0-10 V dimming profiles are shown at the end of this product bulletin. The following is an example of the label change to be made:



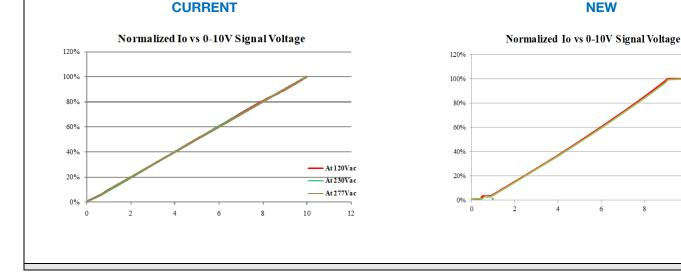
The new labels change the phrase "For 0-10V Dimming" to "Isolated 0-10V Dimming" to reflect that an ERP driver has been updated to supplement SF compliance without having to use the barcode to determine the date of manufacture.

For customers that are interested in sampling the SF compliant version of a driver, samples for evaluation are available. Please contact your sales representative for ordering SF compliant samples. The following model numbers are being provided for sampling purposes:

- ESS030W-0700-42-ISO (representative of ESS, ESST, ESSV series)
- ESS015W-0350-42-ISO (representative of ESS, ESST, ESSV series)
- PSB50W-1200-42-ISO (representative of PSB, PHB series)
- ESP050W-1200-42-ISO (representative of ESP, ESPT, ESPV, ESM, EVM series)

ERP anticipates the manufacture of supplement SF compliant drivers to begin in March 2020. Subsequent product bulletins will be released for each product family with exact date codes of supplement SF implementation.

ESS, ESP, ESM, EVM 0-10V Dimming Profile





At 120Vac

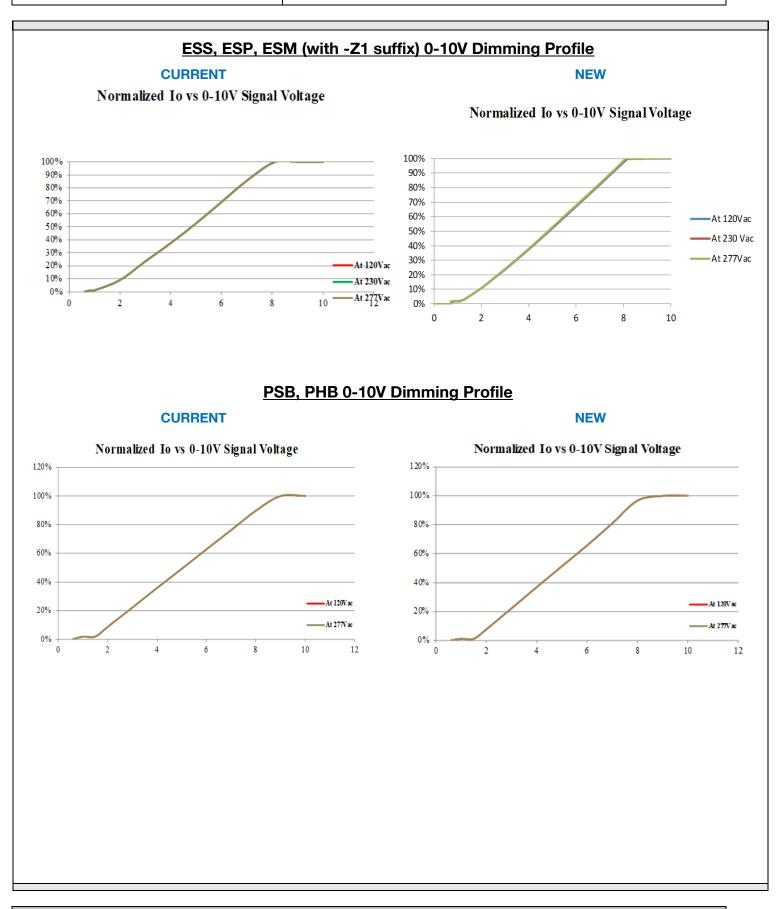
At 230Vac

= At 277Vac

12

10

12/04/2019



DATE OF A	PPROVAL
-----------	---------

12/04/2019

List of ERP Standard Part Numbers Affected by UL8750 Supplement SF Compliance

Here below is the list of all the ERP standard part numbers that will be changed to comply with the UL8750 supplement SF requirements. If this list does not include 1 or more specific part numbers that you are currently using, please contact your ERP sales representative immediately.

ERM060W-0700-82 ESS010W-0750-12 EVM090W-1700-48-N1B ERM060W-1400-42 ESS015W-0300-42 EVM090W-2000-42-Z1B ERM060W-1600-42 ESS015W-0350-32 EVM100W-2100-45 ERM060W-1750-40 ESS015W-0350-42 EVM100W-2350-42 ERM060W-2100-28 ESS015W-0440-25 PHB30W-0500-42 ESM020W-0280-42 ESS015W-0440-25 PHB30W-0500-42 ESM020W-0350-42-Z1 ESS015W-0700-18 PHB50W-1200-42 ESM020W-0400-42 ESS015W-1070-18-Z1 PSB30E-0700-42 ESM020W-0400-42 ESS015W-1050-14 PSB30E-0700-42 ESM020W-0440-25 ESS015W-1050-14 PSB30E-0700-42-T ESM030W-0500-42 ESS020W-0350-56 PSB30W-0700-42 ESM030W-0700-42 ESS020W-0400-42 PSB30W-0700-42 ESM030W-0700-42 ESS020W-0500-32 PSB30W-0700-42-S ESM030W-0900-42 ESS020W-0500-34 PSB40E-1400-27-T ESM040W-0900-42 ESS020W-0500-42 PSB50E-1200-42 ESM050W-1400-34 ESS030W-0500-42 PSB50E-1200-42 ESM050W-1400-34 ESS030W-0500-42 PSB50E-1200-42 ESM050W-14			
ERM060W-1400-42 ESS015W-0300-42 EVM090W-2000-42-Z1B ERM060W-1600-42 ESS015W-0350-32 EVM100W-2100-45 ERM060W-2100-28 ESS015W-0350-42 EVM120W-2700-42 ESM020W-0280-42 ESS015W-0440-25 PHB30W-0500-42 ESM020W-0350-42-Z1 ESS015W-0700-18 PHB50W-1200-42 ESM020W-0350-42-Z1 ESS015W-0700-18-Z1 PSB30E-0700-34-T ESM020W-0440-34 ESS015W-1000-12 PSB30E-0700-42 ESM020W-0440-34 ESS015W-1050-14 PSB30E-0700-42 ESM020W-0440-34 ESS015W-1050-14 PSB30E-0700-42 ESM030W-0500-42 ESS015W-1050-14 PSB30W-0700-42 ESM030W-0500-42 ESS020W-0400-42 PSB30W-0700-42 ESM030W-0700-42 ESS020W-0400-42 PSB30W-0700-42 ESM030W-0700-42 ESS020W-0500-32 PSB30W-0700-42-S ESM030W-0900-42 ESS020W-0500-34 PSB40E-1400-27-T ESM040W-0900-42 ESS020W-1400-14 PSB40E-1400-27-T ESM040W-0900-42 ESS030W-0500-42 PSB50E-1200-42 ESM050W-1100-42 ESS030W-0500-42 PSB50E-1200-42 ESM050W-14	ERM050W-1800-28	ESS010W-0700-13-Z1	EVM090W-1050-84
ERM060W-1600-42 ESS015W-0350-32 EVM100W-2100-45 ERM060W-1750-40 ESS015W-0350-42 EVM100W-2350-42 ERM060W-2100-28 ESS015W-0350-42-Z1 EVM120W-2700-42 ESM020W-0280-42 ESS015W-0440-25 PHB30W-0500-42 ESM020W-0350-42-Z1 ESS015W-0440-34 PHB50W-10850-56 ESM020W-0400-42 ESS015W-0700-18 PHB50W-1200-42 ESM020W-0440-25 ESS015W-1000-12 PSB30E-0700-42 ESM020W-0440-34 ESS015W-1050-14 PSB30E-0700-42 ESM020W-0440-34 ESS015W-1050-14 PSB30E-0700-42 ESM030W-0500-42 ESS020W-0350-56 PSB30W-0700-42 ESM030W-0500-42 ESS020W-0400-42 PSB30W-0700-42 ESM030W-0700-42-Z1 ESS020W-0400-42 PSB30W-0700-42 ESM030W-0900-26 ESS020W-0500-32 PSB30W-1050-27 ESM030W-0900-42 ESS020W-0500-34 PSB40E-1400-27-T ESM040W-0900-42 ESS020W-0500-34 PSB40E-1400-27-T ESM050W-1200-42 ESS030W-0500-42 PSB50E-0850-56-T ESM050W-1400-34 ESS030W-0500-42 PSB50E-1200-42 ESM050W-1400-34			
ERM060W-1750-40 ESS015W-0350-42 EVM100W-2350-42 ERM060W-2100-28 ESS015W-0350-42-Z1 EVM120W-2700-42 ESM020W-0280-42 ESS015W-0440-25 PHB30W-0500-42 ESM020W-0350-42-Z1 ESS015W-0440-34 PHB50W-0800-56 ESM020W-0400-42 ESS015W-0700-18 PHB50W-1200-42 ESM020W-0400-42 ESS015W-0700-18-Z1 PSB30E-0700-42 ESM020W-0440-25 ESS015W-1000-12 PSB30E-0700-42 ESM020W-0440-25 ESS015W-1050-14 PSB30E-0700-42 ESM020W-0440-25 ESS020W-0350-56 PSB30W-0700-42 ESM030W-0500-42 ESS020W-0400-42 PSB30W-0700-42 ESM030W-0700-42 ESS020W-0400-42 PSB30W-0700-42 ESM030W-0900-26 ESS020W-0500-32 PSB30W-1050-27 ESM030W-0900-26 ESS020W-0700-24 PSB40E-1400-27-T ESM040W-0900-42 ESS020W-0700-24 PSB40E-1400-27-T ESM040W-0900-42 ESS020W-1400-14 PSB50E-6850-56-T ESM050W-1200-42 ESS030W-0550-42 PSB50E-1200-42 ESM050W-1400-34 ESS030W-0550-42 PSB50E-1200-42 ESM050W-1400-34 </td <td>ERM060W-1400-42</td> <td>ESS015W-0300-42</td> <td>EVM090W-2000-42-Z1B</td>	ERM060W-1400-42	ESS015W-0300-42	EVM090W-2000-42-Z1B
ERM060W-2100-28 ESS015W-0350-42-Z1 EVM120W-2700-42 ESM020W-0280-42 ESS015W-0440-25 PHB30W-0500-42 ESM020W-0350-42.21 ESS015W-0700-18 PHB50W-1200-42 ESM020W-0440-25 ESS015W-0700-18.21 PSB30E-0700-42 ESM020W-0440-25 ESS015W-1000-12 PSB30E-0700-42 ESM020W-0440-24 ESS015W-1050-14 PSB30E-0700-42 ESM030W-0500-42 ESS015W-1050-14-Z1 PSB30E-0700-42 ESM030W-0500-42 ESS020W-0350-56 PSB30W-0700-34 ESM030W-0700-42 ESS020W-0400-42 PSB30W-0700-42 ESM030W-0700-42 ESS020W-0400-42 PSB30W-0700-42 ESM030W-0700-42 ESS020W-0500-32 PSB30W-1050-27 ESM030W-0900-26 ESS020W-0500-34 PSB40E-1400-27-T ESM040W-0900-42 ESS020W-0700-24 PSB40E-1400-27-T ESM040W-0900-42 ESS030W-0500-42 PSB50E-1200-42 ESM050W-11050-42 ESS030W-0500-42 PSB50E-1200-42 ESM050W-1400-34 ESS030W-0550-42 PSB50E-1200-42 ESM050W-1400-34 ESS030W-0550-42 PSB50E-1200-42 ESM050W-1400-42<	ERM060W-1600-42	ESS015W-0350-32	EVM100W-2100-45
ESM020W-0280-42 ESS015W-0440-25 PHB30W-0500-42 ESM020W-0350-42 ESS015W-0440-34 PHB50W-0850-56 ESM020W-0350-42-Z1 ESS015W-0700-18 PHB50W-1200-42 ESM020W-0440-25 ESS015W-1000-12 PSB30E-0700-42 ESM020W-0440-25 ESS015W-1000-12 PSB30E-0700-42 ESM020W-0440-34 ESS015W-1050-14 PSB30E-0700-42 ESM030W-0500-42 ESS015W-1050-14-Z1 PSB30E-1050-27-T ESM030W-0500-42 ESS020W-0350-56 PSB30W-0700-42 ESM030W-0700-42 ESS020W-0400-42 PSB30W-0700-42 ESM030W-0700-42-Z1 ESS020W-0400-34 PSB30W-0700-42-S ESM030W-0900-26 ESS020W-0500-32 PSB30W-1050-27 ESM040W-0800-42 ESS020W-0700-34 PSB40E-1400-27-T ESM040W-0900-42 ESS020W-1400-14 PSB50E-0850-66-T ESM040W-0900-42 ESS030W-0500-42 PSB50E-1200-42 ESM050W-1400-34 ESS030W-0550-42 PSB50E-1200-42 ESM050W-1400-34 ESS030W-0500-42 PSB50E-1200-42 ESM060W-1400-42 ESS030W-0700-42 PSB50W-1200-42 ESP040W-0900-42 </td <td>ERM060W-1750-40</td> <td>ESS015W-0350-42</td> <td>EVM100W-2350-42</td>	ERM060W-1750-40	ESS015W-0350-42	EVM100W-2350-42
ESM020W-0350-42 ESS015W-0440-34 PHB50W-0850-56 ESM020W-0350-42-Z1 ESS015W-0700-18 PHB50W-1200-42 ESM020W-0400-42 ESS015W-0700-18-Z1 PSB30E-0700-34-T ESM020W-0440-34 ESS015W-1000-12 PSB30E-0700-42-T ESM030W-0500-42 ESS015W-1050-14-Z1 PSB30E-1050-27-T ESM030W-0500-42 ESS020W-0350-56 PSB30W-0700-42 ESM030W-0700-42 ESS020W-0400-42 PSB30W-0700-42 ESM030W-0700-42-Z1 ESS020W-0400-42 PSB30W-0700-42 ESM030W-0700-42-Z1 ESS020W-0500-32 PSB30W-0700-42-S ESM030W-0900-26 ESS020W-0500-34 PSB40E-1400-27-T ESM040W-0800-42 ESS020W-0700-24 PSB50E-1400-27-T ESM040W-0900-42 ESS020W-1400-14 PSB50E-0850-56-T ESM050W-11200-42 ESS030W-0500-42 PSB50E-1200-42 ESM050W-1400-34 ESS030W-0550-42 PSB50E-1200-42 ESM050W-1400-34 ESS030W-0550-42 PSB50E-1200-42 ESM050W-1400-42 ESS030W-0700-42 PSB50W-1050-85 ESP050W-1400-34 ESS030W-0700-42 PSB50W-1200-42 ESP0	ERM060W-2100-28	ESS015W-0350-42-Z1	EVM120W-2700-42
ESM020W-0350-42-Z1 ESS015W-0700-18 PHB50W-1200-42 ESM020W-0400-42 ESS015W-0700-18-Z1 PSB30E-0700-34-T ESM020W-0440-25 ESS015W-1000-12 PSB30E-0700-42 ESM020W-0440-34 ESS015W-1050-14 PSB30E-0700-42-T ESM030W-0550-42 ESS020W-0350-66 PSB30W-0700-42 ESM030W-0550-42 ESS020W-0400-42 PSB30W-0700-42 ESM030W-0700-42 ESS020W-0450-42 PSB30W-0700-42-S ESM030W-0700-42-Z1 ESS020W-0500-32 PSB30W-0700-42-S ESM030W-0900-42 ESS020W-0500-34 PSB40E-1400-27-T ESM040W-0800-42 ESS020W-0700-24 PSB40E-1400-27-T ESM040W-0900-42 ESS020W-1400-14 PSB40E-1400-27-T ESM040W-0900-42 ESS020W-1400-14 PSB50E-1200-42 ESM050W-1050-42 ESS030W-0500-42 PSB50E-1200-42 ESM050W-1400-34 ESS030W-0550-42 PSB50E-1200-42-T ESM060W-1400-42 ESS030W-0550-42 PSB50E-1200-42-T ESM060W-1400-42 ESS030W-0700-32 PSB50E-1200-42-T ESP040W-0900-42 ESS030W-0700-42 PSB50W-1050-43 ESP05	ESM020W-0280-42	ESS015W-0440-25	PHB30W-0500-42
ESM020W-0400-42 ESS015W-0700-18-Z1 PSB30E-0700-34-T ESM020W-0440-25 ESS015W-1000-12 PSB30E-0700-42 ESM020W-0440-34 ESS015W-1050-14 PSB30E-0700-42-T ESM030W-0500-42 ESS015W-1050-14-Z1 PSB30E-1050-27-T ESM030W-0700-42 ESS020W-0350-56 PSB30W-0700-42 ESM030W-0700-42-Z1 ESS020W-0400-42 PSB30W-0700-42 ESM030W-0700-42-Z1 ESS020W-0500-32 PSB30W-0700-42-S ESM030W-0900-26 ESS020W-0500-32 PSB30W-1050-27 ESM040W-0800-42 ESS020W-0500-34 PSB40E-1400-27-T ESM040W-0900-42 ESS020W-0500-34 PSB40E-1400-27-T ESM040W-0900-42 ESS020W-1400-14 PSB40E-1400-27 ESM050W-1050-42 ESS020W-1400-14 PSB40E-1400-27 ESM050W-1400-34 ESS030W-0500-42 PSB50E-1200-42 ESM050W-1400-34 ESS030W-0500-42 PSB50E-1200-42 ESM060W-1400-42 ESS030W-0500-42 PSB50E-1200-42 ESM060W-1400-42 ESS030W-0700-32 PSB50W-1200-42 ESP040W-0900-42 ESS030W-0700-32 PSB50W-1400-34 ESP050W-14	ESM020W-0350-42	ESS015W-0440-34	PHB50W-0850-56
ESM020W-0440-25 ESS015W-1000-12 PSB30E-0700-42 ESM020W-0440-34 ESS015W-1050-14 PSB30E-0700-42-T ESM030W-0500-42 ESS015W-1050-14-Z1 PSB30E-1050-27-T ESM030W-0550-42 ESS020W-0350-56 PSB30W-0700-42 ESM030W-0700-42-Z1 ESS020W-0400-42 PSB30W-0700-42 ESM030W-0700-42-Z1 ESS020W-0400-42 PSB30W-0700-42-S ESM040W-0800-42 ESS020W-0500-32 PSB30W-1050-27 ESM040W-0900-42 ESS020W-0500-34 PSB40E-1400-27-T ESM040W-0900-42 ESS020W-0700-24 PSB40E-1400-27-T ESM040W-0900-42 ESS020W-1400-14 PSB50E-1200-42 ESM050W-1050-42 ESS030W-0500-42 PSB50E-1200-42 ESM050W-1400-34 ESS030W-0500-42 PSB50E-1200-42 ESM060W-1400-42 ESS030W-050-42 PSB50E-1200-42 ESM060W-1400-42 ESS030W-0700-32 PSB50E-1400-34-T ESP040W-0900-42 ESS030W-0700-32 PSB50W-0550-85 ESP050W-11050-42 ESS030W-0700-42 PSB50W-1020-42 ESP050W-1400-34 ESS030W-0700-42 PSB50W-1200-42 ESP050W-1400-	ESM020W-0350-42-Z1	ESS015W-0700-18	PHB50W-1200-42
ESM020W-0440-34 ESS015W-1050-14 PSB30E-0700-42-T ESM030W-0500-42 ESS015W-1050-14-Z1 PSB30E-1050-27-T ESM030W-0550-42 ESS020W-0350-56 PSB30W-0700-34 ESM030W-0700-42 ESS020W-0400-42 PSB30W-0700-42 ESM030W-0700-42-Z1 ESS020W-0450-42 PSB30W-0700-42-S ESM030W-0900-26 ESS020W-0500-32 PSB30W-1050-27 ESM040W-0800-42 ESS020W-0500-34 PSB40E-1400-27-T ESM040W-0900-42 ESS020W-0700-24 PSB40E-1400-27-T ESM040W-0900-43 ESS020W-1400-14 PSB40E-1400-27-T ESM050W-1050-42 ESS020W-1400-14-Z1 PSB50E-0850-56-T ESM050W-1200-42 ESS030W-0500-42 PSB50E-1200-42 ESM050W-1400-34 ESS030W-0500-42 PSB50E-1200-42 ESM060W-1400-42 ESS030W-0550-42 PSB50E-1400-34-T ESP040W-0700-56 ESS030W-0620-42 PSB50E-1400-34-T ESP040W-0900-42 ESS030W-0700-32 PSB50W-0550-85 ESP050W-11050-42 ESS030W-0700-42 PSB50W-1200-42 ESP050W-1400-34 ESS030W-0700-42 PSB50W-1200-42 ESP050	ESM020W-0400-42	ESS015W-0700-18-Z1	PSB30E-0700-34-T
ESM030W-0500-42ESS015W-1050-14-Z1PSB30E-1050-27-TESM030W-0550-42ESS020W-0350-56PSB30W-0700-34ESM030W-0700-42ESS020W-0400-42PSB30W-0700-42ESM030W-0700-42-Z1ESS020W-0450-42PSB30W-0700-42-SESM030W-0900-26ESS020W-0500-32PSB30W-1050-27ESM040W-0800-42ESS020W-0500-34PSB40E-1400-27-TESM040W-0900-42ESS020W-0700-24PSB40E-1400-27-TESM040W-0900-42ESS020W-1400-14PSB40E-1400-27-TESM050W-1050-42ESS020W-1400-14-Z1PSB50E-0850-56-TESM050W-1050-42ESS030W-0500-42PSB50E-1200-42ESM050W-1400-34ESS030W-0550-42-Y1PSB50E-1200-42ESM060W-1400-42ESS030W-0550-42-Y1PSB50E-1200-42-TESP040W-0900-42ESS030W-0620-42PSB50W-0550-85ESP050W-1050-42ESS030W-0700-32PSB50W-1200-42ESP050W-1200-42ESS030W-0700-42PSB50W-1200-42-SESP050W-1400-32ESS030W-0700-42PSB50W-1200-42-SESP060W-1400-42ESS030W-0700-42PSB50W-1200-42-SESP060W-1400-42ESS030W-0700-32SLM090W-2.1-42-TCESP1040W-0800-42-Z1ESS030W-1100-27SLM100W-1.7-56-TAESS010W-0180-42ESS030W-1100-27SLM100W-1.7-56-TAESS010W-0180-42ESS030W-1750-14SLM120W-2.0-56-TAESS010W-0250-42ESS030W-1750-14SLM140W-1.05-130-ZAESS010W-0250-42ESS040W-0800-42SLM160W-2.8-56-ZAESS010W-0250-42ESS040W-0800-42SLM160W-2.8-56-ZAESS010W-0250-42ESS040W-1400-27	ESM020W-0440-25	ESS015W-1000-12	PSB30E-0700-42
ESM030W-0550-42ESS020W-0350-56PSB30W-0700-34ESM030W-0700-42ESS020W-0400-42PSB30W-0700-42ESM030W-0700-42-Z1ESS020W-0500-32PSB30W-0700-42-SESM030W-0900-26ESS020W-0500-34PSB40E-1400-27-TESM040W-0800-42ESS020W-0700-24PSB40E-1400-27-TESM040W-0900-42ESS020W-0700-24PSB40E-1400-27-TESM040W-0900-42ESS020W-1400-14PSB40W-1400-27ESM050W-1050-42ESS020W-1400-14PSB50E-0850-56-TESM050W-1200-42ESS030W-0500-42PSB50E-1200-42ESM050W-1400-34ESS030W-0500-42-Z1PSB50E-1200-42ESM060W-1400-42ESS030W-0550-42PSB50E-1200-42-TESP040W-0700-56ESS030W-0550-42PSB50W-1020-42-TESP040W-0900-42ESS030W-0700-32PSB50W-0550-85ESP050W-1150-42ESS030W-0700-42PSB50W-1200-42ESP050W-1200-42ESS030W-0700-42PSB50W-1200-42-SESP050W-1400-32ESS030W-0700-42PSB50W-1200-42-SESP060W-1400-42ESS030W-0700-42-Z1PSB50W-1400-34ESP1050W-1050-42-Z1ESS030W-0900-32SLM090W-2.1-42-TCESP1050W-1050-42-Z1ESS030W-1100-27SLM100W-1.7-56-TAESS010W-0200-42ESS030W-1750-14SLM120W-2.0-56-TAESS010W-0200-42ESS030W-1750-14SLM140W-1.05-130-ZAESS010W-0250-42ESS040W-0800-42SLM160W-1.0-160-ZAESS010W-0250-42ESS040W-0400-27SLM160W-3.9-40-ZAESS010W-0350-24ESS040W-1400-27SLM160W-3.9-40-ZAESS010W-0500-12ESS1040W-1400-24TL	ESM020W-0440-34	ESS015W-1050-14	PSB30E-0700-42-T
ESM030W-0700-42ESS020W-0400-42PSB30W-0700-42ESM030W-0700-42-Z1ESS020W-0450-42PSB30W-0700-42-SESM030W-0900-26ESS020W-0500-32PSB30W-1050-27ESM040W-0800-42ESS020W-0500-34PSB40E-1400-27-TESM040W-0900-42ESS020W-0700-24PSB40E-1400-27-TESM040W-0940-43ESS020W-1400-14PSB40W-1400-27ESM050W-1050-42ESS020W-1400-14-Z1PSB50E-0850-56-TESM050W-1200-42ESS030W-0500-42PSB50E-1200-42ESM050W-1400-34ESS030W-0500-42-Z1PSB50E-1200-42ESM060W-1400-42ESS030W-050-42-Z1PSB50E-1200-42ESP040W-0700-56ESS030W-050-42-Y1PSB50E-1400-34-TESP040W-0900-42ESS030W-0700-32PSB50W-0550-85ESP050W-1050-42ESS030W-0700-42PSB50W-1200-42ESP050W-1050-42ESS030W-0700-42PSB50W-1200-42-SESP060W-1400-32ESS030W-0700-42PSB50W-1200-42-SESP060W-1400-42ESS030W-1050-21SLM090W-2.1-42-TCESP1050W-1050-42ESS030W-1100-27SLM100W-1.7-56-TAESS010W-0180-42ESS030W-1750-14SLM120W-2.0-56-TAESS010W-0200-42ESS030W-1750-14SLM100W-1.0-5130-ZAESS010W-0250-42-Z1ESS040W-0800-42SLM160W-1.0-160-ZAESS010W-0250-42-Z1ESS040W-0800-42SLM160W-2.8-56-ZAESS010W-0350-24ESS040W-1400-27SLM160W-3.9-40-ZAESS010W-0500-12ESS040W-1400-24TLM090W-2.1-42	ESM030W-0500-42	ESS015W-1050-14-Z1	PSB30E-1050-27-T
ESM030W-0700-42-Z1ESS020W-0450-42PSB30W-0700-42-SESM030W-0900-26ESS020W-0500-32PSB30W-1050-27ESM040W-0800-42ESS020W-0500-34PSB40E-1400-27-TESM040W-0900-42ESS020W-1400-14PSB40E-1400-27ESM050W-1050-42ESS020W-1400-14PSB50E-0850-56-TESM050W-1200-42ESS030W-0500-42PSB50E-1200-42ESM050W-1400-34ESS030W-0500-42-Z1PSB50E-1200-42ESM060W-1400-42ESS030W-0500-42-Z1PSB50E-1200-42ESM060W-1400-42ESS030W-0550-42PSB50E-1200-42-TESP040W-0700-56ESS030W-0550-42-Y1PSB50E-1400-34-TESP040W-0900-42ESS030W-0700-32PSB50W-0850-56ESP050W-11050-42ESS030W-0700-42PSB50W-1200-42-SESP050W-1200-42ESS030W-0700-42PSB50W-1200-42-SESP050W-1400-32ESS030W-0900-27PSB50W-1200-42-SESP060W-1400-42ESS030W-1050-21SLM090W-2.1-42-TCESP1050W-1050-42.21ESS030W-1050-21SLM090W-1.05-84-ZAESP1060W-1400-42ESS030W-1750-14SLM100W-1.7-56-TAESS010W-0200-42ESS030W-1750-14SLM100W-1.05-130-ZAESS010W-0200-42ESS030W-1750-14-Z1SLM160W-1.0-160-ZAESS010W-0250-42-Z1ESS040W-0800-42SLM160W-2.8-56-ZAESS010W-0250-42-Z1ESS040W-0800-42SLM160W-2.8-56-ZAESS010W-0350-24ESS040W-1400-27SLM160W-3.9-40-ZAESS010W-0500-12ESS1040W-1400-24TLM090W-2.1-42	ESM030W-0550-42	ESS020W-0350-56	PSB30W-0700-34
ESM030W-0900-26ESS020W-0500-32PSB30W-1050-27ESM040W-0800-42ESS020W-0500-34PSB40E-1400-27-TESM040W-0900-42ESS020W-0700-24PSB40E-1400-27-TESM040W-0940-43ESS020W-1400-14PSB40W-1400-27ESM050W-1050-42ESS020W-1400-14-Z1PSB50E-0850-56-TESM050W-1200-42ESS030W-0500-42PSB50E-1200-42ESM050W-1400-34ESS030W-0500-42-Z1PSB50E-1200-42ESM060W-1400-42ESS030W-0550-42PSB50E-1200-42ESP040W-0700-56ESS030W-0550-42-Y1PSB50E-1200-42-TESP040W-0900-42ESS030W-0620-42PSB50W-0550-85ESP050W-1050-42ESS030W-0700-32PSB50W-0850-56ESP050W-1200-42ESS030W-0700-42PSB50W-1200-42ESP050W-1400-32ESS030W-0700-42-Z1PSB50W-1200-42-SESP060W-1400-42ESS030W-0900-27PSB50W-1200-42-SESP060W-1400-42-Z1ESS030W-0900-32SLM090W-2.1-42-TCESP1050W-1050-42-Z1ESS030W-1100-27SLM100W-1.05-84-ZAESP1060W-1400-42ESS030W-1750-14SLM120W-2.0-56-TAESS010W-0250-42ESS030W-1750-14-Z1SLM100W-1.0-5130-ZAESS010W-0250-42ESS040W-0800-42SLM160W-1.0-160-ZAESS010W-0250-42-Z1ESS040W-0900-42SLM160W-2.8-56-ZAESS010W-0350-24ESS040W-1400-27SLM160W-3.9-40-ZAESS010W-0500-12ESS1040W-1400-24TLM090W-2.1-42	ESM030W-0700-42	ESS020W-0400-42	PSB30W-0700-42
ESM040W-0800-42ESS020W-0500-34PSB40E-1400-27-TESM040W-0900-42ESS020W-0700-24PSB40E-1400-27-TESM040W-0940-43ESS020W-1400-14PSB40W-1400-27ESM050W-1050-42ESS020W-1400-14-Z1PSB50E-0850-56-TESM050W-1200-42ESS030W-0500-42PSB50E-1200-42ESM050W-1400-34ESS030W-0500-42PSB50E-1200-42ESM060W-1400-42ESS030W-0550-42PSB50E-1200-42-TESP040W-0700-56ESS030W-0550-42PSB50E-1400-34-TESP040W-0900-42ESS030W-0620-42PSB50W-0550-85ESP050W-1050-42ESS030W-0700-32PSB50W-0550-85ESP050W-1050-42ESS030W-0700-42PSB50W-1200-42ESP050W-1200-42ESS030W-0700-42PSB50W-1200-42ESP050W-1400-32ESS030W-0700-42PSB50W-1200-42ESP050W-1400-32ESS030W-0700-42PSB50W-1200-42-SESP060W-1400-42ESS030W-0700-42PSB50W-1400-34ESP1060W-1400-42ESS030W-1050-21SLM090W-2.1-42-TCESP1060W-1400-42-Z1ESS030W-1750-14SLM120W-2.0-56-TAESS010W-0200-42ESS030W-1750-14SLM100W-1.0-5130-ZAESS010W-0250-42ESS030W-1750-14-Z1SLM160W-1.0-160-ZAESS010W-0250-42-Z1ESS040W-0800-42SLM160W-2.8-56-ZAESS010W-0250-42-Z1ESS040W-0800-42SLM160W-3.9-40-ZAESS010W-0350-24ESS040W-1400-27SLM160W-3.9-40-ZAESS010W-0500-12ESS1040W-1400-24TLM090W-2.1-42	ESM030W-0700-42-Z1	ESS020W-0450-42	PSB30W-0700-42-S
ESM040W-0900-42ESS020W-0700-24PSB40E-1400-27-TESM040W-0940-43ESS020W-1400-14PSB40W-1400-27ESM050W-1050-42ESS020W-1400-14-Z1PSB50E-0850-56-TESM050W-1200-42ESS030W-0500-42PSB50E-1200-42ESM050W-1400-34ESS030W-0500-42-Z1PSB50E-1200-42ESM060W-1400-42ESS030W-0550-42PSB50E-1200-42-TESP040W-0700-56ESS030W-0550-42-Y1PSB50E-1400-34-TESP040W-0900-42ESS030W-0620-42PSB50W-0550-85ESP050W-1050-42ESS030W-0700-32PSB50W-0850-56ESP050W-1050-42ESS030W-0700-42PSB50W-1200-42ESP050W-1400-32ESS030W-0700-42-Z1PSB50W-1200-42ESP050W-1400-42ESS030W-0900-27PSB50W-1400-34ESP1060W-1400-42-Z1ESS030W-1050-21SLM090W-2.1-42-TCESP1060W-1400-42-Z1ESS030W-1100-27SLM100W-1.05-84-ZAESP1060W-1400-42-Z1ESS030W-1750-14SLM100W-1.7-56-TAESS010W-020-42ESS030W-1750-14SLM100W-1.0-5130-ZAESS010W-020-42ESS040W-0800-42SLM160W-1.0-160-ZAESS010W-0250-42-Z1ESS040W-0800-42SLM160W-1.0-160-ZAESS010W-0250-42-Z1ESS040W-0800-42SLM160W-2.8-56-ZAESS010W-0350-24ESS040W-1400-27SLM160W-3.9-40-ZAESS010W-0500-12ESS1040W-1400-24TLM090W-2.1-42	ESM030W-0900-26	ESS020W-0500-32	PSB30W-1050-27
ESM040W-0940-43ESS020W-1400-14PSB40W-1400-27ESM050W-1050-42ESS020W-1400-14-Z1PSB50E-0850-56-TESM050W-1200-42ESS030W-0500-42PSB50E-1200-42ESM050W-1400-34ESS030W-0500-42-Z1PSB50E-1200-42ESM060W-1400-42ESS030W-0550-42PSB50E-1200-42-TESP040W-0700-56ESS030W-0550-42-Y1PSB50E-1400-34-TESP040W-0900-42ESS030W-0620-42PSB50W-0550-85ESP050W-1050-42ESS030W-0700-32PSB50W-0850-56ESP050W-1200-42ESS030W-0700-42PSB50W-1200-42ESP050W-1400-32ESS030W-0700-42-Z1PSB50W-1200-42-SESP050W-1400-32ESS030W-0700-42-Z1PSB50W-1400-34ESP050W-1400-42ESS030W-0900-32SLM090W-2.1-42-TCESP1060W-1400-42-Z1ESS030W-1050-21SLM090W-1.05-84-ZAESP1060W-1400-42-Z1ESS030W-1750-14SLM120W-2.0-56-TAESS010W-0200-42ESS030W-1750-14-Z1SLM140W-1.05-130-ZAESS010W-0250-42ESS040W-0800-42SLM160W-2.8-56-ZAESS010W-0250-42-Z1ESS040W-0800-42SLM160W-3.9-40-ZAESS010W-0350-24ESS040W-1400-27SLM160W-3.9-40-ZAESS010W-0350-24ESS040W-1400-27SLM160W-3.9-40-ZAESS010W-0500-12ESS1040W-1400-24TLM090W-2.1-42	ESM040W-0800-42	ESS020W-0500-34	PSB40E-1400-27-T
ESM050W-1050-42ESS020W-1400-14-Z1PSB50E-0850-56-TESM050W-1200-42ESS030W-0500-42PSB50E-1200-42ESM050W-1400-34ESS030W-0500-42-Z1PSB50E-1200-42ESM060W-1400-42ESS030W-0550-42PSB50E-1200-42-TESP040W-0700-56ESS030W-0550-42-Y1PSB50E-1400-34-TESP040W-0900-42ESS030W-0620-42PSB50W-0550-85ESP050W-1050-42ESS030W-0700-32PSB50W-0850-56ESP050W-1050-42ESS030W-0700-42PSB50W-1200-42ESP050W-1400-32ESS030W-0700-42-Z1PSB50W-1200-42-SESP060W-1400-42ESS030W-0900-27PSB50W-1400-34ESP1040W-0800-42-Z1ESS030W-0900-32SLM090W-2.1-42-TCESP1050W-1050-42-Z1ESS030W-1050-21SLM090W-1.05-84-ZAESP1060W-1400-42-Z1ESS030W-1750-14SLM120W-2.0-56-TAESS010W-0200-42ESS030W-1750-14-Z1SLM140W-1.05-130-ZAESS010W-0250-42ESS040W-0800-42SLM160W-2.8-56-ZAESS010W-0350-24ESS040W-1400-27SLM160W-3.9-40-ZAESS010W-0350-24ESS040W-1400-27SLM160W-3.9-40-ZAESS010W-0350-24ESS040W-1400-27SLM160W-3.9-40-ZAESS010W-0500-12ESS1040W-1400-24TLM090W-2.1-42	ESM040W-0900-42	ESS020W-0700-24	PSB40E-1400-27-T
ESM050W-1200-42ESS030W-0500-42PSB50E-1200-42ESM050W-1400-34ESS030W-0500-42-Z1PSB50E-1200-42ESM060W-1400-42ESS030W-0550-42PSB50E-1200-42-TESP040W-0700-56ESS030W-0550-42-Y1PSB50E-1400-34-TESP040W-0900-42ESS030W-0620-42PSB50W-0550-85ESP050W-1050-42ESS030W-0700-32PSB50W-0850-56ESP050W-1200-42ESS030W-0700-42PSB50W-1200-42ESP050W-1400-32ESS030W-0700-42-Z1PSB50W-1200-42-SESP060W-1400-42ESS030W-0900-27PSB50W-1400-34ESP1040W-0800-42-Z1ESS030W-0900-32SLM090W-2.1-42-TCESP1050W-1050-42-Z1ESS030W-1050-21SLM090W-1.05-84-ZAESP1060W-1400-42-Z1ESS030W-1750-14SLM100W-1.7-56-TAESS010W-0200-42ESS030W-1750-14-Z1SLM140W-1.05-130-ZAESS010W-0250-42ESS040W-0800-42SLM160W-1.0-160-ZAESS010W-0250-42-Z1ESS040W-0800-42SLM160W-3.9-40-ZAESS010W-0350-24ESS040W-1400-27SLM160W-3.9-40-ZAESS010W-0350-24ESS040W-1400-27SLM160W-3.9-40-ZAESS010W-0500-12ESS1040W-1400-24TLM090W-2.1-42	ESM040W-0940-43	ESS020W-1400-14	PSB40W-1400-27
ESM050W-1400-34ESS030W-0500-42-Z1PSB50E-1200-42ESM060W-1400-42ESS030W-0550-42PSB50E-1200-42-TESP040W-0700-56ESS030W-0550-42-Y1PSB50E-1400-34-TESP040W-0900-42ESS030W-0620-42PSB50W-0550-85ESP050W-1050-42ESS030W-0700-32PSB50W-0850-56ESP050W-1200-42ESS030W-0700-42PSB50W-1200-42ESP050W-1400-32ESS030W-0700-42-Z1PSB50W-1200-42ESP050W-1400-32ESS030W-0900-27PSB50W-1400-34ESP060W-1400-42ESS030W-0900-32SLM090W-2.1-42-TCESP1050W-1050-42-Z1ESS030W-1050-21SLM090W-1.05-84-ZAESP1060W-1400-42-Z1ESS030W-1750-14SLM100W-1.7-56-TAESS010W-0200-42ESS030W-1750-14SLM120W-2.0-56-TAESS010W-0200-42ESS030W-1750-14-Z1SLM140W-1.05-130-ZAESS010W-0250-42ESS040W-0800-42SLM160W-2.8-56-ZAESS010W-0250-42-Z1ESS040W-0900-42SLM160W-3.9-40-ZAESS010W-0350-24ESS040W-1400-27SLM160W-3.9-40-ZAESS010W-0500-12ESS1040W-1400-24TLM090W-2.1-42	ESM050W-1050-42	ESS020W-1400-14-Z1	PSB50E-0850-56-T
ESM060W-1400-42ESS030W-0550-42PSB50E-1200-42-TESP040W-0700-56ESS030W-0550-42-Y1PSB50E-1400-34-TESP040W-0900-42ESS030W-0620-42PSB50W-0550-85ESP050W-1050-42ESS030W-0700-32PSB50W-0850-56ESP050W-1200-42ESS030W-0700-42PSB50W-1200-42ESP050W-1400-32ESS030W-0700-42-Z1PSB50W-1200-42-SESP060W-1400-42ESS030W-0900-27PSB50W-1400-34ESP1060W-1400-42ESS030W-0900-32SLM090W-2.1-42-TCESP1050W-1050-42-Z1ESS030W-1050-21SLM090W-1.05-84-ZAESP1060W-1400-42-Z1ESS030W-1750-14SLM100W-1.7-56-TAESS010W-0200-42ESS030W-1750-14SLM120W-2.0-56-TAESS010W-0200-42ESS040W-0800-42SLM160W-1.05-130-ZAESS010W-0250-42ESS040W-0800-42SLM160W-1.0-160-ZAESS010W-0350-24ESS040W-1400-27SLM160W-3.9-40-ZAESS010W-0350-24ESS040W-1400-27SLM160W-3.9-40-ZAESS010W-0500-12ESS1040W-1400-24TLM090W-2.1-42	ESM050W-1200-42	ESS030W-0500-42	PSB50E-1200-42
ESP040W-0700-56ESS030W-0550-42-Y1PSB50E-1400-34-TESP040W-0900-42ESS030W-0620-42PSB50W-0550-85ESP050W-1050-42ESS030W-0700-32PSB50W-0850-56ESP050W-1200-42ESS030W-0700-42PSB50W-1200-42ESP050W-1400-32ESS030W-0700-42-Z1PSB50W-1200-42-SESP060W-1400-42ESS030W-0900-27PSB50W-1400-34ESPT040W-0800-42-Z1ESS030W-0900-32SLM090W-2.1-42-TCESPT050W-1050-42-Z1ESS030W-1050-21SLM090W-1.05-84-ZAESPT060W-1400-42-Z1ESS030W-1750-14SLM100W-1.7-56-TAESS010W-0180-42ESS030W-1750-14SLM120W-2.0-56-TAESS010W-0200-42ESS030W-1750-14-Z1SLM140W-1.05-130-ZAESS010W-0250-42ESS040W-0800-42SLM160W-1.0-160-ZAESS010W-0250-42-Z1ESS040W-0900-42SLM160W-3.9-40-ZAESS010W-0350-24ESS040W-1400-27SLM160W-3.9-40-ZAESS010W-0500-12ESST040W-1400-24TLM090W-2.1-42	ESM050W-1400-34	ESS030W-0500-42-Z1	PSB50E-1200-42
ESP040W-0900-42ESS030W-0620-42PSB50W-0550-85ESP050W-1050-42ESS030W-0700-32PSB50W-0850-56ESP050W-1200-42ESS030W-0700-42PSB50W-1200-42ESP050W-1400-32ESS030W-0700-42-Z1PSB50W-1200-42-SESP060W-1400-42ESS030W-0900-27PSB50W-1400-34ESPT040W-0800-42-Z1ESS030W-0900-32SLM090W-2.1-42-TCESPT050W-1050-42-Z1ESS030W-1050-21SLM090W-1.05-84-ZAESPT060W-1400-42-Z1ESS030W-1100-27SLM100W-1.7-56-TAESS010W-0180-42ESS030W-1750-14SLM120W-2.0-56-TAESS010W-0200-42ESS030W-1750-14-Z1SLM140W-1.05-130-ZAESS010W-0250-42ESS040W-0800-42SLM160W-1.0-160-ZAESS010W-0250-42-Z1ESS040W-0900-42SLM160W-2.8-56-ZAESS010W-0350-24ESS040W-1400-27SLM160W-3.9-40-ZAESS010W-0500-12ESST040W-1400-24TLM090W-2.1-42	ESM060W-1400-42	ESS030W-0550-42	PSB50E-1200-42-T
ESP050W-1050-42ESS030W-0700-32PSB50W-0850-56ESP050W-1200-42ESS030W-0700-42PSB50W-1200-42ESP050W-1400-32ESS030W-0700-42-Z1PSB50W-1200-42-SESP060W-1400-42ESS030W-0900-27PSB50W-1400-34ESPT040W-0800-42-Z1ESS030W-0900-32SLM090W-2.1-42-TCESPT050W-1050-42-Z1ESS030W-1050-21SLM090W+1.05-84-ZAESPT060W-1400-42-Z1ESS030W-1100-27SLM100W-1.7-56-TAESS010W-0180-42ESS030W-1750-14SLM120W-2.0-56-TAESS010W-0200-42ESS030W-1750-14-Z1SLM140W-1.05-130-ZAESS010W-0250-42ESS040W-0800-42SLM160W-1.0-160-ZAESS010W-0250-42-Z1ESS040W-0900-42SLM160W-2.8-56-ZAESS010W-0350-24ESS040W-1400-27SLM160W-3.9-40-ZAESS010W-0500-12ESST040W-1400-24TLM090W-2.1-42	ESP040W-0700-56	ESS030W-0550-42-Y1	PSB50E-1400-34-T
ESP050W-1200-42ESS030W-0700-42PSB50W-1200-42ESP050W-1400-32ESS030W-0700-42-Z1PSB50W-1200-42-SESP060W-1400-42ESS030W-0900-27PSB50W-1400-34ESPT040W-0800-42-Z1ESS030W-0900-32SLM090W-2.1-42-TCESPT050W-1050-42-Z1ESS030W-1050-21SLM090W-1.05-84-ZAESPT060W-1400-42-Z1ESS030W-1100-27SLM100W-1.7-56-TAESS010W-0180-42ESS030W-1750-14SLM120W-2.0-56-TAESS010W-0200-42ESS030W-1750-14-Z1SLM140W-1.05-130-ZAESS010W-0250-42ESS040W-0800-42SLM160W-1.0-160-ZAESS010W-0250-42-Z1ESS040W-0900-42SLM160W-2.8-56-ZAESS010W-0350-24ESS040W-1400-27SLM160W-3.9-40-ZAESS010W-0500-12ESST040W-1400-24TLM090W-2.1-42	ESP040W-0900-42	ESS030W-0620-42	PSB50W-0550-85
ESP050W-1400-32ESS030W-0700-42-Z1PSB50W-1200-42-SESP060W-1400-42ESS030W-0900-27PSB50W-1400-34ESPT040W-0800-42-Z1ESS030W-0900-32SLM090W-2.1-42-TCESPT050W-1050-42-Z1ESS030W-1050-21SLM090W-1.05-84-ZAESPT060W-1400-42-Z1ESS030W-1100-27SLM100W-1.7-56-TAESS010W-0180-42ESS030W-1750-14SLM120W-2.0-56-TAESS010W-0200-42ESS030W-1750-14-Z1SLM140W-1.05-130-ZAESS010W-0250-42ESS040W-0800-42SLM160W-1.0-160-ZAESS010W-0250-42-Z1ESS040W-0900-42SLM160W-2.8-56-ZAESS010W-0350-24ESS040W-1400-27SLM160W-3.9-40-ZAESS010W-0500-12ESST040W-1400-24TLM090W-2.1-42	ESP050W-1050-42	ESS030W-0700-32	PSB50W-0850-56
ESP060W-1400-42ESS030W-0900-27PSB50W-1400-34ESPT040W-0800-42-Z1ESS030W-0900-32SLM090W-2.1-42-TCESPT050W-1050-42-Z1ESS030W-1050-21SLM090W-1.05-84-ZAESPT060W-1400-42-Z1ESS030W-1100-27SLM100W-1.7-56-TAESS010W-0180-42ESS030W-1750-14SLM120W-2.0-56-TAESS010W-0200-42ESS030W-1750-14-Z1SLM140W-1.05-130-ZAESS010W-0250-42ESS040W-0800-42SLM160W-1.0-160-ZAESS010W-0250-42-Z1ESS040W-0900-42SLM160W-2.8-56-ZAESS010W-0350-24ESS040W-1400-27SLM160W-3.9-40-ZAESS010W-0500-12ESST040W-1400-24TLM090W-2.1-42	ESP050W-1200-42	ESS030W-0700-42	PSB50W-1200-42
ESPT040W-0800-42-Z1ESS030W-0900-32SLM090W-2.1-42-TCESPT050W-1050-42-Z1ESS030W-1050-21SLM090W-1.05-84-ZAESPT060W-1400-42-Z1ESS030W-1100-27SLM100W-1.7-56-TAESS010W-0180-42ESS030W-1750-14SLM120W-2.0-56-TAESS010W-0200-42ESS030W-1750-14-Z1SLM140W-1.05-130-ZAESS010W-0250-42ESS040W-0800-42SLM160W-1.0-160-ZAESS010W-0250-42-Z1ESS040W-0900-42SLM160W-2.8-56-ZAESS010W-0350-24ESS040W-1400-27SLM160W-3.9-40-ZAESS010W-0500-12ESST040W-1400-24TLM090W-2.1-42	ESP050W-1400-32	ESS030W-0700-42-Z1	PSB50W-1200-42-S
ESPT050W-1050-42-Z1ESS030W-1050-21SLM090W-1.05-84-ZAESPT060W-1400-42-Z1ESS030W-1100-27SLM100W-1.7-56-TAESS010W-0180-42ESS030W-1750-14SLM120W-2.0-56-TAESS010W-0200-42ESS030W-1750-14-Z1SLM140W-1.05-130-ZAESS010W-0250-42ESS040W-0800-42SLM160W-1.0-160-ZAESS010W-0250-42-Z1ESS040W-0900-42SLM160W-2.8-56-ZAESS010W-0350-24ESS040W-1400-27SLM160W-3.9-40-ZAESS010W-0500-12ESST040W-1400-24TLM090W-2.1-42	ESP060W-1400-42	ESS030W-0900-27	PSB50W-1400-34
ESPT060W-1400-42-Z1ESS030W-1100-27SLM100W-1.7-56-TAESS010W-0180-42ESS030W-1750-14SLM120W-2.0-56-TAESS010W-0200-42ESS030W-1750-14-Z1SLM140W-1.05-130-ZAESS010W-0250-42ESS040W-0800-42SLM160W-1.0-160-ZAESS010W-0250-42-Z1ESS040W-0900-42SLM160W-2.8-56-ZAESS010W-0350-24ESS040W-1400-27SLM160W-3.9-40-ZAESS010W-0500-12ESST040W-1400-24TLM090W-2.1-42	ESPT040W-0800-42-Z1	ESS030W-0900-32	SLM090W-2.1-42-TC
ESS010W-0180-42ESS030W-1750-14SLM120W-2.0-56-TAESS010W-0200-42ESS030W-1750-14-Z1SLM140W-1.05-130-ZAESS010W-0250-42ESS040W-0800-42SLM160W-1.0-160-ZAESS010W-0250-42-Z1ESS040W-0900-42SLM160W-2.8-56-ZAESS010W-0350-24ESS040W-1400-27SLM160W-3.9-40-ZAESS010W-0500-12ESST040W-1400-24TLM090W-2.1-42	ESPT050W-1050-42-Z1	ESS030W-1050-21	SLM090W-1.05-84-ZA
ESS010W-0200-42ESS030W-1750-14-Z1SLM140W-1.05-130-ZAESS010W-0250-42ESS040W-0800-42SLM160W-1.0-160-ZAESS010W-0250-42-Z1ESS040W-0900-42SLM160W-2.8-56-ZAESS010W-0350-24ESS040W-1400-27SLM160W-3.9-40-ZAESS010W-0500-12ESST040W-1400-24TLM090W-2.1-42	ESPT060W-1400-42-Z1	ESS030W-1100-27	SLM100W-1.7-56-TA
ESS010W-0250-42ESS040W-0800-42SLM160W-1.0-160-ZAESS010W-0250-42-Z1ESS040W-0900-42SLM160W-2.8-56-ZAESS010W-0350-24ESS040W-1400-27SLM160W-3.9-40-ZAESS010W-0500-12ESST040W-1400-24TLM090W-2.1-42	ESS010W-0180-42	ESS030W-1750-14	SLM120W-2.0-56-TA
ESS010W-0250-42-Z1ESS040W-0900-42SLM160W-2.8-56-ZAESS010W-0350-24ESS040W-1400-27SLM160W-3.9-40-ZAESS010W-0500-12ESST040W-1400-24TLM090W-2.1-42	ESS010W-0200-42	ESS030W-1750-14-Z1	SLM140W-1.05-130-ZA
ESS010W-0350-24ESS040W-1400-27SLM160W-3.9-40-ZAESS010W-0500-12ESST040W-1400-24TLM090W-2.1-42	ESS010W-0250-42	ESS040W-0800-42	SLM160W-1.0-160-ZA
ESS010W-0500-12 ESST040W-1400-24 TLM090W-2.1-42	ESS010W-0250-42-Z1	ESS040W-0900-42	SLM160W-2.8-56-ZA
	ESS010W-0350-24	ESS040W-1400-27	SLM160W-3.9-40-ZA
ESS010W-0500-18 EVM080W-1900-42 TI M160W-1 8-85	ESS010W-0500-12	ESST040W-1400-24	TLM090W-2.1-42
	ESS010W-0500-18	EVM080W-1900-42	TLM160W-1.8-85