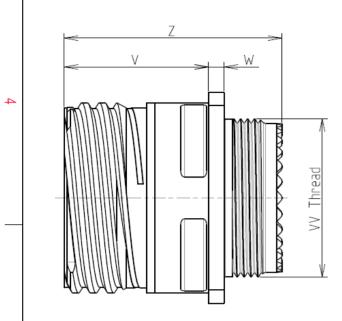
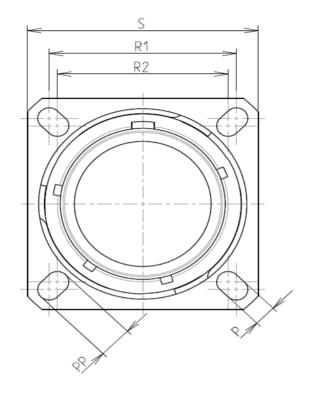
 	Q	гт – 1	l m		0
	-			_	







LAYOUT SHOWN AS

Keying Shown as example

CHARACTERISTICS

ယ

 \sim

-Mass

BASIC SERIES:

SHELL SIZE : 11

SHELL TYPE : Square Flange Receptacle

PLATING : Z = Black Zinc Nickel

Н

CONTACT TYPE : Standard Crimp Contact

-Standard : Based on MIL-DTL-38999 Series III

-Shell Material : Aluminium -Shell Plating : Black Zinc Nickel -Insulator : Thermoplastic -Contacts : Copper Alloy : Silicon Elastomer -Seals & Grommet -Contact Plating : Gold over copper Alloy 0.8µm minimum -Durability : 500 Mating cycles -Delivered with Souriau contacts and Accessories -Temperature Range : -65°C to +175°C -Salt Spray : 500 hours

: 11.76 g ± 10%

8D 0

G

11

Ζ

35

Ν

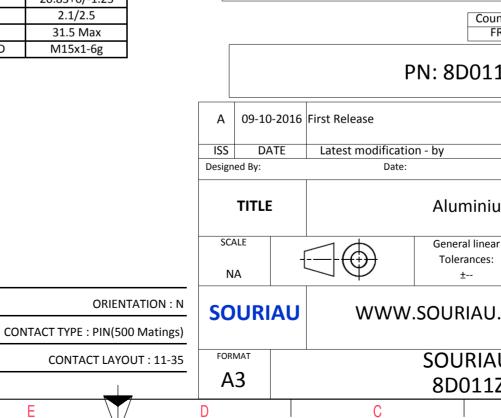
А

F

Connector dimension			
Dim	Nominal		
Р	3.25±0.2		
РР	4.93±0.2		
R1	20.62		
R2	18.26		
S	26.2±0.3		
V	20.83+0/-1.25		
W	2.1/2.5		
Z	31.5 Max		
VV THREAD	M15x1-6g		

Е

SOURIAU shall not be liable for due to a use of the Products the Specifications issued by either (professional recomment



	Ξ		A		
					4
AS EXA	AMPLE				3
s whic er of t	non-conformit ch does not co he Parties or b on, technical n	mply with by a third pa	rty		
FR	B5AN	Not Listed			2
	1			MOD N°	
um	customer drawing um Receptacle 8D series				
ar			/ PROJECT		
			859	perty of	1
	COM This document is the property of SOURIAU it must not be reproduced or communicated without permission				
				SHEET	
.23	5AN-C B		A	1/2	J

		۵	וד		D	0
		Contact Layout				Panel Cutout
4	-×($ \begin{array}{c} & & & & \\ & & & & \\ & & & & \\ & & & \\ & & & \\ & & & \\ & & & \\ & & & \\ & & & \\ & & & \\ & & & \\ & & & \\ & & & \\ & & & \\ & & & \\ & & & \\ & & & & \\ & & & \\ & & & \\ & & & \\ & & & \\ & & & \\ & & & & \\ & & $			A	SQUARE FLANGE RECEPTACLE (TYPE 0) REAR MOUNTING
	2 +.085 (2.16) 3 +.138 (3.51) 4 +.138 (3.51) 5 +.085 (2.16) 6 +.000 (0.00)	Contacts Location Y-axis V-axis Y-axis Y-axis (mm) Contact Y-axis Y-axis (mm) (mm) +.146 (3.71) 8 138 (3.51) 045 (1.14) +.118 (3.00) 9 138 (3.51) 045 (1.14) 045 (1.14) 10 008 (2.16) +.118 (3.00) 045 (1.14) 11 +.009 (0.00) +.056 (1.62) 118 (3.00) 12 +.049 (1.24) 035 (0.89) 118 (3.00) - - -			۲ ۲	
	Shell Arrangement Nu size no. co	pplicable to MIL-DTL-38999 only) mber of Size Service Contact Supersedes nutacts contacts rating location 13 22D M All MS27526-35				\ØA_
ယ						Dim ØA ØAA R1 ØT
						SOURIAU shall not be liable for any due to a use of the Products whi the Specifications issued by either of (professional recommendati
N						Country FR
						PN: 8D011Z
					A 09-10-2 ISS DATE	016 First Release
					Designed By:	Date: Aluminium
4					SCALE	General linear Tolerances:
					SOURIA	WWW.SOURIAU.Co
					FORMAT A3	SOURIAU 8D011Z3
	Н	G	F	E	D	C

