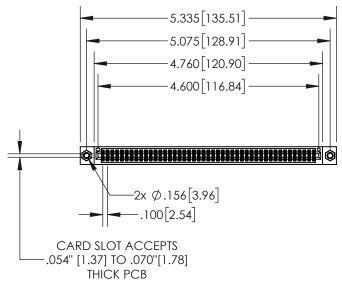
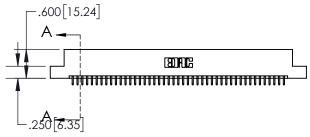
## **Contact Dimensions:** 521-P.C. Tail .025 Sq.(0.64 Sq.) - Tail LG=.150(3.81) .100 (2.54) Contact Spacing x .200 (5.08) Row Spacing





845/895 SERIES HIGH TEMP CARD EDGE CONNECTOR

YOUR CONNECTION TO QUALITY & SERVICE

PART NUMBER: 845-090-521-207

SHALL NOT BE REPRODUCED, OR COPIED DRAWING NUMBER

ACAD REFERENCE NO	. 845-ENG-MASTER
DRAWN: R.STA.MONICA	DATE:MAY.16/2017
CHECKED:	DATE:
SCALE: 1:2	SHEET 1 OF 2
DRAWING NUMBER	ISSUE

**-**.200 [5.08]

.330[8.38] **CARD SLOT** 

.370 9.40

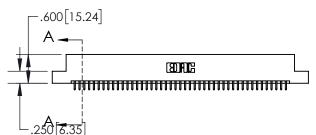
**SECTION A-A** 

.160 4.06

POINT OF CONTACT 1

845-ENG-MASTER

5.335[135.51]
5.075[128.91]
4.760[120.90]
4.600[116.84]
2x Ø.156[3.96] 100[2.54]
CARD SLOT ACCEPTS



INSULATOR MATERIAL: THERMOPLASTIC, UL 94V-0

CONTACT MATERIAL; COPPER TIN ALLOY
CONTACT PLATING: GOLD ON THE MATING AREA, TIN PLATING
ON THE CONTACT TAILS, NICKEL UNDERPLATE







- INSULATOR MATERIAL: THERMOPLASTIC POLYESTER, UL 94V-0 DAP MATERIAL AVAILABLE UPON REQUEST
- CONTACT MATERIAL; COPPER ALLOY

CONTACT PLATING: GOLD ON THE MATING AREA, TIN PLATING ON THE CONTACT TAILS, NICKEL UNDERPLATE

## 845/895 SERIES HIGH TEMP CARD EDGE CONNECTOR CONTACT CODE 555,556,558,559,560 DIMENSIONS

YOUR CONNECTION TO QUALITY & SERVICE

	ACAD REFERENCE NO	. 845-ENG-MASTER
	DRAWN: R.STA.MONICA	DATE:MAY.16/2017
	CHECKED:	DATE:
	SCALE: 1:1	SHEET 2 OF 2
D	DRAWING NUMBER	ISSUE

845-ENG-MASTER