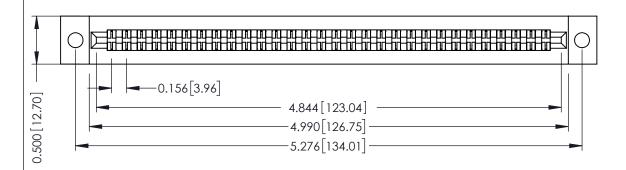
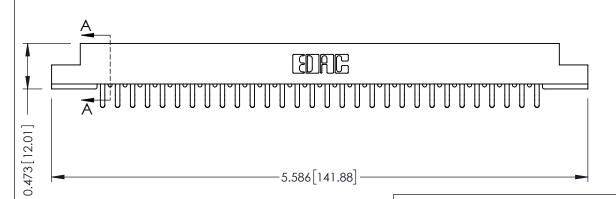
**Mounting Option** .128 (3.25) Dia. Mounting Holes **Contact Detail** 

Extender Board Bend (Code 420 Contacts)

.156 [3.96] Contact Spacing x .200 [5.08] Row Spacing

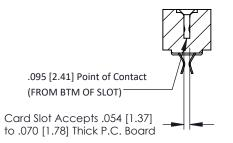






## **SECTION A-A**

307 ENG MASTER



307 / 357 Card Edge Connector Part Number: 357-060-456-202

YOUR CONNECTION TO QUALITY & SERVICE

DATE: AUG. 11/09 J.LEE NTS SHEET 1 OF 3 307 Assembly

**See Accompanying Pages for:** 

- **Contact Bend Details**
- **Mounting Options**



