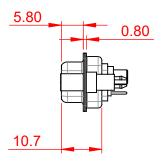
67.00 61.00 52.20

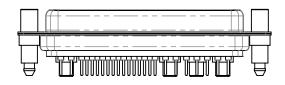
| TOLERANCE<br>UNLESS OTHERWISE<br>SPECIFIED |       |  |  |  |
|--|-------|--|--|--|
| .X   | ±0.25 |  |  |  |
| .XX  | ±0.13 |  |  |  |
| .XXX                                       | ±0.05 |  |  |  |

THIS IS A C.A.D. GENERATED DRAWING DO NOT MAKE MANUAL REVISIONS TO MASTER.



ISSUE NUMBER
ORIGINAL





#### **NOTES:**

MATERIAL:

HOUSING: THERMOPLASTIC POLYESTER, UL94V-0

SHELL: STEEL, Sn or Ni PLATED

CONTACT: COPPER ALLOY SEE ORDERING GUIDE FOR PLATING

OPERATING TEMPERATURE: -55°C ~ 125°C

SIGNAL CONTACT CURRENT RATING: 5A PER CONTACT

SIGNAL CONTACT RESISTANCE:  $10m\Omega$  MAX. INSULATOR RESISTANCE:  $5000M\Omega$  min.

**DIELECTRIC** 

WITHSTANDING VOLTAGE: 1000V AC rms

# F\$HS

15.40

10.75

*10*°

THIS SERIES FULLY CONFORMS TO THE EUROPEAN UNION DIRECTIVES 2011/65/EU FOR RoHS COMPLIANCY.





THESE DRAWINGS AND SPECIFICATIONS
ARE THE PROPERTY OF EDAC INC.,AND
SHALL NOT BE REPRODUCED,OR COPIED
OR USED AS THE BASIS FOR THE
MANUFACTURE OR SALE OF APPARATUS
WITHOUT WRITTEN PERMISSION.

| SW REFERENCE NO.: 628 C | 628 COMBO ASSEMBLY |  |  |  |
|-------------------------|--------------------|--|--|--|
| DRAWN: C.B              | DATE: JAN. 01/2019 |  |  |  |
| CHECKED:                | DATE:              |  |  |  |
| SCALE: (IN C.A.D. 1:1)  | SHEET 1 OF 4       |  |  |  |
| DD444410 411 14 DED     | 1004 4NE           |  |  |  |

| DRAWING NUMBER: | 628-36W4224-4NE | ISSUE |
|-----------------|-----------------|-------|
| PART NUMBER:    | 628-36W4224-4NE | 1     |

TOLERANCE UNLESS OTHERWISE SPECIFIED

.X ±0.25 .XX ±0.13

.XXX ±0.05

THIS IS A C.A.D. GENERATED DRAWING DO NOT MAKE MANUAL REVISIONS TO MASTER.



ISSUE NUMBER (1) **ORIGINAL** 

(<u>00</u>)





2W2

2WK2

5W1

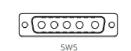


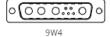






11W1

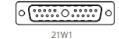


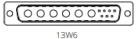




13W3







17W2



17W5









21W4









......

47W1

## **COMBINATION D-SUB**

EDAC INC TORONTO, ONTARIO CANADA YOUR CONNECTION TO QUALITY & SERVICE

THESE DRAWINGS AND SPECIFICATIONS ARE THE PROPERTY OF EDAC INC..AND SHALL NOT BE REPRODUCED,OR COPIED OR USED AS THE BASIS FOR THE MANUFACTURE OR SALE OF APPARATUS WITHOUT WRITTEN PERMISSION.

|   | DRAWN: C.B      |                 | DATE: | JAN.  | 01/20 | 19 |
|---|-----------------|-----------------|-------|-------|-------|----|
|   | CHECKED:        |                 | DATE: |       |       |    |
|   | SCALE: N.T.S    |                 | SHEET | 2     | OF    | 6  |
| ) | DRAWING NUMBER: | 628-36W4224-4NE |       | ISSUE |       |    |
|   |                 |                 |       |       |       |    |

628-36W4224-4NE

628 COMBO ASSEMBLY

SW REFERENCE NO .:

PART NUMBER:

TOLERANCE UNLESS OTHERWISE SPECIFIED .X ±0.25 .XX ±0.13

.XXX ±0.05

THIS IS A C.A.D. GENERATED DRAWING DO NOT MAKE MANUAL REVISIONS TO MASTER.



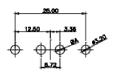
ISSUE NUMBER ORIGINAL

2W2 / 2WK2

3W3 / 3WK3

5W1 Male/Female

24W7 Male/Female







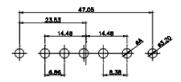


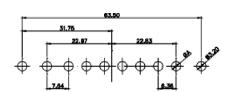
5W5 Male

8W8 Male

7W2 Male/Female

21W4 Male/Female







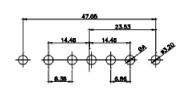


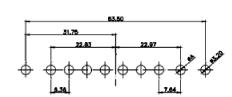
5W5 Female

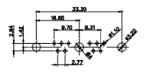
8W8 Female

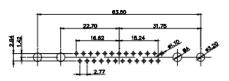
11W1 Male/Female

27W2 Male/Female









17W2 Male/Female

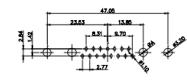
21W1 Male/Female

CURRENT RATING / ØA 10A / 2.2

20A / 3.3

30A / 3.7

40A / 4.2





## **COMBINATION D-SUB**

YOUR CONNECTION TO QUALITY & SERVICE

EDAC INC TORONTO, ONTARIO CANADA

THESE DRAWINGS AND SPECIFICATIONS ARE THE PROPERTY OF EDAC INC.,AND SHALL NOT BE REPRODUCED,OR COPIED OR USED AS THE BASIS FOR THE MANUFACTURE OR SALE OF APPARATUS WITHOUT WRITTEN PERMISSION.

| SW REFERENCE NO.: 628           | COMBO ASSEMBLY     |  |
|---------------------------------|--------------------|--|
| DRAWN: C.B                      | DATE: JAN. 01/2019 |  |
| CHECKED:                        | DATE:              |  |
| SCALE: N.T.S                    | SHEET 3 OF 4       |  |
| DRAWING NUMBER: 628-36W4224-4NE |                    |  |

628-36W4224-4NE

PART NUMBER:

THIS SERIES FULLY CONFORMS TO THE EUROPEAN UNION DIRECTIVES 2011/65/EU FOR RoHS COMPLIANCY.

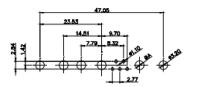


THIS IS A C.A.D. GENERATED DRAWING DO NOT MAKE MANUAL REVISIONS TO MASTER.



ISSUE NUMBER ORIGINAL

9W4 Male







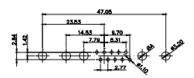
9W4 Female



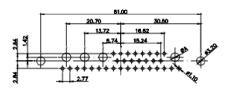
25W3 Female



13W3 Male



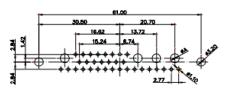
36W4 Male



13W3 Female



36W4 Female



13W6 Male



43W2 Male



13W6 Female



43W2 Female



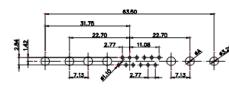
17W5 Male



47W1 Male



17W5 Female



47W1 Female



#### **COMBINATION D-SUB**



EDAC INC TORONTO, ONTARIO CANADA

THESE DRAWINGS AND SPECIFICATIONS ARE THE PROPERTY OF EDAC INC.,AND SHALL NOT BE REPRODUCED,OR COPIED OR USED AS THE BASIS FOR THE MANUFACTURE OR SALE OF APPARATUS WITHOUT WRITTEN PERMISSION.

| SW REFERENCE NO.: 628 COMBO ASSEMBLY |  |       |      |       |    |
|--------------------------------------|--|-------|------|-------|----|
| DRAWN: C.B                           |  | DATE: | JAN. | 01/20 | 19 |
| CHECKED:                             |  | DATE: |      |       |    |
| SCALE: N.T.S                         |  | SHEET | 4    | OF    | 4  |
| DRAWING NUMBER: 628-36W/4224-4NE     |  | ISSUE |      |       |    |

628-36W4224-4NE DRAWING NUMBER: PART NUMBER: 628-36W4224-4NE

THIS SERIES FULLY CONFORMS TO THE EUROPEAN UNION DIRECTIVES 2011/65/EU FOR RoHS COMPLIANCY.