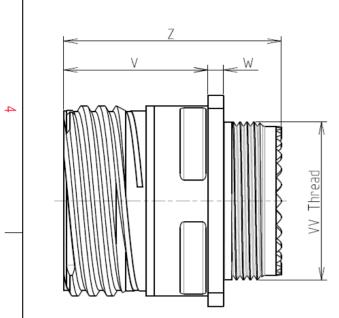
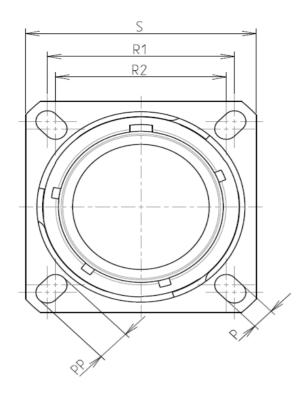
T	G	нт. П	m	C C







LAYOUT SHOWN AS

Keying Shown as example

CHARACTERISTICS

ယ

 \sim

-Mass

BASIC SERIES:

SHELL SIZE : 25

PLATING : S = Nickel

Н

SHELL TYPE : Square Flange Receptacle

CONTACT TYPE : Standard Crimp Contact

-Standard : Based on MIL-DTL-38999 Series III

-Shell Material : Stainless Steel : Nickel -Shell Plating -Insulator : Thermoplastic -Contacts : Copper Alloy : Silicon Elastomer -Seals & Grommet -Contact Plating : Gold over copper Alloy 0.8µm minimum -Durability : 500 Mating cycles -Delivered with Souriau contacts and Accessories : -65°C to +200°C -Temperature Range : 500 hours -Salt Spray

: 103 g ± 10%

8D 0

G

25

S

04

Ρ

F

D

Connector dimension			
Dim	Nominal		
Р	3.91±0.2		
PP	6.15±0.2		
R1	38.1		
R2	34.93		
S	46±0.3		
V	20.07+0/-1.25		
W	2.1/3.2		
Z	31.5 Max		
VV THREAD	M37x1-6g		


ORIENTATION : D

CONTACT TYPE : PIN(500 Matings)

Е

CONTACT LAYOUT : 25-04

SOURIAU shall not be liable for due to a use of the Products the Specifications issued by either (professional recommend



	Φ		A						
					4				
AS EXA	AMPLE				3				
s whic er of t ndatio untry FR	non-conformit th does not co he Parties or b on, technical no Jurisd	mply with by a third par	ty		2				
					-				
		CUSTOME	R DRAWING	MOD N°					
Steel Receptacle 8D series									
ar			[/] PROJECT 59		_				
I.COM This document is the property of SOURIAU it must not be reproduced or communicated without permission				1					
	DRG N° 4PD-C			SHEET	-				
	B		A		J				
	-	•							

		۵	н т	m	D		C	
		Contact Layout						Panel Cutout
4		$\begin{array}{c} \bullet\\ $				SI	QUARE FLANGE RECEPTACLE (TYP REAR MOUNTING	νΕ 0)
	B +.203 (5.16) C +.324 (8.23) D +.424 (10.77) E +.493 (12.52) F +.331 (13.49) G +.531 (13.49) H +.493 (12.52)	Contacts (Insert arrangement 25-4) n Contact position ID Location Y-axis (mm) Y-axis (mm) Y-axis (mm) Y-axis (mm) +351 (13.49) f +.412 (10.46) +.000 (0.00) +495 (10.80) h +.311 (7.90) 251 (6.38) +225 (10.80) h +.212 (5.38) 344 (8.74) >.206 (5.21) m +.086 (2.18) 397 (10.08) 098 (1.75) p 212 (5.38) 344 (8.74) 026 (6.21) q 317 (19.08) 132 (3.35) 026 (6.21) p 212 (5.38) 344 (8.74) 026 (6.17) p 212 (5.38) 344 (8.74) 026 (6.28) r 317 (19.58) 132 (3.35) 326 (8.28) r 317 (9.58) 132 (3.35) 425 (10.80) s 412 (10.46) +.000 (0.00)				Σ		
ى ى	M +.069 (1.75) N 069 (1.75) P 203 (5.16) R 324 (8.23) S 424 (10.77) T 493 (12.52) U 531 (13.49) V 531 (13.49) W 493 (12.52)	-531 (13.49) u -311 (7.90) +251 (6.38) -531 (13.49) v -212 (5.38) +344 (8.74) -495 (12.57) w -086 (2.18) +397 (10.08) -425 (10.80) x +069 (1.75) +263 (6.68) -326 (8.28) y +172 (4.37) +149 (3.78) -205 (5.21) z +258 (6.55) +000 (0.00) -069 (1.75) AA +172 (4.37) -149 (3.78) +069 (1.75) BB +069 (1.75) -263 (6.68) +205 (5.21) CC -069 (1.75) -263 (6.68) Contacts (inset arrangement 25-4)						Dim ØA ØAA R1 ØT
	Y -324(8.23) Z -203(5.16) a069(1.75) b +086(2.18) c +212(5.38) d +.311(7.90)	On Y-axis (mm) Contact position ID Location X-axis (mm) X-axis (mm) Y-axis (mm) +326 (828) DD -172 (4.37) -149 (3.78) +425 (10.80) EE -258 (6.55) +000 (0.00) +495 (12.57) FF -172 (4.37) +149 (3.78) +531 (13.49) GG -069 (1.75) +253 (6.68) +397 (10.08) HH +000 (0.00) +132 (3.35) +251 (6.38) KK +000 (0.00) -132 (3.35) +132 (3.35) LL -086 (2.18) +000 (0.00)						h - 1'-1-1 - 6
	size no. cont 25 -4 8	ber of acts Size contacts Service rating Contact location Supersedes 3 16 I Y, Z, AA, DD, EE, FF, LL, JJ MS20057-4 8 20 All others All others	_				the Specifications iss	the Products whi
N					ſ			Country FR
							PN	I: 8D025S
					A ISS Design	DATE	6 First Release Latest modification - Date:	by
						TITLE		tainless Ste
-					SC/			General linear Tolerances: ±
					SO	URIAU	WWW.S	OURIAU.CO
					FOR		Ś	SOURIAU 8D025S0
l	Н	G	F	E	D		С	

