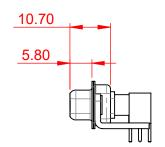


| TOLERANCE UNLESS OTHERWISE SPECIFIED | | | | | |
|--|-------|---|--|--|--|
| .X | ±0.25 | | | | |
| .XX | ±0.13 | | | | |
| XXX | +0.05 | ı | | | |

THIS IS A C.A.D. GENERATED DRAWING DO NOT MAKE MANUAL REVISIONS TO MASTER.



ISSUE NUMBER
ORIGINAL ①



NOTES:

MATERIAL:

HOUSING: THERMOPLASTIC POLYESTER, UL94V-0

SHELL: STEEL, TIN PLATED

CONTACT: COPPER ALLOY, GOLD FLASH PLATED

OPERATING TEMPERATURE: -55°C ~ 125°C

POWER/CO-AX CONTACT RATING: 75Ω (IMPEDANCE)

(IF PRESENT)

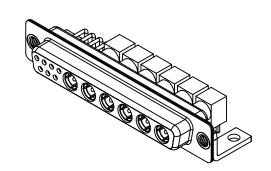
SIGNAL CONTACT CURRENT RATING: 5A PER CONTACT

SIGNAL CONTACT RESISTANCE: 10mΩ MAX.

INSULATOR RESISTANCE: $5000M\Omega$ min.

DIELECTRIC

WITHSTANDING VOLTAGE: 1000V AC rms



COMBINATION D-SUB



EDAC INC
TORONTO, ONTARIO
CANADA
THESE DRAWINGS
ARE THE PROPER
SHALL NOT BE REI
OR USED AS THE
MANUFACTURE OF

THESE DRAWINGS AND SPECIFICATIONS ARE THE PROPERTY OF EDAC INC.,AND SHALL NOT BE REPRODUCED,OR COPIED OR USED AS THE BASIS FOR THE MANUFACTURE OR SALE OF APPARATUS WITHOUT WRITTEN PERMISSION.

| SW REFERENCE NO.: 630 COMBO ASSEMBLY | | | | | | |
|--------------------------------------|--------------------|--|--|--|--|--|
| DRAWN: C.B | DATE: JAN. 01/2019 | | | | | |
| CHECKED: | DATE: | | | | | |
| SCALE: (IN C.A.D. 1:1) | SHEET 1 OF 2 | | | | | |
| DRAWING NUMBER: 630-13W6240-7TC | | | | | | |

630-13W6240-7TC

PART NUMBER:

THIS THE COMPLIANT 2011

10.67

THIS SERIES FULLY CONFORMS TO THE EUROPEAN UNION DIRECTIVES 2011/65/EU FOR RoHS COMPLIANCY.

TOLERANCE UNLESS OTHERWISE SPECIFIED

.X ±0.25 .XX ±0.13 .XXX ±0.05

THIS IS A C.A.D. GENERATED DRAWING DO NOT MAKE MANUAL REVISIONS TO MASTER.



ORIGINAL (1)

2W2





2WK2

5W1

0000 3W3







11W1

⊙ ⊙ ⊙ ⊙ ⊙ ⊙ ⊙ ⊙





13W3

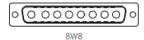








17W5





13W6




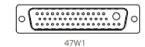


21W4









COMBINATION D-SUB



THESE DRAWINGS AND SPECIFICATIONS
ARE THE PROPERTY OF EDAC INC.,AND
SHALL NOT BE REPRODUCED,OR COPIED
OR USED AS THE BASIS FOR THE
MANUFACTURE OR SALE OF APPARATUS
WITHOUT WRITTEN PERMISSION.

| | DRAWN: C.B | | DATE: | JAN. | 01/20 | 19 |
|---|-----------------|----------|----------|------|-------|-------|
| | CHECKED: | | DATE: | | | |
| | SCALE: N.T.S | | SHEET | 2 | OF | 2 |
|) | DRAWING NUMBER: | 630-13W6 | 6240-7T0 | | | ISSUE |

630-13W6240-7TC

630 COMBO ASSEMBLY

SW REFERENCE NO .:

PART NUMBER: