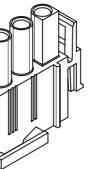
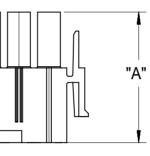
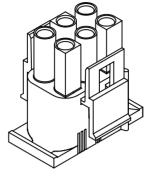
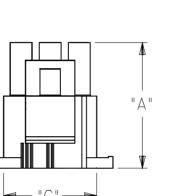
14 13	12	11 10	9 8	7	6 5	4	3 2	1
н								ŀ
C								ſ
6								e
F								F
								_
E	-► 13.97	20.32						E
							2	
D					· ─ "B" ─	■ "B" ■		C
С								C
				NSE				
В				PRE-RELEASE PRE-RELEASE REFERENCE USE ONLY				E
				Ũ	DIMENSION UNITS SCALE CURRENT REV MM 1:1 NUMBER AS PE	ROPRIETARY TO MOLEX ELECTRONIC TECHNO DESC: REMOVED OBSOLETED PART R PCN#509450.	DLOGIES, LLC AND SHOULD NOT BE USED WITHOUT WRITTEN F	PERMISSION
					GENERAL TOLERANCES (UNLESS SPECIFIED) MM INCH 4 PLACES ± ± 3 PLACES ± ± CHIVID: COA	EB 2022/01/25	HOUSING, PLUG 2.13 DIA. SERIES	
A					3 PLACES r r CHK'D: GGA 2 PLACES t 0.25 t APPR: GGA 1 PLACE t 0.36 t INITIAL REVI 0 PLACES t t DRWN: MRAN ANGULAR TOL t ° APPR: KPRA	2022/03/31 SION: /AKRISHNA 2013/01/30	PRODUCT CUSTOMER DRAWING DCUMENT NUMBER DOC TYPE DOC PA SD-36643-009 PSD 00 ²	
DOCUMENT STATUS P1 RI FORMAT: Met-lega-matker/db/prod-42 REVISION & 13):33:08 11 10	9 8	7	ANGULAR TOL I APPR: KPRA DRAFT WHERE APPLICABLE MUST REMAIN WITHIN DIMENSIONS	IECTION DRAWING SERIES MA	ATERIAL NUMBER CUSTOMER SHEE	TOF 2

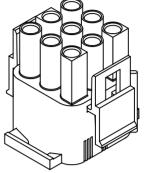
DOCUM	ENT STATUS P1	RE	LEASE DATE	2022/03	/31 10:33:08				
FORMAT: Met-lega-master-tb-prod- REVISION: E DATE: 2020/01/14	13		12		11	10	9	8	

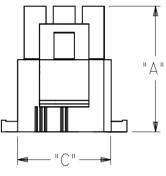


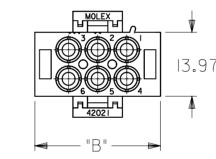


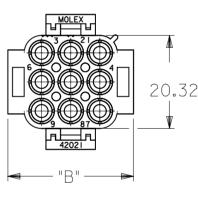














4.4	10	40	4.4	10	· •	· •	
	14	17		1 1 1	u u	∣ ×	
14	1.0			10			

G

F

Е

D

С

В

PART NO.	CIRCUIT SIZE	MATERIAL (SEE NOTE I)	DIM "A"	DIM "B"	DIM "C"
366430002 2		Е	27.61	14.73	7.62
366430003	3	Е	27.61	14.73	7.62
366430004	4	Е	27.61	14.73	7.62
366430010	5	E	27.61	14.73	7.62
366430005	6	E	27.61	27.43	20.32
366430006	9	E	27.61	27.43	20.32

DOCUMENT STATUS	P1	RELEASE DATE	2022/03/3	/31 10:33:08					
FORMAT: Met-lega-master-tb-prod-A2 REVISION: E DATE: 202001/14 13		12		11		10	9	8	

NOTES:

6

7

1. MATERIAL CODE "E"= NYLON 94V-2 COLOUR : NATURAL GLOW WIRE COMPATIBLE WITH CTI OF 325 VOLTS, ACCORDING TO IEC 60335-4TH EDITION

5

3

4

2

1

2. UNLESS OTHERWISE INDICATED, DIMENSIONS ARE FOR REFERENCE ONLY

- 3. PLUG HOUSINGS MATE WITH:
- CAP HOUSINGS, 2.13 DIA.SERIES 36644(SD-36644-009)
- HEADER ASSEMBLY, 2.13 DIA. SERIES 36757(SD-36757-0002)
- 4. HOUSING DESIGNED TO BE USED WITH TERMINALS:
- PINS, 2.13 DIA. SERIES 42023
- SOCKETS, 2.13 DIA. SERIES 42024
- 5. CONTACTS ARE ON 6.35 GRID CENTERLINE SPACING
- 6. PRODUCT SPECIFICATION PS-42022-0001 APPLIES

PRE-RELEASE REFERENCE USE ONLY

THIS DRAWING	G CONT	AINS INFORM	MATION THAT IS F	PROPRIET	ARY TO MOLEX EL	ECTRO	NIC TECH	INOLOGIES, LLC A	ND SHOU	JLD NOT BE USED WITH	HOUT WRI	TTEN PEF	RMISSION	
DIMENSION UNITS	6	SCALE			REMOVED OBS	OLETE	D PART							
mm		1:1	NUMBER AS P	ER PCN#	\$509450.				n	nole	X			
-														
	MM	INCH								HOUSING, PLU	G			
4 PLACES ±		±	EC NO: 6941							2.13 DIA. SERIE	S			
3 PLACES ±		±	DRWN: SUG CHK'D: GGA			-	2/01/25 2/03/31							
2 PLACES ±	0.25	±	APPR: GGA				2/03/31	P	RODU	CT CUSTOMER	DRAW	ING		
1 PLACE ±	0.36	±	INITIAL RE\	/ISION:				DOCUMENT NUMB	ER		DOC TYPE	DOC PART	REVISION	
0 PLACES ±		±	DRWN: MRA	MAKRIS	SHNA	201	3/01/30	90	366/	43-009	PSD	001		
ANGULAR	R TOL	±°	APPR: KPR	ASAD		201	3/03/11	J 3D-	300-	+0-009	F 3D	001		
DRAFT WH	ERE APF	PLICABLE	THIRD ANGLE PRO	OJECTION	DRAWING	SE	RIES	MATERIAL NUMBER	R	CUSTOMER		SHEET N	NUMBER	
GENERAL TOLERANCES (UNLESS SPECIFIED) MM INCH 4 PLACES ± ± 3 PLACES ± ± 2 PLACES ± 0.25 ± 1 PLACE ± 0.36 ± 0 PLACES ± ±			\oplus	A2-SIZE 36643				SEE SHEET 2 GENERAL MARKET 2			2 C	2 OF 2		
•		5			4			2		2		1		