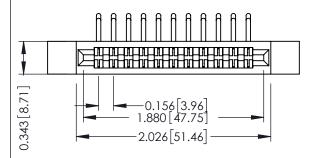
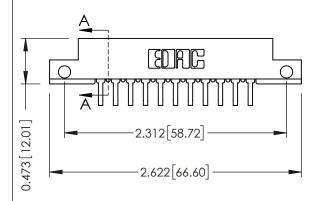
**Mounting Option Contact Detail** 

.128 (3.25) Dia. Side Mounting Holes 90 Degree Bend (Code 522 and 540 Contacts) .156 [3.96] Contact Spacing x .200 [5.08] Row Spacing

1

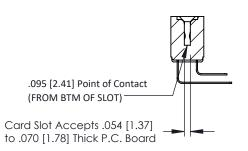




## **See Accompanying Pages for:**

- **Contact Bend Details**
- **Mounting Options**

## SECTION A-A



307 / 357 Card Part Number: 3	•	
	EDAC INC	THESE DRAWINGS AN

YOUR CONNECTION TO QUALITY & SERVICE

307 ENG MASTER DATE: AUG. 11/09 J.LEE SHEET 1 OF 3 NTS 307 Assembly



