

SPECIFICATION

Part No. : LBP.2450.X.C.30

Description : LTCC Band Pass Filter for 2450MHz

Bandwidth 100MHz (High Frequency Rejection)


Features : Center Frequency 2450.0 MHz

Low Insertion Loss

High Attenuation

Ultra-Compact, Low Profile SMT Package

Dims: 2.0 x 1.25 x 0.95mm





1. Introduction

Taoglas are utilizing their deep understanding of the RF component design and manufacturing process to provide high-quality, small-form-factor, cost-effective and easy to implement RF filters. The Taoglas Filters Division will feature a range of off-the-shelf filters for a variety of applications, including filters for emerging license free bands used for IoT and for GPS L1/L2 and L1/L5 applications. We can also work with customers to develop bespoke filter solutions.

Taoglas LTCC filters are designed to be used in wireless transmitters or receivers. They feature low insertion loss and provide good rejection of unwanted signals at harmonic frequencies for improved system performance. The product is manufactured as a multi-layer monolithic ceramic structure which provides high reliability in a lightweight, low-profile, industrial standard SMT package.

These small part sizes allow for high density PCB layout, provide excellent solderability, and allow for easy visual inspection capability.

The LBP.2450.X.C.30 is a standard Taoglas product but can be customized for specific customer needs. For more information please contact your regional sales office.



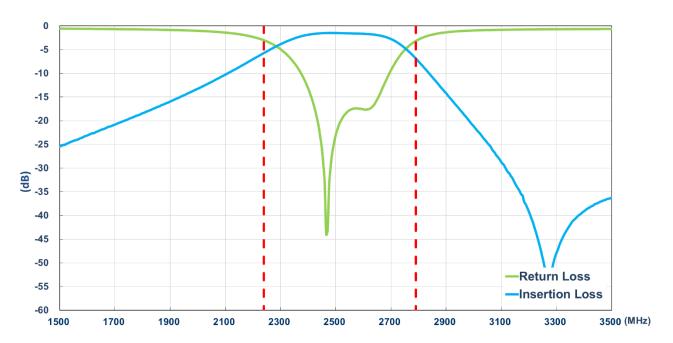
2. Specification

ELECTRICAL				
Centre Frequency (Fo)	2450 MHz			
3dB Bandwidth	100 MHz			
Insertion Loss	1.5 dB max			
Return Loss	< -10 dB			
	< 25dB @ 0~1300 MHz			
Attenuation	< 10dB @ 1200 MHz ~ 2000 MHz			
	< 12dB @ 3000 MHz ~ 3600 MHz			
	< 30dB @ 3600 MHz ~ 8000 MHz			
In/Out Impedance	50 Ω			
Power Dissipation	1.0 W min.			
Mechanical				
Dimension	2.0 x 1.25 x 0.95 mm (L x W x H)			
Material	Material Ceramic			
Finish	Ag plated			
Environmental				
Operating Temperature	-40°C to 85°C			
Storage Temperature	-40°C to 85°C			



3. Characteristics Curve

3.1. Pass Band Return & Insertion Loss



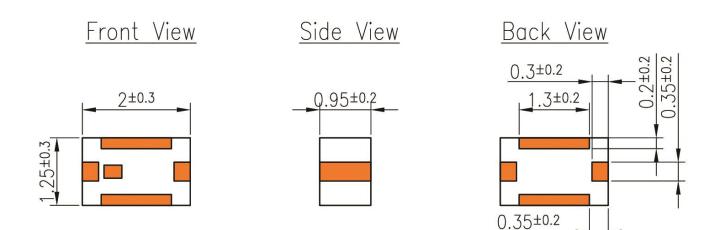
3.2. Out-Of-Band Attenuation





4. Mechanical Drawing (Unit: mm)

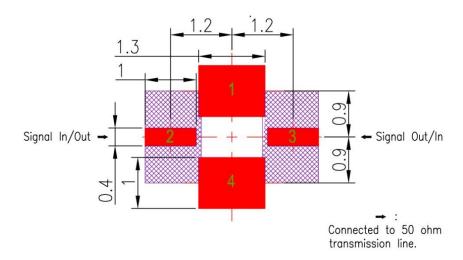
4.1. Antenna Drawing



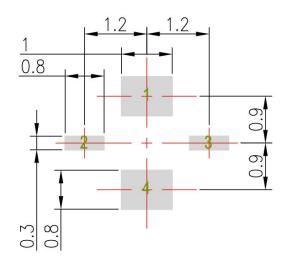


4.2. Recommended PCB Layout

4.2.1. Top Copper



4.2.2. Top Solder Paste



NOTE:

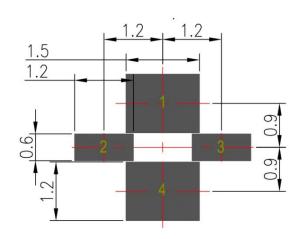
- Ag Plated area
 Solder Mask area
- 3. Copper area
- 4. Paste area
- 5. Copper Keepout Area



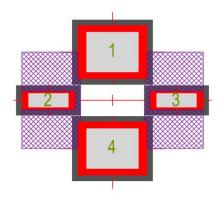
- 6. Any vias in pads should be either filled or tented to prevent solder from wicking away from the pad during reflow.
- 7. The dimension tolerances should follow standard PCB manufacturing guidelines



4.2.3. Top Solder Mask



4.2.4. Composite Diagram



NOTE:

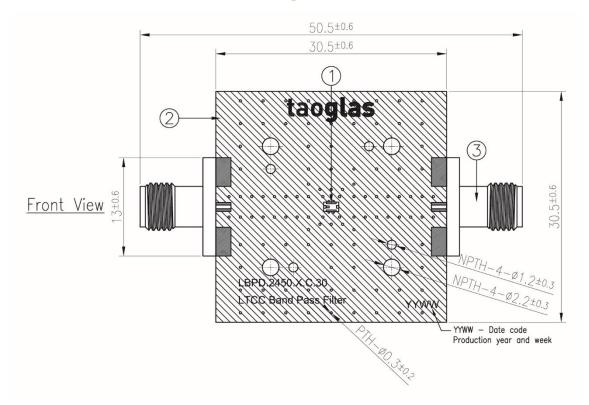
- 1. Ag Plated area
- 2. Solder Mask area
- 3. Copper area
- 4. Paste area
- 5. Copper Keepout Area



- 6. Any vias in pads should be either filled or tented to prevent solder from wicking away from the pad during reflow.
- 7. The dimension tolerances should follow standard PCB manufacturing guidelines



4.3. Evaluation Board Drawing

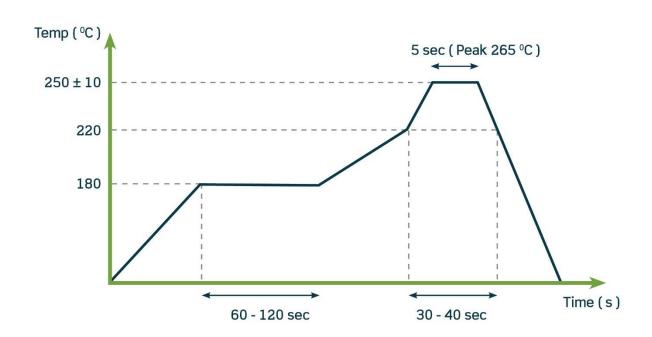


	Name	Material	Finish	QTY
1	Filter (2x1.25x0.95mm)	Ceramic	Clear	1
2	PCB	Composite 1.0t	Black	1
3	SMA(F) ST	Brass	Au Plated	2



5. Recommended Reflow Soldering Profile

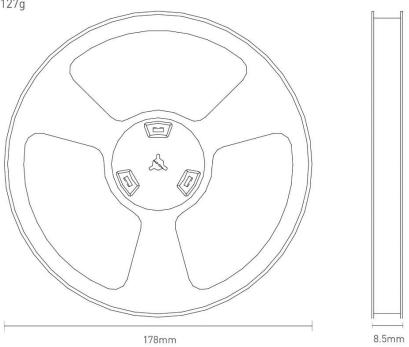
Phase	Profile Features	Maximum
	Temperature Min	150 °C
Preheat	Temperature Max	180 °C
	Duration	60-120 sec
Ramp-Up	Avg. Ramp up rate	3 °C/sec (max)
Doflavy	Temperature	220 °C
Reflow	Duration	30-40 sec
D I.	Temperature	265 °C
Peak	Duration	5 sec Max
Ramp Down	Avg. Ramp down rate	3 °C/sec (max)



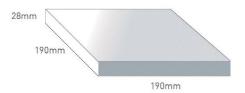


6.Packaging

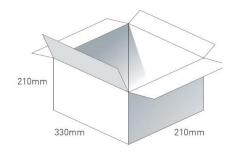
4000 pc LBP.2450.X.C.30 1 reel per small inner box Dimensions - 178*8.5mm Weight - 127g



8000 pc LBP.2450.X.C.30 2 reel in small inner box Dimensions - 190*190*28 Weight - 302Kg



10 inner boxes / 80000 pcs in one carton Carton Dimensions - 330*210*210mm Weight - 3.4 Kg





Taoglas makes no warranties based on the accuracy or completeness of the contents of this document and reserves the right to make changes to specifications and product descriptions at any time without notice. Taoglas reserves all rights to this document and the information contained herein.

Reproduction, use or disclosure to third parties without express permission is strictly prohibited.

Copyright © Taoglas Ltd.