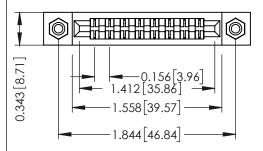
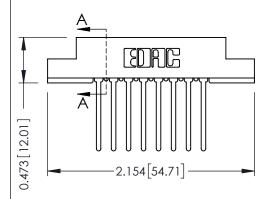
**Mounting Option** #4-40 Unified Threaded Inserts **Contact Detail** 

Wire Wrap .046x.013(1.17x0.33) - Tail LG=.708(17.98) .156 [3.96] Contact Spacing x .200 [5.08] Row Spacing

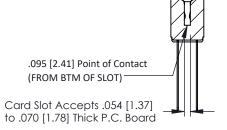




## **See Accompanying Pages for:**

- **Contact Bend Details**
- **Mounting Options**

## SECTION A-A



207 / 357 Card Eage Connector  Part Number: 357-016-440-208		ACAD REFERENCE NO. 307 ENG MASTER			
		DRAWN:	J.LEE	DATE: AU	IG. 11/09
		CHECKED:		DATE:	
EDAC INC TORONTO, ONTARIO CANADA	THESE DRAWINGS AND SPECIFICATIONS ARE THE PROPERTY OF EDAC INC. AND SHALL NOT BE REPRODUCED OR COPIED OR USED AS THE BASIS FOR THE	SCALE:	NTS	SHEET	1 OF 3
		DRAWING I	NUMBER		ISSUE

YOUR CONNECTION TO QUALITY & SERVICE

	DRAWN:	J.LEE	DATE: AUG. 11/09		
08	CHECKED:		DATE:		
THESE DRAWINGS AND SPECIFICATIONS ARE THE PROPERTY OF EDAC INC.,AND SHALL NOT BE REPRODUCED,OR COPIED OR USED AS THE BASIS FOR THE MANUFACTURE OR SALE OF APPARATUS WITHOUT WRITTEN PERMISSION.	SCALE:	NTS	SHEET	I OF 3	
	DRAWING	NUMBER		ISSUE	
	3	07 Assembly		1	



