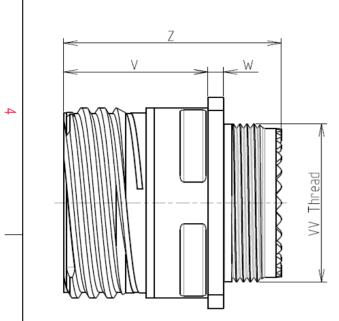
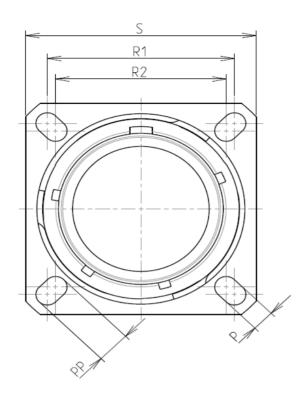

<b>—</b>	G	П	m	0







LAYOUT SHOWN AS

Keying Shown as example

## CHARACTERISTICS

-Salt Spray

BASIC SERIES:

SHELL SIZE : 19

SHELL TYPE : Square Flange Receptacle

PLATING : K = Passivated

Н

CONTACT TYPE : Standard Crimp Contact

-Mass

ယ

 $\sim$ 

-Standard : Based on MIL-DTL-38999 Series III

-Shell Material : Stainless Steel -Shell Plating : Passivated -Insulator : Thermoplastic -Contacts : Copper Alloy -Seals & Grommet : Silicon Elastomer -Contact Plating : Gold over copper Alloy 0.8µm minimum -Durability : 500 Mating cycles -Delivered with Souriau contacts and Accessories : -65°C to +200°C -Temperature Range

: 500 hours

: 67.21 g ± 10%

8D 0

G

19

Κ

35

А

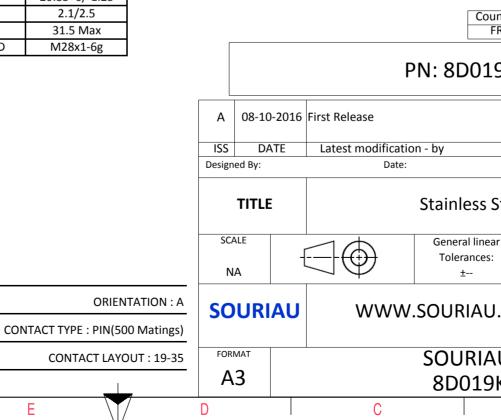
F

А

Connector dimension					
Dim	Nominal				
Р	3.25±0.2				
РР	4.93±0.2				
R1	29.36				
R2	26.97				
S	36.5±0.3				
V	20.83+0/-1.25				
W	2.1/2.5				
Z	31.5 Max				
VV THREAD	M28x1-6g				

Е

SOURIAU shall not be liable for due to a use of the Products the Specifications issued by either (professional recomment



Φ		A				
				4		
AS EXAMPLE				3		
any non-conformits which does not co er of the Parties or I adation, technical n untry Jurisc FR 9K35AA	mply with by a third par			2		
			-			
	CUSTOME	R DRAWING	MOD N°			
Steel Receptacle 8D series						
ar	NPRDS / PROJECT 859					
.COM This document is the property of SOURIAU it must not be reproduced or communicated without permission						
U DRG N° K35AA-C	1		SHEET			
B		A	,-	J		
5						

