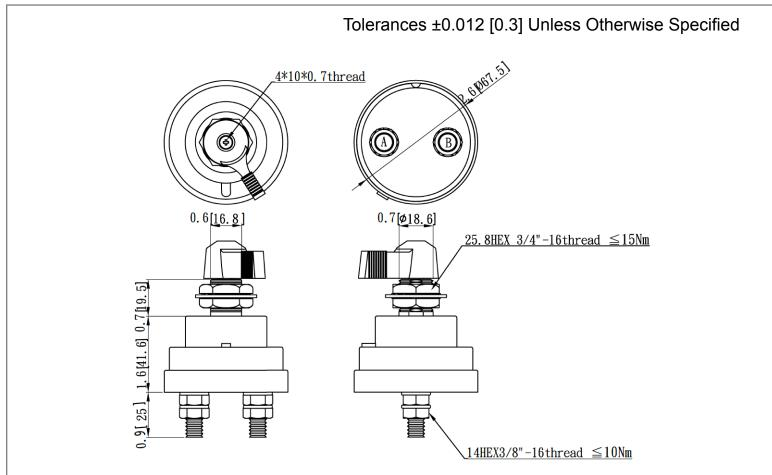
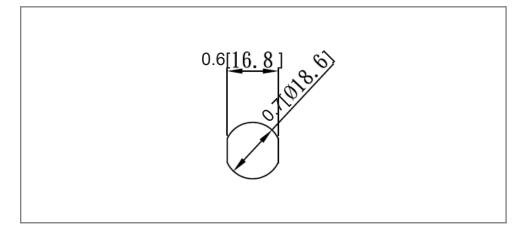


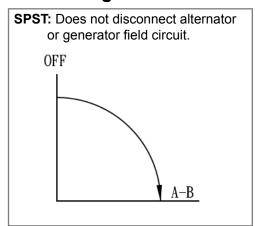
Mechanical Dimensions: Inches [mm]



Mounting Hole



Circuit Diagram



Electrical Specifications

| Continuous Rating | 180A 6-36VDC |
|------------------------------|----------------------------|
| Intermittent Rating | 1000A for 15secs intervals |
| Insulation Resistance | DC 500V 100M ohm Min |
| Dielectric Strength | AC 1000V 1 minute |
| Operation Temperature | -40°C~85°C |

Material Specifications

Zinc diecast construction

Sealed with O-rings at base and mounting stem

Copper, Silver plated terminals

IP65

Battery Disconnect HI

Date of issue

Rev

HDB3-1A-3-A

Revision Notes



Designed Approved

A 05-24-2023 Initial Drawing RC OF