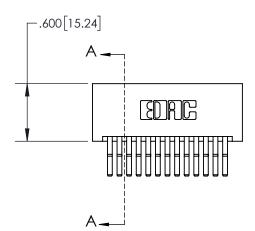
Contact Dimensions:

560-Extender Board Bend (Code 523 Contacts) See Sheet 2 for Contact Code 555, 556, 558, 559, 560 Dimensions

-1.560[39.62] -1.400 [35.56]

CARD SLOT ACCEPTS -.054" [1.37] TO .070"[1.78] THICK PCB



.330[8.38] CARD SLOT

SECTION A-A

-.370[9.40]

.160[4.06] POINT OF CONTACT

845/895 SERIES HIGH TEMP CARD EDGE CONNECTOR PART NUMBER: 845-026-560-201

YOUR CONNECTION TO QUALITY & SERVICE

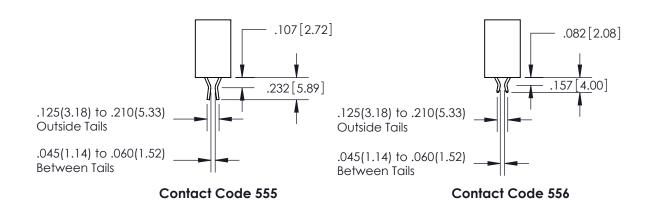
CANADA

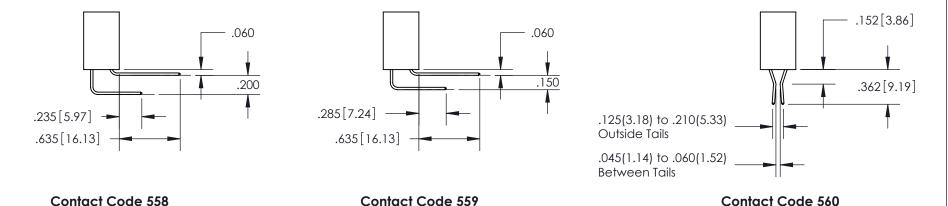
DRAWN: R.STA.MONICA DATE:MAY.16/2017 1:1 SHEET 1 OF 2 845-ENG-MASTER

ACAD REFERENCE NO. 845-ENG-MASTER

INSULATOR MATERIAL: THERMOPLASTIC, UL 94V-0 CONTACT MATERIAL; COPPER TIN ALLOY
CONTACT PLATING: GOLD ON THE MATING AREA, TIN PLATING
ON THE CONTACT TAILS, NICKEL UNDERPLATE







INSULATOR MATERIAL: THERMOPLASTIC POLYESTER, UL 94V-0 DAP MATERIAL AVAILABLE UPON REQUEST

CONTACT MATERIAL; COPPER ALLOY CONTACT PLATING: GOLD ON THE MATING AREA, TIN PLATING ON THE CONTACT TAILS, NICKEL UNDERPLATE

845/895 SERIES HIGH TEMP CARD EDGE CONNECTOR CONTACT CODE 555,556,558,559,560 DIMENSIONS

YOUR CONNECTION TO QUALITY & SERVICE

	ACAD REFERENCE NO. 845-ENG-MASTER	
	DRAWN: R.STA.MONICA	DATE: MAY.16/2017
	CHECKED:	DATE:
D ED	SCALE: 1:1	SHEET 2 OF 2
	DRAWING NUMBER	ISSUE

845-ENG-MASTER