Mounting Option
#4-40 Unified Threaded Inserts

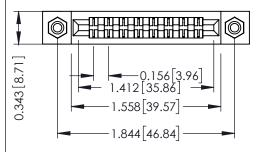
Contact Detail

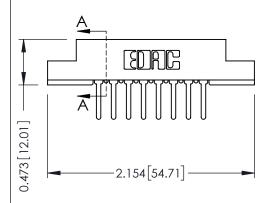
PC Tail .046x.013(1.17x0.33) - Tail LG=.358(9.09) .156 [3.96] Contact Spacing x .200 [5.08] Row Spacing THIS IS A C.A.D. GENERATED DRAWING DO NOT MAKE MANUAL REVISIONS TO MAS

ER.

ISSUE NUMBER

ORIGINAL





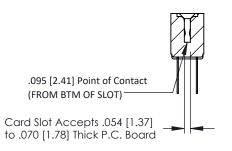
See Accompanying Pages for:

- Contact Bend Details
- Mounting Options

SECTION A-A

. 307 ENG MASTER
DATE: AUG. 11/09

SHEET 1 OF 3



207 / 357 Cara Eage Connector Part Number: 307-016-422-208		ACAD REFERENCE NO.	
		DRAWN: J.LEE	
		CHECKED:	
TORONTO, ONTARIO CANADA	THESE DRAWINGS AND SPECIFICATIONS ARE THE PROPERTY OF EDAC INC.,AND SHALL NOT BE REPRODUCED,OR COPIED OR USED AS THE BASIS FOR THE MANUFACTURE OR SALE OF APPARATUS WITHOUT WRITTEN PERMISSION.	SCALE: NTS	
		DRAWING NUMBER	
		307 Assem	ıbly



