

2.75W Wall Mount Adapter - US



Energy Verified Rendement Énergétique Vérifié

Features

- Fixed Blade AC Input
- Level VI Efficiency
- Limited Power Source
- Class B EMI
- 3,048M Operating Altitude
- AA03A-050A(M)-R charging scheme: Data Lines (Pins 2 and 3) Shorted

Applications

- MPEG Players
- Personal Electronics
- PDAs
- Digital Cameras



AA03A Specifications¹

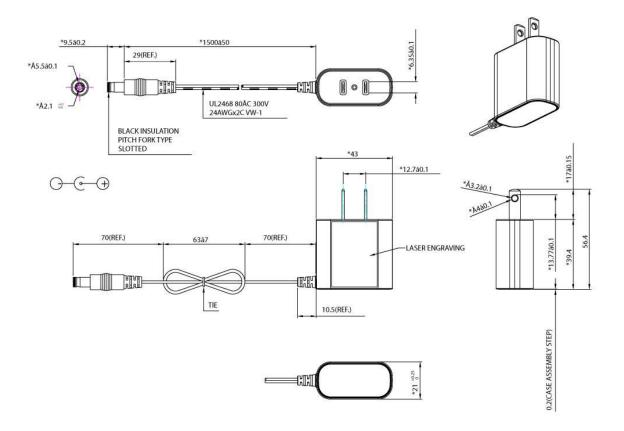
Model		AA03A-050A-R	AA03A-050A(M)-R ^{2.1, 2.2}
Output	DC Output Voltage	5.0V	5.0V
	Max Current	0.55A	0.55A
	Output Power	2.75W	2.75W
	Regulation	± 5%	± 5%
	Ripple & Noise P-P(max) ³	150mV	150mV
Input	AC Input Voltage Range	90 to 264VAC	
	AC Input Frequency	47 to 63Hz	
	Input Current	100mA RMS max	
	No Load Power Consumption at 115VAC Input	0.017W	0.017W
	No Load Power Consumption at 230VAC Input	0.028W	0.028W
	115VAC Average Efficiency ⁴	72.25%	72.25%
	230VAC Average Efficiency ⁴	70.77%	70.77%
	Leakage Current	<0.25mA max	
Protection	Over-Voltage	7.5V max	7.5V max
	Short Circuit	The output can be shorted without damage	
Environmental	Operating Temperature	0°C to +40°C	
	Non-Operating Temperature	-25° to +75°C	
	Operating Humidity	10 to +90%	
Safety Approvals and EMC	Dielectric Withstand (HI-POT)	Primary to Secondary: 3000VAC for 1min, 10mA	
	Insulation Resistance	Primary to Secondary: >7M ohm for 500VDC	
	Standards	cULus 62368-1	
	EMI Emissions	FCC Part 15 Class B, CAN ICES-003(B)/NMB-003(B) Conducted and Radiated	
Mechanical	Dimensions (L x W x H)	56.4mm (2.22in) x 43mm (1.69in) x 21mm (0.83in)	
	Weight	48g	
	Cable Length	1500mm	
	DC Cable Type	24 AWG	
	DC Output Connector	2.1mm x 5.5mm x 9.5mm	USB Micro B

Model		AA03A-075A-R	AA03A-090A-R
Output	DC Output Voltage	7.5V	9.0V
	Max Current	0.366A	0.306A
	Output Power	2.75W	2.75W
	Regulation	± 5%	± 5%
	Ripple & Noise P-P(max) ³	150mV	150mV
Input	AC Input Voltage Range	90 to 264VAC	
	AC Input Frequency	47 to 63Hz	
	Input Current	100mA max	
	No Load Power Consumption at 115VAC Input	0.012W	0.015W
	No Load Power Consumption at 230VAC Input	0.023W	0.026W
	115VAC Average Efficiency ⁴	74.97%	76.03%
	230VAC Average Efficiency ⁴	76.06%	77.09%
	Leakage Current	<0.25mA max	
Protection	Over-Voltage	10V max	12.0V max
	Short Circuit	The output can be shorted without damage	
Environmental	Operating Temperature	0°C to +40°C	
	Non-Operating Temperature	-25° to +75°C	
	Operating Humidity	10 to +90%	
Safety Approvals and EMC	Dielectric Withstand (HI-POT)	Primary to Secondary: 3000VAC for 1min, 10mA	
	Insulation Resistance	Primary to Secondary: >7M ohm for 500VDC	
	Standards	cULus 62368-1	
	EMI Emissions	FCC Class B Conducted and Radiated	
Mechanical	Dimensions (L x W x H)	56.4mm (2.22in) x 43mm (1.69in) x 21mm (0.83in)	
	Weight	48g	
	Cable Length	1500mm	
	DC Cable Type	24 AWG	
	DC Output Connector	2.1mm x 5.5mm x 9.5mm	

Model		AA03A-120A-R	
Output	DC Output Voltage	12.0V	
	Max Current	0.229A	
	Output Power	2.75W	
	Regulation	± 5%	
	Ripple & Noise P-P(max) ³	200mV	
Input	AC Input Voltage Range	90 to 264VAC	
	AC Input Frequency	47 to 63Hz	
	Input Current	100mA max	
	No Load Power Consumption at 115VAC Input	0.019W	
	No Load Power Consumption at 230VAC Input	0.030W	
	115VAC Average Efficiency ⁴	77.20%	
	230VAC Average Efficiency ⁴	76.42%	
	Leakage Current	<0.25mA max	
Protection	Over-Voltage	18.0V max	
	Short Circuit	The output can be shorted without damage	
Environmental	Operating Temperature	0°C to +40°C	
	Non-Operating Temperature	-25° to +75°C	
	Operating Humidity	10 to +90%	
	Dielectric Withstand (HI-POT)	Primary to Secondary: 3000VAC for 1min, 10mA	
Safety Approvals and	Insulation Resistance	Primary to Secondary: >7M ohm for 500VDC	
EMC	Standards	cULus 62368-1	
	EMI Emissions	FCC Class B Conducted and Radiated	
	Dimensions (L x W x H)	56.4mm (2.22in) x 43mm (1.69in) x 21mm (0.83in)	
	Weight	48g	
Mechanical	Cable Length	1500mm	
	DC Cable Type	24 AWG	
	DC Output Connector	2.1mm x 5.5mm x 9.5mm	
Notes	 The specifications defined are at ambient temperature of 25°C, unless otherwise specified. Special order item. Minimum quantity order applies. The charging scheme: Data Lines (Pins 2 and 3) Shorted 20MHz bandwidth frequency oscilloscope, add a 0.1μF multilayer Cap. and Low ESR Electrolytic Cap. (10μF) at output connector terminals (nominal line voltage, full load). Efficiency is measured after 30 minutes burn-in. 		

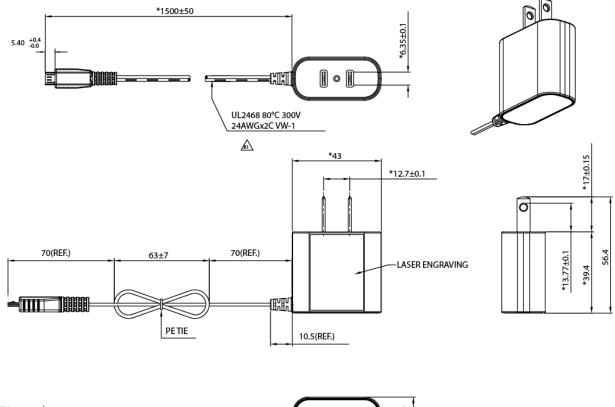


AA03A-xxxA Outline Drawing

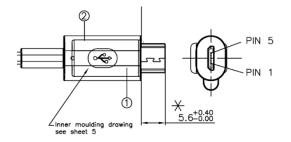




AA03A-050A(M) Outline Drawing









Supplier's Declaration of Conformity 47 CFR § 2.1077 Compliance Information

Phihong USA Corporation 47800 Fremont Boulevard Fremont, CA 94538 Telephone: (510) 445-0100

www.phihong.com

This device complies with/The devices in this product series comply with part 15 of the FCC Rules. Operation is subject to the following two conditions: (1) This device may not cause harmful interference, and (2) this device must accept any interference received, including interference that may cause undesired operation.