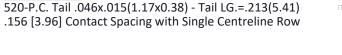
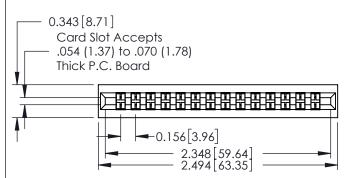
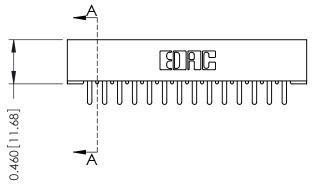
## **Mounting Option** 101-No Mounting Lugs

**Contact Detail** 

520-P.C. Tail .046x.015(1.17x0.38) - Tail LG.=.213(5.41)

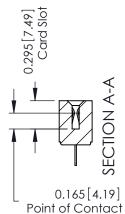






## **See Accompanying Pages for:**

- **Mounting Options**
- Features and Specifications



306 / 316 / 356 Card Edge Connector Part Number: 306-014-520-101		ACAD REFERENCE NO. 306 ENG MASTER			
		DRAWN:	J.LEE	DATE: SEF	PT. 14/09
		CHECKED:		DATE:	
TORONTO, ONTARIO CANADA	THESE DRAWINGS AND SPECIFICATIONS ARE THE PROPERTY OF EDAC INC.,AND SHALL NOT BE REPRODUCED,OR COPIED OR USED AS THE BASIS FOR THE MANUFACTURE OR SALE OF APPARATUS WITHOUT WRITTEN PERMISSION.	SCALE:	NTS	SHEET	1 OF 2
		DRAWING	NUMBER		ISSUE
		3	06 Assembly		1

