Mounting Option
#4-40 Unified Threaded Inserts

**Contact Detail** 

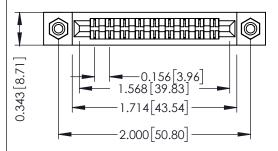
Extender Board Bend (Code 400 Contacts)
.156 [3.96] Contact Spacing x .200 [5.08] Row Spacing

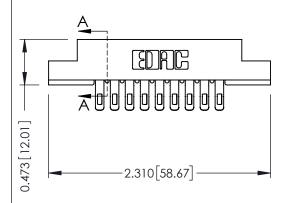
THIS IS A C.A.D. GENERATED DRAWING DO NOT MAKE MANUAL REVISIONS TO MAS

CR.

ISSUE NUMBER

ORIGINAL





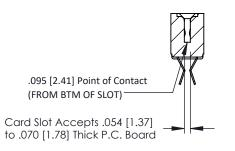
## **See Accompanying Pages for:**

- Contact Bend Details
- Mounting Options

## SECTION A-A

307 ENG MASTER
DATE: AUG. 11/09

SHEET 1 OF 3



J.LEE

307 Assembly

NTS

307 / 357 Card Edge Connector Part Number: 307-018-455-208		AC
		DF
		C I
EDAC INC	ARE THE RECREETY OF FRACTING AND	S
TORONTO, ONTAR	SHALL NOT BE REPRODUCED, OR COPIED ON USED AS THE BASIS FOR THE	DF
YOUR CONNECTION TO QUALITY & SERV	MANUFACTURE OR SALE OF APPARATUS	



