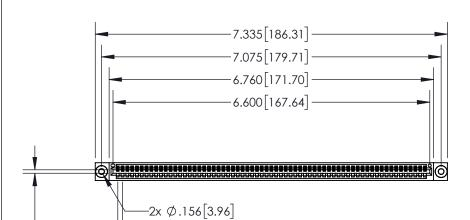
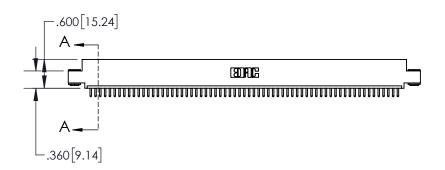
<u>Contact Dimensions:</u> 520-P.C. Tail .030x.018(0.76x0.46) - Tail LG=.175(4.45) .100 (2.54) Contact Spacing x .200 (5.08) Row Spacing

—.100^[2.54]

CARD SLOT ACCEPTS -.054" [1.37] TO .070"[1.78]

THICK PCB



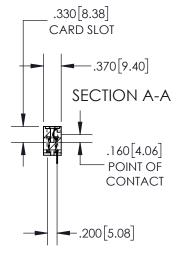


THIS IS A C.A.D. GENERATED DRAWING
DO NOT MAKE MANUAL REVISIONS TO MA:



SSUL NUMBER

ORIGINAL



PART NUMBER: 895-065-520-403

395-065-520-403

845/895 SERIES HIGH TEMP CARD EDGE CONNECTOR

THESE DRAWINGS AND SPECIFICATION ARE THE PROPERTY OF EDAC INC. SHALL NOT BE REPRODUCED, OR USED AS THE BASIS FOR THE MANUFACTURE OR SALE OF APPARMITHOUS WITHOUT WRITTEN PERMISSION.

DRAWING NUMBER 845-ENG-MASTER

1:2

DRAWN: R.STA.MONICA

ISSUE 1

845-ENG-MASTER

DATE:MAY.16/2017

SHEET 1 OF 2

INSULATOR MATERIAL: THERMOPLASTIC, UL 94V-0
 CONTACT MATERIAL; COPPER TIN ALLOY
 CONTACT PLATING: GOLD ON THE MATING AREA, TIN PLATING
 ON THE CONTACT TAILS, NICKEL UNDERPLATE









INSULATOR MATERIAL: THERMOPLASTIC POLYESTER, UL 94V-0 DAP MATERIAL AVAILABLE UPON REQUEST

Contact Code 558

CONTACT MATERIAL; COPPER ALLOY CONTACT PLATING: GOLD ON THE MATING AREA, TIN PLATING ON THE CONTACT TAILS, NICKEL UNDERPLATE

845/895 SERIES HIGH TEMP CARD EDGE CONNECTOR CONTACT CODE 555,556,558,559,560 DIMENSIONS

YOUR CONNECTION TO QUALITY & SERVICE

Contact Code 559

	ACAD REFERENCE NO. 845-ENG-MASTER		
	DRAWN: R.STA.MONICA	DATE:MAY.16/2017	
	CHECKED:	DATE:	
	SCALE: 1:1	SHEET 2 OF 2	
D	DRAWING NUMBER	ISSUE	

Contact Code 560

845-ENG-MASTER