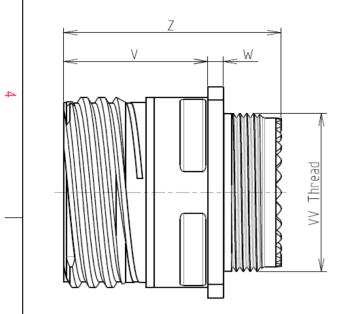
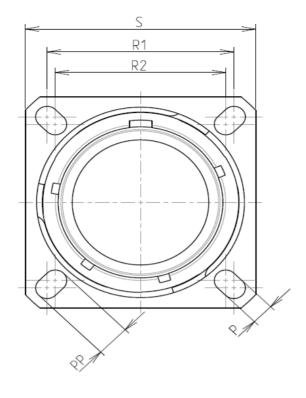
| Ŧ | н т |  | 0 | I |
|---|-----|--|---|---|
|   |     |  |   |   |







Keying Shown as example

## CHARACTERISTICS

-Salt Spray

BASIC SERIES:

SHELL SIZE : 15

SHELL TYPE : Square Flange Receptacle

PLATING : X = Without Plating

Н

CONTACT TYPE : Standard Crimp Contact

-Mass

ယ

 $\sim$ 

-Standard : Based on MIL-DTL-38999 Series III

| -Shell Material         | : Composite                                  |
|-------------------------|--|
| -Shell Plating          | : Without Plating                            |
| -Insulator              | : Thermoplastic                              |
| -Contacts               | : Copper Alloy                               |
| -Seals & Grommet        | : Silicon Elastomer                          |
| -Contact Plating        | : Gold over copper Alloy $0.8 \mu m$ minimum |
| -Durability             | : 500 Mating cycles                          |
| -Delivered with Souriau | contacts and Accessories                     |
| -Temperature Range      | -65°C to +175°C                              |

: 2000 hours

: 17.4 g ± 10%

8D 0

G

15

Х

15


Ρ

F

D

| Connector dimension |               |  |  |  |
|---------------------|---------------|--|--|--|
| Dim                 | Nominal       |  |  |  |
| Р                   | 3.25±0.2      |  |  |  |
| PP                  | 4.39±0.2      |  |  |  |
| R1                  | 24.61         |  |  |  |
| R2                  | 23.01         |  |  |  |
| S                   | 31±0.3        |  |  |  |
| V                   | 20.83+0/-1.25 |  |  |  |
| W                   | 2.1/2.5       |  |  |  |
| Z                   | 31.5 Max      |  |  |  |
| VV THREAD           | M22x1-6g      |  |  |  |

Е



D

| 0   |                         | ω             | A  |          |          |  |
|---|-------------------------|---------------|--|----------|----------|--|
|   |                         |               |  |          |          |  |
|   |                         |               |  |          |          |  |
|   |                         |               |  |          |          |  |
|   |                         |               |  |          |          |  |
|   |                         |               |  |          | 4        |  |
|   |                         |               |  |          |          |  |
|   |                         | 6/14          | a what he had a start of the st |          |          |  |
|   |                         |               |  |          |          |  |
|   |                         |               |  |          |          |  |
|   |                         |               |  |          | $\vdash$ |  |
|   |                         |               |  |          |          |  |
|   |                         |               | 1  |          |          |  |
|   |                         |               |  |          |          |  |
|   |                         | · ·           |  |          |          |  |
| LAY   | OUT SHOWN AS EXA        | MPLE          |  |          | 3        |  |
|   |                         |               |  |          |          |  |
|   |                         |               |  |          |          |  |
|   |                         |               |  |          |          |  |
|   |                         |               |  |          |          |  |
| SOURIAU shall n   | not be liable for any r | on-conform    | ity or damage  |          |          |  |
| due to a use  | of the Products whic    | h does not co | omply with   |          |          |  |
| the Specifications issued by either of the Parties or by a third party (professional recommendation, technical notice.) |                         |               |  |          |          |  |
|   |                         |               |  |          |          |  |
|   | Country<br>FR           | Juris         | diction & Control List<br>Not Listed   | ]        | 2        |  |
|   |                         |               |  |          |          |  |
| PN: 8D015X15PD  |                         |               |  |          |          |  |
|   |                         |               |  | ]        |          |  |
| First Release   |                         |               |  |          |          |  |
| Latest modificatio<br>Date:   | n - by                  |               | CUSTOMER DRAWING   | MOD N°   | $\vdash$ |  |
|   |                         |               | COSTONER DRAWING   |          |          |  |
| Composite Receptacle 8D series  |                         |               |  |          |          |  |
|   | General linear          |               | NPRDS / PROJECT  |          |          |  |
|   | Tolerances:             |               | 859  |          |          |  |
| $\neg \downarrow$   | ±                       |               | This document is the pro   | perty of | 1        |  |
| WWW.SOURIAU.COM SOURIAU<br>it must not be reproduced or   |                         |               |  |          |          |  |
| communicated without permission   |                         |               |  |          |          |  |
| SOURIAU DRG N° SHEET  |                         |               | SHEET  |          |          |  |
|   | 8D015X1                 | 5PD-C         |  | 1/2      |          |  |
| С   |                         | В             | A  |          |          |  |
|   |                         |               |  |          |          |  |

|   | <b>工</b>  | G  | г | m | D                                      | 0   |  |
|---|---|--|---|---|--|---|--|
|   |   | Contact Layout   |   |   |  |   | Panel Cutout                               |
| 4 | .×  | $\begin{array}{c} & & & & \\ & & & & \\ & & & & \\ & & & \\ & & & \\ & & & \\ & & & \\ & & & \\ & & & \\ & & & \\ &$ |   |   | Å                                      | SQUARE FLANGE RECEPTACLE (TYPE<br>REAR MOUNTING                                       | 0)   |
|   | Contact<br>position ID  Loca<br>(mm)    A  +.100 (2.54)    B  +.202 (5.13)    C  +.244 (6.20)    D  +.218 (5.54)    E  +.126 (3.20)    F  +.001 (10)    G 126 (3.20)    H 218 (5.54)    Shell  Arrangement<br>no.  Num<br>con | (Insert arrangement 15-15)    tion  Location    Y-axis  Y-axis  Y-axis    (mm)  position ID  (mm)  (mm)    +225 (67.2)  J  -244 (6.20)  +014 (0.36)    +.140 (3.56)  K  -202 (5.13)  +140 (3.56)   113 (2.87)  M  +000 (0.00)  +140 (1.3.6)   204 (6.22)  P  +000 (0.00)  +140 (1.3.6)   205 (5.31)  N  +110 (2.79)  +040 (1.02)   246 (6.22)  P  +000 (0.00)  -174 (1.96)   209 (5.31)  R  -110 (2.79)  +040 (1.02)   113 (2.87)      113 (2.87)      113 (2.87)  | 1 |   | ۲۲ –<br>۲۲                             |   | - 5  |
| ω | 15 15   | tacts contacts rating location<br>1 16 I P MS20052-15<br>14 20 I All other MS20052-15  |   |   |  | ¢   | Dim<br>ØA<br>ØA<br>R1<br>ØT                |
|   | -   |  |   |   |  | SOURIAU shall not b<br>due to a use of th<br>the Specifications issu<br>(professional | ne Products whi                            |
| N |   |  |   |   |  |   |  |
|   |   |  |   |   | A 17-10-20<br>ISS DATE<br>Designed By: | PN:<br>16 First Release<br>Latest modification - b<br>Date:                           | 8D015X                                     |
|   |   |  |   |   | SCALE                                  |   | Composite<br>General linear<br>Tolerances: |
| - |   |  |   |   | SOURIA                                 | J WWW.SC  | URIAU.CO                                   |
|   |   | 1  | 1 |   | FORMAT<br>A3                           |   | OURIAU<br>8D015X1                          |
|   | Н   | G  | F | E | D                                      | С   |  |

