# **Technical Data Sheet**



SP8T Terminated Ramses SMA 26.5GHz Latching Self-cut-off Auto-reset 28Vdc TTL Diodes D-sub connector

PAGE 1/2 ISSUE 06-02-18 SERIE : SPnT PART NUMBER : R574F83825

## RF CHARACTERISTICS

Number of ways : 8

Frequency range : 0 - 26.5 GHz Impedance : 50 Ohms

Frequency (GHz)	DC - 3	3 - 8	8 - 12.4	12.4 - 16	16 - 18	18 - 22	22 - 26.5
VSWR max	1.20	1.30	1.40	1.50	1.60	1.70	2.00
Insertion loss max	0.20 dB	0.30 dB	0.40 dB	0.55 dB	0.60 dB	0.70 dB	1.10 dB
Isolation min	80 dB	70 dB	60 dB	60 dB	60 dB	60 dB	55 dB
Average power (*)	240 W	150 W	120 W	110 W	100 W	90 W	40 W

TERMINATION IMPEDANCE : 50 Ohms

TERM. AVG. POWER AT 25° C : 1 W per termination / 3 W total power

### **ELECTRICAL CHARACTERISTICS**

Actuator : LATCHING
Nominal current \*\* : 375 mA

Actuator voltage (Vcc) : 28V (24 to 30V)

Terminals : 25 pins D-SUB male connector

Self cut-off time : 40 ms < CT < 120 ms

TTL inputs (E) - High level : 2.2 to 5.5 V / 800 $\mu$ A at 5.5 V

- Low level : 0 to 0.8 V / 20µA at 0.8 V

# MECHANICAL CHARACTERISTICS

Connectors : SMA female per MIL-C 39012 Life : 2 million cycles per position

Switching Time\*\*\* : < 50 msConstruction : Splashproof
Weight : < 280 g

# **ENVIRONMENTAL CHARACTERISTICS**

Operating temperature range : -40°C to +85°C
Storage temperature range : -55°C to +85°C

(\* Average power at 25°C per RF Path)

(\*\* At 25° C ±10%)

(\*\*\* Nominal voltage ; 25° C)



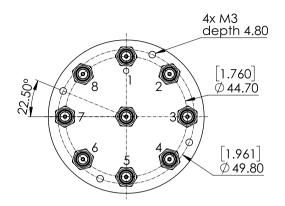




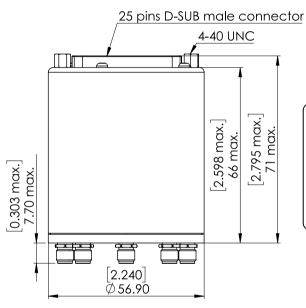
SP8T Terminated Ramses SMA 26.5GHz Latching Self-cut-off Auto-reset 28Vdc TTL Diodes D-sub connector

PAGE 2/2 ISSUE 06-02-18 SERIE : SPnT PART NUMBER : R574F83825

### **DRAWING**



TTL input	RF Continuity		
E1 = 1	$IN \leftrightarrow 1$		
E2 = 1	$IN \leftrightarrow 2$		
E3 = 1	$IN \leftrightarrow 3$		
E4 = 1	$IN \leftrightarrow 4$		
E5 = 1	$IN \leftrightarrow 5$		
E6 = 1	$IN \leftrightarrow 6$		
E7 = 1	$IN \leftrightarrow 7$		
E8 = 1	IN ↔ 8		

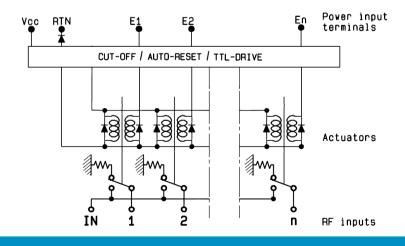


# TOP VIEW TOP VIEW RADIALL® R574F83825 0 - 26.5 GHz Un : 28V Lot : \_\_\_\_ 1 2



# General tolerances : ±0,5 mm [0,02 in]

# SCHEMATIC DIAGRAM



This document contains proprietary information and such information shall not be disclosed to any third party for any purpose whatsoever or used for manufacturing purposes without prior written agreement from Radiall. The data defined in this document are given as an indication, in the effort to improve our products; we reserve the right to make any changes judged necessary.