Mounting Option
#4-40 Unified Threaded Inserts

**Contact Detail** 

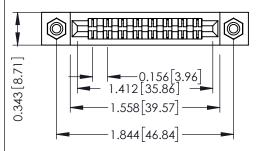
Extender Board Bend (Code 400 Contacts)
.156 [3.96] Contact Spacing x .200 [5.08] Row Spacing

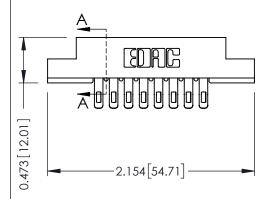
THIS IS A C.A.D. GENERATED DRAWING DO NOT MAKE MANUAL REVISIONS TO MAS

ER.

ISSUE NUMBER

ORIGINAL





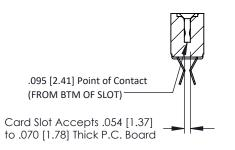
## **See Accompanying Pages for:**

- Contact Bend Details
- Mounting Options

## SECTION A-A

307 ENG MASTER
DATE: AUG. 11/09

SHEET 1 OF 3



J.LEE

307 Assembly

NTS

307 / 357 Card Edge Connector	
Part Number: 357-016-455-208	
EDAC INC TORONTO, ONTARIO CANADA YOUR CONNECTION TO QUALITY & SERVICE  EDAC INC. THESE DRAWINGS AND SPECIFICATION ARE THE PROPERTY OF EDAC INC., SHALL NOT BE REPRODUCED, OR CO OR USED AS THE BASIS FOR THE MANUFACTURE OR SALE OF APPEAR WITHOULT WRITTEN PERMISSION	,AND OPIED



