

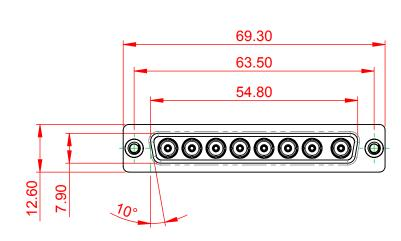
THIS IS A C.A.D. GENERATED DRAWING DO NOT MAKE MANUAL REVISIONS TO MASTER.

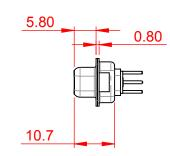
þ



(1)

ORIGINAL







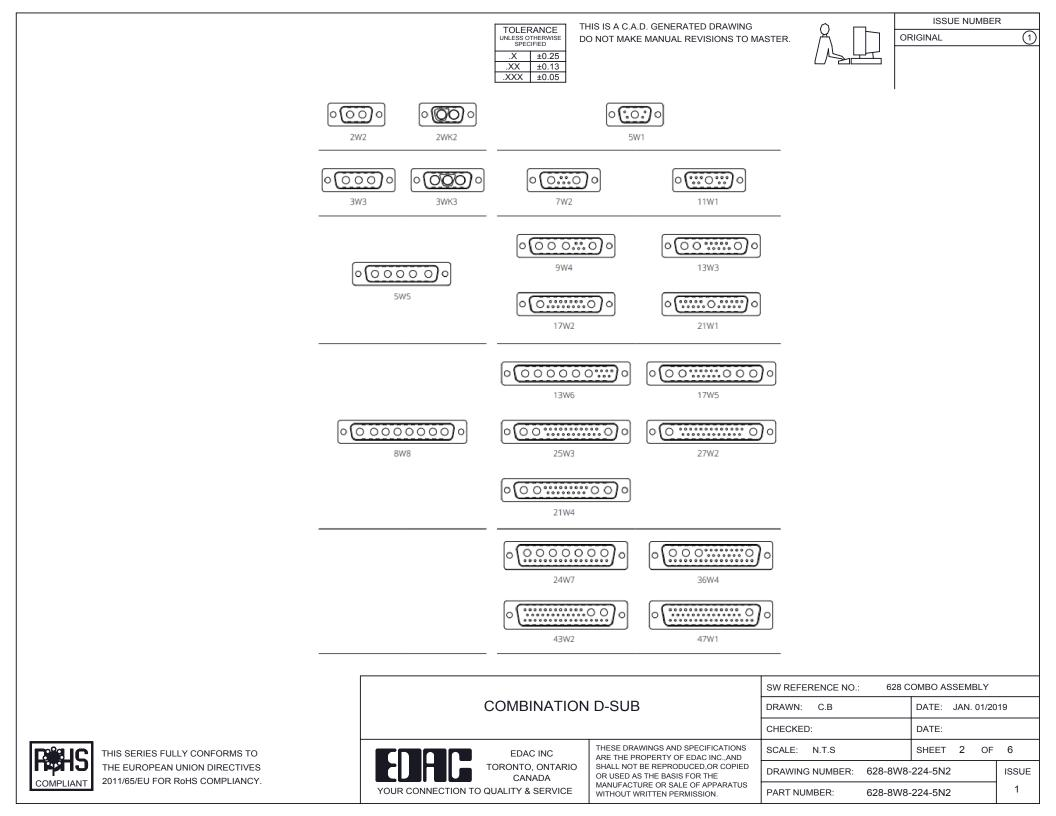
COMBINATION D-SUB



THIS SERIES FULLY CONFORMS TO THE EUROPEAN UNION DIRECTIVES 2011/65/EU FOR RoHS COMPLIANCY.

		CHECKE
EDAC INC	THESE DRAWINGS AND SPECIFICATIONS ARE THE PROPERTY OF EDAC INC.,AND	SCALE:
TORONTO, ONTARIO CANADA	SHALL NOT BE REPRODUCED, OR COPIED OR USED AS THE BASIS FOR THE	DRAWIN
YOUR CONNECTION TO QUALITY & SERVICE	MANUFACTURE OR SALE OF APPARATUS WITHOUT WRITTEN PERMISSION.	PART NU

	DRAWN: C.B	DATE: JAN. 01/20	19
	CHECKED:	DATE:	
s	SCALE: (IN C.A.D. 1:1)	SHEET 1 OF	4
ED IS	DRAWING NUMBER: 628-8W8-	224-5N2	ISSUE
	PART NUMBER: 628-8W8-	224-5N2	1



THIS IS A C.A.D. GENERATED DRAWING TOLERANCE UNLESS OTHERWISE SPECIFIED DO NOT MAKE MANUAL REVISIONS TO MASTER. .X ±0.25 .XX ±0.13 .XXX ±0.05



(1)

2W2 / 2WK2

5W5 Male

5W5 Female

COMPLIANT

47.00

23.53

3W3 / 3WK3

8W8 Male

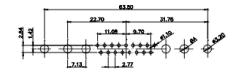


7W2 Male/Female

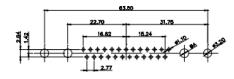




21W4 Male/Female



27W2 Male/Female



21W1 Male/Female

628 COMBO ASSEMBLY

DATE: SHEET 3

628-8W8-224-5N2

628-8W8-224-5N2

DATE: JAN. 01/2019

OF 4

ISSUE

1

		\$1 ⁵⁰ → ↓ 2.77	· · 1	
		11W1 Male/Female	27W2 Mal	
e 8	W8 Female 53.50 53.50 72.97	33.30 18.66 9.70	80 80 1	
L&38_] L&66] CURRENT RATING / 0 10A / 2.2 20A / 3.3 30A / 3.7 40A / 4.2	 4354 	17W2 Male/Female	21W1 Mal	
	COMBINA	COMBINATION D-SUB		
THIS SERIES FULLY CONFORMS TO		ARE THE PROPERTY OF EDAC INC., AND	SCALE: N.T.S	
THE EUROPEAN UNION DIRECTIVES 2011/65/EU FOR RoHS COMPLIANCY.	CANADA	A OR USED AS THE BASIS FOR THE MANUEACTURE OR SALE OF APPARATUS	DRAWING NUMBER:	
1	YOUR CONNECTION TO QUALITY & SER	VICE WITHOUT WRITTEN PERMISSION.	PART NUMBER:	

63.50

31.75

22.97

THIS IS A C.A.D. GENERATED DRAWING TOLERANCE UNLESS OTHERWISE SPECIFIED DO NOT MAKE MANUAL REVISIONS TO MASTER. .X ±0.25





9W4 Male



25W3 Male



47.02 23.53 14.51 9.70 7.79 김 영



36W4 Female



13W3 Male





20.70 30.50 13.72 16.62 김 의





13W6 Male



43W2 Male



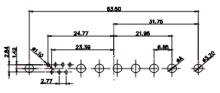


17W5 Female

.XX ±0.13 .XXX ±0.05

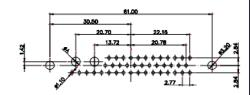
9W4 Female

13W3 Female





47W1 Female

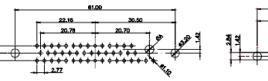


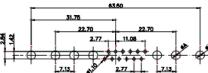
17W5 Male

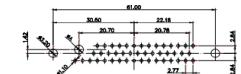
COMPLIANT



47W1 Male







		SW REFERENCE NO.: 628 COMBO ASSEMBLY			
	COMBINATION D-SUB		DRAWN: C.B	DATE: JAN. 01/20	19
			CHECKED:	DATE:	
THIS SERIES FULLY CONFORMS TO THE EUROPEAN UNION DIRECTIVES 2011/65/EU FOR RoHS COMPLIANCY.		THESE DRAWINGS AND SPECIFICATIONS ARE THE PROPERTY OF EDAC INC.,AND SHALL NOT BE REPRODUCED,OR COPIED OR USED AS THE BASIS FOR THE MANUFACTURE OR SALE OF APPARATUS WITHOUT WRITTEN PERMISSION.	SCALE: N.T.S	SHEET 4 OF	4
			DRAWING NUMBER: 628-8W8-224-5N2		ISSUE
			PART NUMBER: 628-8W8	-224-5N2	1