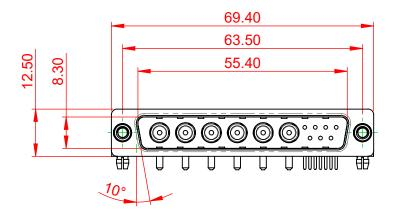
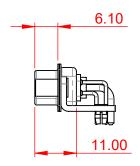


THIS IS A C.A.D. GENERATED DRAWING DO NOT MAKE MANUAL REVISIONS TO MASTER.



ISSUE NUMBER **ORIGINAL** 





## NOTES:

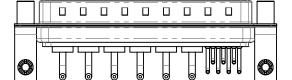
MATERIAL:

HOUSING: THERMOPLASTIC POLYESTER, UL94V-0

SHELL: STEEL, Sn or Ni PLATED

CONTACT: COPPER ALLOY SEE ORDERING GUIDE FOR PLATING

OPERATING TEMPERATURE: -55°C ~ 125°C



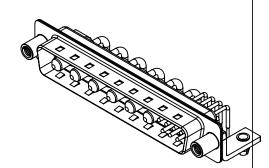
SIGNAL CONTACT CURRENT RATING: 5A PER CONTACT

SIGNAL CONTACT RESISTANCE: 10mΩ MAX. INSULATOR RESISTANCE:  $5000M\Omega$  min.

**DIELECTRIC** 

WITHSTANDING VOLTAGE: 1000V AC rms

**COMBINATION D-SUB** 





THIS SERIES FULLY CONFORMS TO THE EUROPEAN UNION DIRECTIVES 2011/65/EU FOR RoHS COMPLIANCY.



**EDAC INC** TORONTO, ONTARIO CANADA

THESE DRAWINGS AND SPECIFICATIONS ARE THE PROPERTY OF EDAC INC..AND SHALL NOT BE REPRODUCED, OR COPIED OR USED AS THE BASIS FOR THE MANUFACTURE OR SALE OF APPARATUS WITHOUT WRITTEN PERMISSION.

| SW REFERENCE NO.: 629  | O COMBO ASSEMBLY   |  |  |  |
|------------------------|--------------------|--|--|--|
| DRAWN: C.B             | DATE: JAN. 01/2019 |  |  |  |
| CHECKED:               | DATE:              |  |  |  |
| SCALE: (IN C.A.D. 1:1) | SHEET 1 OF 4       |  |  |  |
| DD 444/140 44 144DED   |                    |  |  |  |

629-13W6240-1TD ISSUE DRAWING NUMBER: PART NUMBER: 629-13W6240-1TD

TOLERANCE UNLESS OTHERWISE SPECIFIED

.X ±0.25 .XX ±0.13 .XXX ±0.05

THIS IS A C.A.D. GENERATED DRAWING DO NOT MAKE MANUAL REVISIONS TO MASTER.



ISSUE NUMBER (1) **ORIGINAL** 

00 2W2

o (°:⊙:° 5W1

2WK2

00000 3W3

0000) 3WK3

0...0 7W2

...0...

11W1

00000 5W5

9W4

000::::0

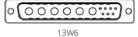
13W3

0......



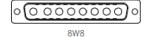
17W2

21W1



000:::::000

17W5



000:::::0 25W3



00\*\*\*\*\*\*\*00

21W4









47W1

**COMBINATION D-SUB** 

YOUR CONNECTION TO QUALITY & SERVICE

EDAC INC TORONTO, ONTARIO CANADA

THESE DRAWINGS AND SPECIFICATIONS ARE THE PROPERTY OF EDAC INC..AND SHALL NOT BE REPRODUCED,OR COPIED OR USED AS THE BASIS FOR THE MANUFACTURE OR SALE OF APPARATUS WITHOUT WRITTEN PERMISSION.

| SW REFERENCE NO.: 629 COMBO ASSEMBLY |                    |  |  |
|--------------------------------------|--------------------|--|--|
| DRAWN: C.B                           | DATE: JAN. 01/2019 |  |  |
| CHECKED:                             | DATE:              |  |  |
| SCALE: N.T.S                         | SHEET 2 OF 6       |  |  |
| DRAWING NUMBER: 629-13W6240-1TD      |                    |  |  |

629-13W6240-1TD

PART NUMBER:

TOLERANCE UNLESS OTHERWISE SPECIFIED .X ±0.25 .XX ±0.13

.XXX ±0.05

THIS IS A C.A.D. GENERATED DRAWING DO NOT MAKE MANUAL REVISIONS TO MASTER.



ISSUE NUMBER ORIGINAL

2W2 / 2WK2

3W3 / 3WK3

5W1 Male/Female

24W7 Male/Female



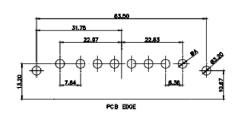




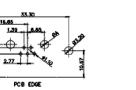


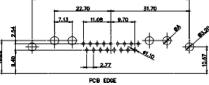
5W5 Male





7W2 Male/Female

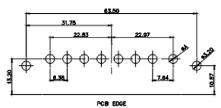




5W5 Female



8W8 Female



11W1 Male/Female

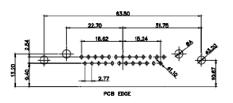


27W2 Male/Female

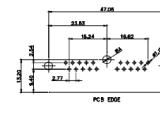
21W1 Male/Female

PART NUMBER:

21W4 Male/Female

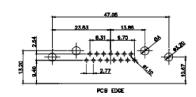


17W2 Male/Female



CURRENT RATING / ØA

10A / 2.2 20A / 3.3 30A / 3.7 40A / 4.2



**COMBINATION D-SUB** 



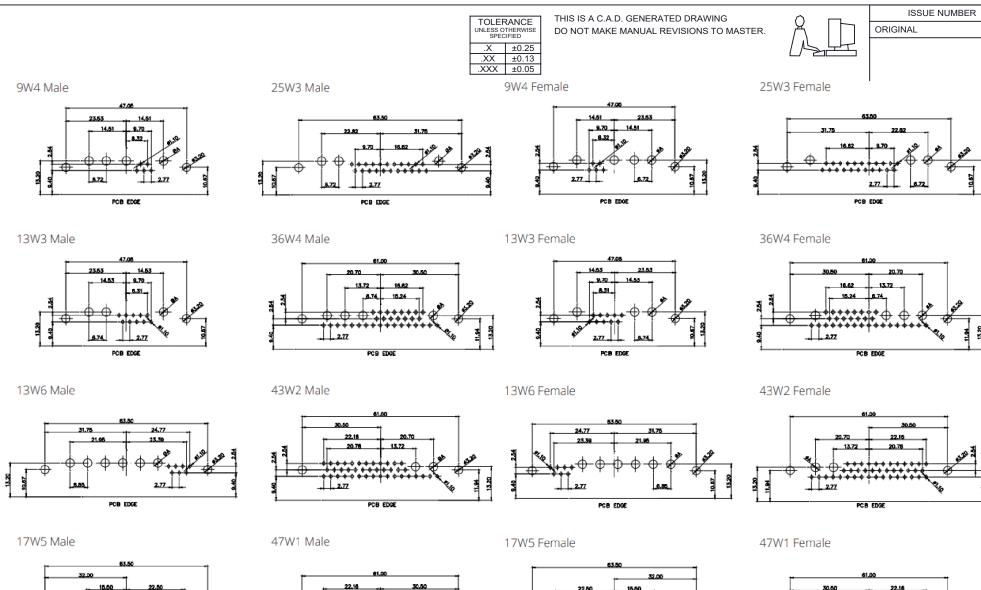
EDAC INC TORONTO, ONTARIO CANADA

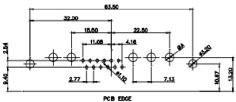
THESE DRAWINGS AND SPECIFICATIONS ARE THE PROPERTY OF EDAC INC..AND SHALL NOT BE REPRODUCED,OR COPIED OR USED AS THE BASIS FOR THE MANUFACTURE OR SALE OF APPARATUS WITHOUT WRITTEN PERMISSION.

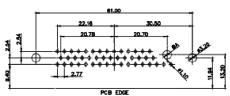
|  | SW REFERENCE NO.: 629 COMBO ASSEMBLY |                    |  |  |
|--|--------------------------------------|--------------------|--|--|
|  | DRAWN: C.B                           | DATE: JAN. 01/2019 |  |  |
|  | CHECKED:                             | DATE:              |  |  |
|  | SCALE: N.T.S                         | SHEET 3 OF 4       |  |  |
|  | DRAWING NUMBER: 629-13W6240-1TD      |                    |  |  |

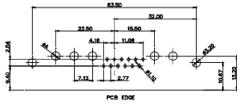
629-13W6240-1TD

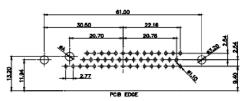
THIS SERIES FULLY CONFORMS TO THE EUROPEAN UNION DIRECTIVES 2011/65/EU FOR RoHS COMPLIANCY.











## **COMBINATION D-SUB**



EDAC INC TORONTO, ONTARIO CANADA

THESE DRAWINGS AND SPECIFICATIONS ARE THE PROPERTY OF EDAC INC..AND SHALL NOT BE REPRODUCED,OR COPIED OR USED AS THE BASIS FOR THE MANUFACTURE OR SALE OF APPARATUS WITHOUT WRITTEN PERMISSION.

| SW REFERENCE NO.: | ).: 629 COMBO ASSEMBLY |       |        |       |    |
|-------------------|------------------------|-------|--------|-------|----|
| DRAWN: C.B        |                        | DATE: | JAN.   | 01/20 | 19 |
| CHECKED:          |                        | DATE: |        |       |    |
| SCALE: N.T.S      |                        | SHEET | 4      | OF    | 4  |
| DRAWING NUMBER:   | SER: 629-13W6240-1TD   |       | ISSLIE |       |    |

DRAWING NUMBER: 629-13W624U-11D ISSUE PART NUMBER: 629-13W6240-1TD

THIS SERIES FULLY CONFORMS TO THE EUROPEAN UNION DIRECTIVES 2011/65/EU FOR RoHS COMPLIANCY.