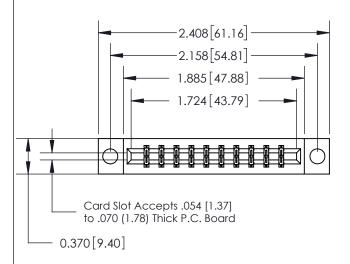
Mounting Option

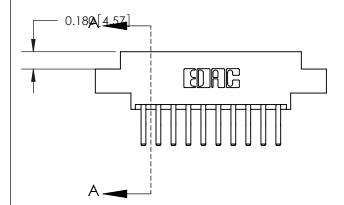
04-.156 (3.96) Dia. Mounting Holes

Contact Detail

560-Extender Board Bend (Code 523 Contacts)

.156 [3.96] Contact Spacing x .200 [5.08] Row Spacing





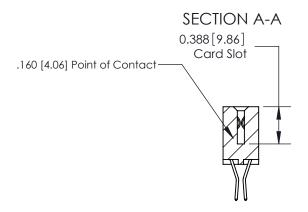
See Accompanying Page for:

- **Bend Detail**
- **Mounting Options**

THIS IS A C.A.D. GENERATED DRAWING DO NOT MAKE MANUAL REVISIONS TO MASTER.



ISSUE NUMBER ORIGINAL



833 Series High Temp Card Edge Connector Part Number: 833-020-560-804



EDAC INC TORONTO, ONTARIO CANADA

THESE DRAWINGS AND SPECIFICATIONS ARE THE PROPERTY OF EDAC INC.,AND SHALL NOT BE REPRODUCED, OR COPIED OR USED AS THE BASIS FOR THE MANUFACTURE OR SALE OF APPARATUS WITHOUT WRITTEN PERMISSION.

ACAD REFERENCE NO.	833 ENG MASTER		
DRAWN: J.LEE	DATE: OCT. 14/09		
CHECKED:	DATE:		
SCALE: NTS	SHEET 1 OF 3		
DRAWING NUMBER	ISSUE		

833 Assembly



ORIGINAL (1)

ORIGINAL



833 Series High Temp Card Edge Connector Contact Bend Detail		ACAD REFERENCE NO.	833 ENG MASTER	
		DRAWN: J.LEE	DATE:OCT. 14/09	
		CHECKED: DATE:		
TORONTO, ONTARIO CANADA ARE THE PROPEI SHALL NOT BE RI OR USED AS THE MANUFACTURE C	IESE DRAWINGS AND SPECIFICATIONS	SCALE: NTS	SHEET 2	2 OF 3
	ARE THE PROPERTY OF EDAC INC.,AND SHALL NOT BE REPRODUCED,OR COPIED	DRAWING NUMBER		ISSUE
	OR USED AS THE BASIS FOR THE MANUFACTURE OR SALE OF APPARATUS WITHOUT WRITTEN PERMISSION.	833 Assembly		1

THIS IS A C.A.D. GENERATED DRAWING DO NOT MAKE MANUAL REVISIONS TO MASTER.



ORIGINAL (1)



833 Series High Temp Card Edge Connector Mounting Options		ACAD REFERENCE NO. 833 ENG N DRAWN: J.LEE DATE: OCT		
EDAC INC THESE DRAWINGS AND SPECIFICATIONS	CHECKED: SCALE: NTS	DATE:	3 OF 3	
TORONTO, ONTARIO CANADA	ARE THE PROPERTY OF EDAC INC.,AND SHALL NOT BE REPRODUCED,OR COPIED OR USED AS THE BASIS FOR THE	DRAWING NUMBER		ISSUE
YOUR CONNECTION TO QUALITY & SERVICE	MANUFACTURE OR SALE OF APPARATUS WITHOUT WRITTEN PERMISSION.	833 Assembly		1