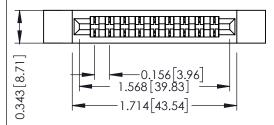
Mounting Option Contact Detail

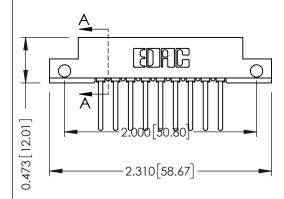
.128 (3.25) Dia. Side Mounting Holes Wire Wrap .046x.014(1.17x0.36) - Tail LG=.495(12.57) .156 [3.96] Contact Spacing x .200 [5.08] Row Spacing

THIS IS A C.A.D. GENERATED DRAWING DO NOT MAKE MANUAL REVISIONS TO MASTER.



ISSUE NUMBER
ORIGINAL

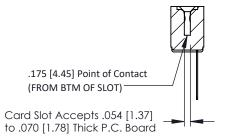




## **See Accompanying Pages for:**

- Contact Bend Details
- Mounting Options

## SECTION A-A



307 / 357 Card Edge Connector				
	· ·			
Part Number:	357-009-441-1	12	r	
	EDAC INC	THESE DRAWINGS AND SPECIFICATIONS	t	
	EDAC INC	ARE THE PROPERTY OF EDAC INC. AND	ı	
	TORONTO, ONTARIO	SHALL NOT BE REPRODUCED.OR COPIED		
	CANADA	OR USED AS THE BASIS FOR THE		
	C,, (D) (	MANUEACTURE OR CALE OF ARRAPATUS	1	

YOUR CONNECTION TO QUALITY & SERVICE

MANUFACTURE OR SALE OF APPARATUS

WITHOUT WRITTEN PERMISSION.

ACAD REFERENCE NO.	307 ENG MASTER
DRAWN: J.LEE	DATE: AUG. 11/09
CHECKED:	DATE:
SCALE: NTS	SHEET 1 OF 3
DRAWING NUMBER	ISSUE
307 Assembly	1



