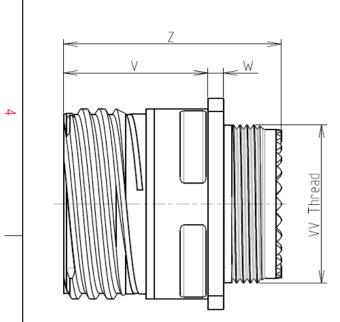
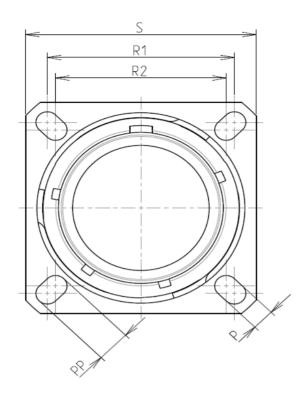
T	۵	П	m	0







LAYOUT SHOWN AS

Keying Shown as example

CHARACTERISTICS

-Mass

BASIC SERIES:

SHELL SIZE : 17

SHELL TYPE : Square Flange Receptacle

PLATING : K = Passivated

Н

CONTACT TYPE : Standard Crimp Contact

ယ

-Standard : Based on MIL-DTL-38999 Series III

	-Shell Material	: Stainless Steel
	-Shell Plating	: Passivated
	-Insulator	: Thermoplastic
	-Contacts	: Copper Alloy
	-Seals & Grommet	: Silicon Elastomer
2	-Contact Plating	: Gold over copper Alloy 0.8µm minimum
	-Durability	: 500 Mating cycles
	-Delivered without Sou	iriau contacts
	-Temperature Range	 -65°C to +200°C
	-Salt Spray	: 500 hours

: 64.13 g ± 10%

8D 0

G

17

Κ

26

S

F

B L

Dim	Nominal	
Р	3.25±0.2	
PP	4.93±0.2	
R1	26.97	
R2	24.61	
S	33.3±0.3	
V	20.83+0/-1.25	
W	2.1/2.5	
Z	31.5 Max	
VV THREAD	M25x1-6g	

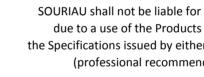
Delivered W/O Contacts

CONTACT LAYOUT : 17-26

CONTACT TYPE : SOCKET(500 Matings)

Е

ORIENTATION : B





	Φ		А			
					4	
AS EX4	AMPLE				3	
s which er of t indation untry FR	non-conformit th does not co he Parties or to on, technical n Jurisc	mply with by a third part			2	
	1			MOD N°	<u> </u>	
Stee	CUSTOMER DRAWING teel Receptacle 8D series					
			59		1	
	.COM This document is the property of SOURIAU it must not be reproduced or communicated without permission					
	DRG N°			SHEET 1/2		
r/21	SBL-C			1/2	J	
	В		А			

