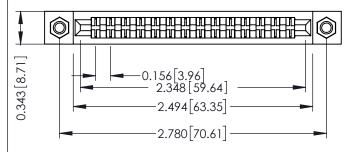
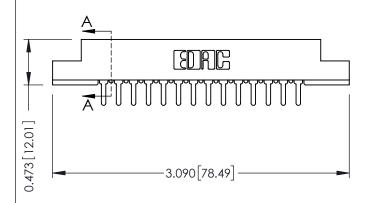
Mounting Option M3-0.5 Metric Threaded Inserts **Contact Detail**

PC Tail .046x.013(1.17x0.33) - Tail LG=.213(5.41) .156 [3.96] Contact Spacing x .200 [5.08] Row Spacing





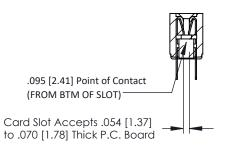
See Accompanying Pages for:

- **Contact Bend Details**
- **Mounting Options**

SECTION A-A

307 ENG MASTER DATE: AUG. 11/09

SHEET 1 OF 3



307 Assembly

	307 / 357 Card Edge Connector		ACAD REFERENCE NO.	
Part Number: 357-028-420-207		DRAWN: J.LEE	D	
		CHECKED:	D	
	EDAC INC TORONTO, ONTARIO CANADA	THESE DRAWINGS AND SPECIFICATIONS ARE THE PROPERTY OF EDAC INC.,AND SHALL NOT BE REPRODUCED,OR COPIED OR USED AS THE BASIS FOR THE MANUFACTURE OR SALE OF APPARATUS	SCALE: NTS	S
			DRAWING NUMBER	
	CANADA CANADA		207 4	

YOUR CONNECTION TO QUALITY & SERVICE WITHOUT WRITTEN PERMISSION.



