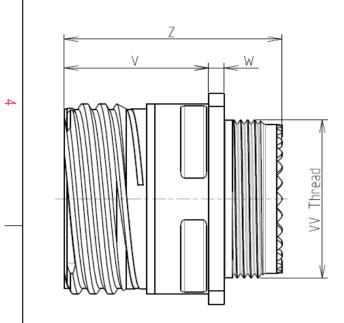
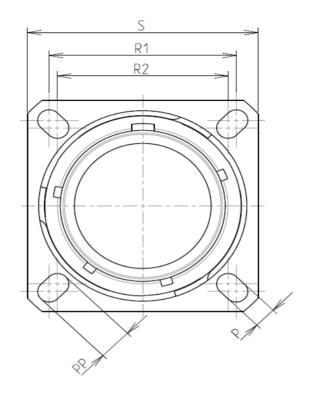
| Ŧ | G G | н п | m | D | O |
|---|-----|-----|---|---|----------|
| | | | | | |







Keying Shown as example

CHARACTERISTICS

BASIC SERIES:

SHELL SIZE : 17

Н

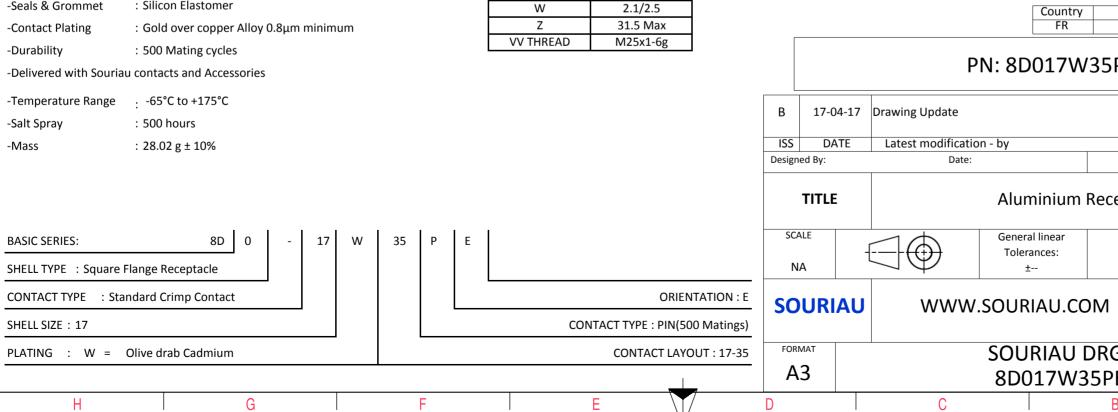
ω

 \sim

-Standard : Based on MIL-DTL-38999 Series III

| ł | -Shell Material | : Aluminium |
|---|------------------------|---------------------------------------|
| | -Shell Plating | : Olive drab Cadmium |
| | -Insulator | : Thermoplastic |
| | -Contacts | : Copper Alloy |
| | -Seals & Grommet | : Silicon Elastomer |
| | -Contact Plating | : Gold over copper Alloy 0.8µm minimu |
| | -Durability | : 500 Mating cycles |
| | -Delivered with Souria | u contacts and Accessories |
| | -Temperature Range | : -65℃ to +175℃ |
| | -Salt Spray | : 500 hours |
| | -Mass | : 28.02 g ± 10% |

| Connector dimension | | | |
|---------------------|---------------|--|--|
| Dim | Nominal | | |
| Р | 3.25±0.2 | | |
| PP | 4.93±0.2 | | |
| R1 | 26.97 | | |
| R2 | 24.61 | | |
| S | 33.3±0.3 | | |
| V | 20.83+0/-1.25 | | |
| W | 2.1/2.5 | | |
| Z | 31.5 Max | | |
| VV THREAD | M25x1-6g | | |



| 0 | | ω | | A | | |
|---|------------------------------------|----------|-------|----------------------------|--------|---|
| | | | | | | 4 |
| LAY | YOUT SHOWN AS EXA | MPLE | | | | 3 |
| SOURIAU shall not be liable for any non-conformity or damage due to a use of the Products which does not comply with the Specifications issued by either of the Parties or by a third party (professional recommendation, technical notice.) Country Jurisdiction & Control List FR Not Listed PN: 8D017W35PE | | | | | | 2 |
| Drawing Update | | | | | | |
| Latest modificatio | n - by | | | | MOD N° | |
| Date: | Aluminium | Receptac | | MER DRAWING eries | | |
| $\exists \Theta$ | General linear Tolerances: ± | | NPR | DS / PROJECT 859 | | 1 |
| WWW.SOURIAU.COM This document is the property of SOURIAU it must not be reproduced or communicated without permission | | | | | | |
| SOURIAU DRG N° SHEET 8D017W35PE-C 1/2 | | | SHEET | | | |
| С | | B | | A | | J |
| | | | | | | |

| ſ | Т | ۵ | г | т | U | 0 | |
|----------|---|---|---|---|--|---|--------------------------------|
| 4 | - | Contact Layout | | | Λ | Rar MOUNTING | anel Cutou |
| | $\begin{array}{cccc} 2 &312 \left(7.92 \right) \\ 3 &312 \left(7.92 \right) \\ 4 &242 \left(6.15 \right) \\ 5 &234 \left(5.94 \right) \\ 6 &234 \left(5.94 \right) \end{array}$ | Y-axis (mm) Contact position ID X-axis (mm) Y-axis (mm) +.086 (218) 29 .000 (0.00) 094 (2.39) 004 (0.10) 30 .000 (0.00) 184 (4.67) 094 (2.39) 31 .000 (0.00) 274 (0.96) +.221 (5.61) 32 +.089 (2.26) +.316 (8.03) +.131 (3.33) 33 +.078 (1.98) +.221 (5.61) | | | τ <u>α</u> | Max. thickness panel for receptacle: Typ | <u> 2 T</u> De 0: front mou |
| ى | 11 156 (3.96) 12 156 (3.96) 13 156 (3.96) 14 156 (3.96) 15 156 (3.96) 16 156 (3.96) 17 089 (2.26) 18 078 (1.98) | Contacts (Insert arrangement 17-35) | | | | Dim ØA ØAA R1 ØT | |
| | position ID X-axis (mm) 19 -078 (1.98) 20 -078 (1.98) 21 -078 (1.98) 22 -078 (1.98) 23 -078 (1.98) 24 -078 (1.98) 25 000 (0.00) 26 .000 (0.00) 27 .000 (0.00) 28 .000 (0.00) Shell Arrangement Nu | Y-axis (mm) Contact position ID Location (mm) Y-axis (mm) +131 (3.33) 47 +242 (6.15) +221 (5.61) -049 (1.24) 49 +234 (5.94) +131 (3.33) -049 (1.24) 49 +234 (5.94) +041 (1.04) -139 (3.53) 50 +2.24 (5.94) +041 (1.04) -229 (5.82) 51 +2.24 (5.94) -1049 (1.24) -319 (8.10) 52 +2.34 (5.94) -103 (3.53) -319 (8.10) 52 +2.34 (5.94) -229 (5.82) +328 (5.94) -229 (5.82) +312 (7.92) -004 (0.10) +176 (4.47) 54 +312 (7.92) -004 (0.10) +086 (2.18) 55 +312 (7.92) -004 (2.39) -004 (0.10) mber of Size Service Contact Supersedd | | | | SOURIAU shall not be lia due to a use of the Pr the Specifications issued b | roducts wh by either of |
| 27 | size ^{no.} co | ontacts contacts rating location 55 22D M All MS27529- | | | | (professional reco PN: 8[| Countr FR |
| | | | | | B 17-04-1 ISS DATE Designed By: TITLE | Date: | minium |
| <u> </u> | | | | | | Gene Tole | eral linear erances: ± |
| | H | G | F | E | FORMAT A3 D | SOL | JRIAU 017W |

