


Universal LED, Ø 1.8 mm Tinted Diffused Miniplast Package



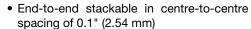
PRODUCT GROUP AND PACKAGE DATA

• Product group: LED

Package: 1.8 mm (miniplast)
Product series: standard
Angle of half intensity: ± 20°

FEATURES

- For DC and pulse operation
- · Luminous intensity categorized



Material categorization:
 For definitions of compliance please see www.vishay.com/doc?99912

Pb-free



ROHS COMPLIANT HALOGEN FREE

FREE GREEN (5-2008)

APPLICATIONS

· General indicating and lighting purposes

PARTS TABLE														
PART	COLOR	LUMINOUS INTENSITY (mcd)		at I _F (nm)		at I _F (mA)	FORWARD VOLTAGE (V)		at I _F (mA)	TECHNOLOGY				
		MIN.	TYP.	MAX.		MIN.	TYP.	MAX.		MIN.	TYP.	MAX.		
TLUR2400	Red	4	15	-	10	-	630	-	10	-	2	3	20	GaAsP on GaP
TLUR2400-AS12	Red	4	15	-	10	-	630	-	10	-	2	3	20	GaAsP on GaP
TLUR2401	Red	4	-	32	10	-	630	-	10	-	2	3	20	GaAsP on GaP
TLUR2401-AS12	Red	4	-	32	10	-	630	-	10	-	2	3	20	GaAsP on GaP

ABSOLUTE MAXIMUM RATINGS (T _{amb} = 25 °C, unless otherwise specified) TLUR2400, TLUR2401						
PARAMETER	TEST CONDITION	SYMBOL	VALUE	UNIT		
Reverse voltage		V_{R}	6	V		
DC forward current		I _F	20	mA		
Surge forward current	t _p ≤ 10 μs	I _{FSM}	0.5	Α		
Power dissipation	T _{amb} ≤ 55 °C	P _V	60	mW		
Junction temperature		T _j	100	°C		
Operating temperature range		T _{amb}	- 40 to + 100	°C		
Storage temperature range		T _{stg}	- 55 to + 100	°C		
Coldovina tompounture	$t \le 3$ s, 2 mm from body	T _{sd}	260	°C		
Soldering temperature	$t \le 5$ s, 4 mm from body	T _{sd}	260	°C		
Thermal resistance junction/ambient		R _{thJA}	450	K/W		



OPTICAL AND ELECTRICAL CHARACTERISTICS ($T_{amb} = 25$ °C, unless otherwise specified) TLUR2400, TLUR2401, RED							
PARAMETER	TEST CONDITION	PART	SYMBOL	MIN.	TYP.	MAX.	UNIT
Luminaus intensitus(1)	1 10 4	TLUR2400	Ι _V	4	15		mcd
Luminous intensity (1)	I _F = 10 mA	TLUR2401	I _V	4		32	mcd
Dominant wavelength	I _F = 10 mA		λ_{d}		630		nm
Peak wavelength	I _F = 10 mA		λ_{p}		640		nm
Angle of half intensity	I _F = 10 mA		φ		± 20		deg
Forward voltage	I _F = 20 mA		V_{F}		2	3	V
Reverse voltage	I _R = 10 μA		V_R	6	15		V
Junction capacitance	V _R = 0 V, f = 1 MHz		Cj		50		pF

Note

 $^{^{(1)}}$ In one packing unit $I_{Vmin.}/I_{Vmax.} \leq 0.5$

LUMINOUS INTENSITY CLASSIFICATION					
GROUP	LIGHT INTENSITY (mcd)				
STANDARD	MIN.	MAX.			
Р	4	8			
Q	6.3	12.5			
R	10	20			
S	16	32			
Т	25	50			

Note

Luminous intensity is tested at a current pulse duration of 25 ms.
The above type numbers represent the order groups which
include only a few brightness groups. Only one group will be
shipped on each bag (there will be no mixing of two groups on
each bag).

In order to ensure availability, single brightness groups will not be orderable.

In a similar manner for colors where wavelength groups are measured and binned, single wavelength groups will be shipped on any one bag.

In order to ensure availability, single wavelength groups will not be orderable.

TYPCIAL CHARACTERISTICS (T_{amb} = 25 °C, unless otherwise specified)

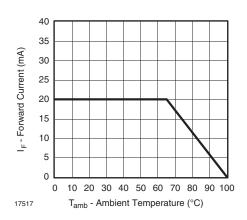


Fig. 1 - Forward Current vs. Ambient Temperature

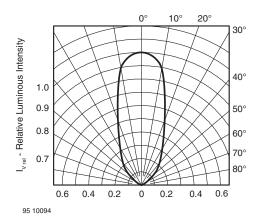


Fig. 2 - Relative Luminous Intensity vs. Angular Displacement

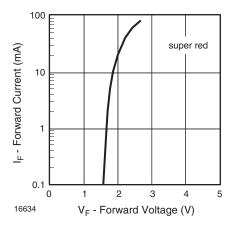


Fig. 3 - Forward Current vs. Forward Voltage

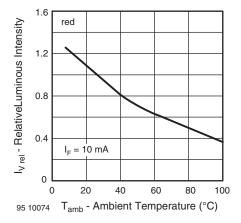


Fig. 4 - Relative Luminous Intensity vs. Ambient Temperature

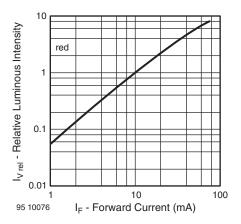


Fig. 5 - Relative Luminous Intensity vs. Forward Current

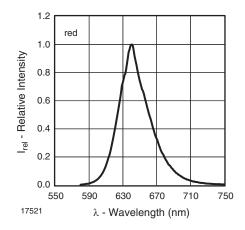
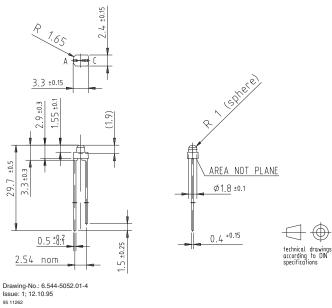


Fig. 6 - Relative Intensity vs. Wavelength

PACKAGE DIMENSIONS in millimeters



Rev. 1.5, 22-Apr-13 3 Document Number: 83288



REEL DIMENSIONS in millimeters

355 52 max. Identification label: Vishay/type/group/tape code/production code/quantity 948641

Fig. 7 - Reel

TAPE

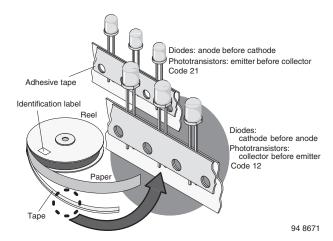
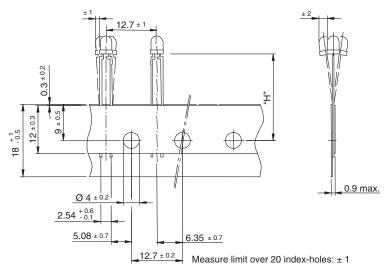


Fig. 8 - LED in Tape

TAPE DIMENSIONS in millimeters



	Reel
Quantity per:	(Mat No. 1764)
	2000

94 8171

Option	Dim. "H" ± 0.5 mm				
AS	17.3				



Legal Disclaimer Notice

Vishay

Disclaimer

ALL PRODUCT, PRODUCT SPECIFICATIONS AND DATA ARE SUBJECT TO CHANGE WITHOUT NOTICE TO IMPROVE RELIABILITY, FUNCTION OR DESIGN OR OTHERWISE.

Vishay Intertechnology, Inc., its affiliates, agents, and employees, and all persons acting on its or their behalf (collectively, "Vishay"), disclaim any and all liability for any errors, inaccuracies or incompleteness contained in any datasheet or in any other disclosure relating to any product.

Vishay makes no warranty, representation or guarantee regarding the suitability of the products for any particular purpose or the continuing production of any product. To the maximum extent permitted by applicable law, Vishay disclaims (i) any and all liability arising out of the application or use of any product, (ii) any and all liability, including without limitation special, consequential or incidental damages, and (iii) any and all implied warranties, including warranties of fitness for particular purpose, non-infringement and merchantability.

Statements regarding the suitability of products for certain types of applications are based on Vishay's knowledge of typical requirements that are often placed on Vishay products in generic applications. Such statements are not binding statements about the suitability of products for a particular application. It is the customer's responsibility to validate that a particular product with the properties described in the product specification is suitable for use in a particular application. Parameters provided in datasheets and / or specifications may vary in different applications and performance may vary over time. All operating parameters, including typical parameters, must be validated for each customer application by the customer's technical experts. Product specifications do not expand or otherwise modify Vishay's terms and conditions of purchase, including but not limited to the warranty expressed therein.

Except as expressly indicated in writing, Vishay products are not designed for use in medical, life-saving, or life-sustaining applications or for any other application in which the failure of the Vishay product could result in personal injury or death. Customers using or selling Vishay products not expressly indicated for use in such applications do so at their own risk. Please contact authorized Vishay personnel to obtain written terms and conditions regarding products designed for such applications.

No license, express or implied, by estoppel or otherwise, to any intellectual property rights is granted by this document or by any conduct of Vishay. Product names and markings noted herein may be trademarks of their respective owners.