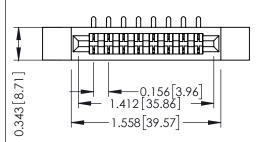
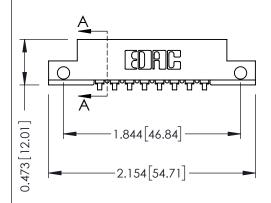
**Mounting Option** 

**Contact Detail** 

.128 (3.25) Dia. Side Mounting Holes 90 Degree Bend (Code 421 Contacts) .156 [3.96] Contact Spacing x .200 [5.08] Row Spacing THIS IS A C.A.D. GENERATED DRAWING DO NOT MAKE MANUAL REVISIONS TO MASTER.

ISSUE NUMBER 1 ORIGINAL





## **See Accompanying Pages for:**

- **Contact Bend Details**
- **Mounting Options**

## SECTION A-A

307 ENG MASTER

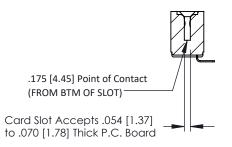
OF 3

**ISSUE** 

DATE: AUG. 11/09

DATE:

SHEET 1



ACAD REFERENCE NO.

NTS

DRAWING NUMBER

J.LEE

307 Assembly

DRAWN:

SCALE:

CHECKED:

307 / 357 Card Edge Connector			
Part Number: 357-008-453-112			
FUIT NUTIDEL. 337-000-433-112		1Z	,
	EDAC INC	GIVEE NOT BE KEI NODOGED, ON GOT IED	
	TORONTO, ONTARIO		1
	CANADA	OR USED AS THE BASIS FOR THE	

YOUR CONNECTION TO QUALITY & SERVICE

MANUFACTURE OR SALE OF APPARATUS

WITHOUT WRITTEN PERMISSION.



