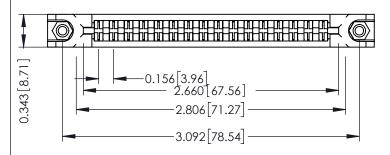
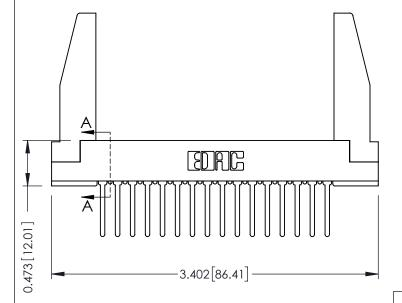
Mounting Option In-Line Card Guides **Contact Detail**

Wire Wrap .046x.013(1.17x0.33) - Tail LG=.520(13.21) .156 [3.96] Contact Spacing x .200 [5.08] Row Spacing





307 / 357 Card Edge Connector Part Number: 357-032-542-278



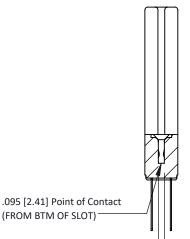
	007 2.10 1117 101211
DRAWN: J.LEE	DATE: AUG. 11/09
CHECKED:	DATE:
SCALE: NTS	SHEET 1 OF 3
DRAWING NUMBER	ISSUE
307 Assembly	1

ACAD REFERENCE NO. 307 FNG MASTER

See Accompanying Pages for:

- **Contact Bend Details**
- **Mounting Options**





(FROM BTM OF SLOT)

Card Slot Accepts .054 [1.37] to .070 [1.78] Thick P.C. Board



