

CKB.M03.GYMG

SUMMARY

Wires

Low voltage

3

	((A)
Aller C		Ľ

Image is for illustrative purpose only

Series	2P
Termination type	Female crimp
IP rating	50
AWG wire size	0.00 - 0.00
Cable Ø	3.20 - 9.20 mm
Status	active
Matching parts	CAB.M03.GYC.C92G

Download Request a quote Catalog

TECHNICAL DETAILS

Mechanics

Shell Style/Model	CK*: Fixed receptacle with two nuts (back panel mounting)
Keying	3 keys (alpha=0, gamma=60; Plug: male contacts; Receptacle: female contacts)
Housing Material	PSU (Polysulfone), gray
Weight	6.52 g

Performance

Configuration	2P.M03: 3 Low V.
Insulator	Y: PEEK for crimp contacts
Rated Current	17 Amps

Specifications

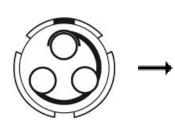
Test voltage (kV rms) Contact-contact: 2.4 Air clerance min.: 1.5 mm Creepage distance min.: 1.5 mm

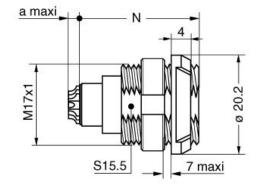
Others

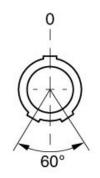
Endurance (Shell): >1000 mating cycles F ret (min): 150 N F ret (max): 250 N

LEMO products and services are provided "as is". LEMO makes no warranties or representations with regard to LEMO product & services or use of them, express, implied or statutory, including for accuracy, completeness, or security. The user is fully responsible for his products and applications using LEMO components.

DRAWINGS







Dimensions

	А	Ν	a
mm.	20.2	25.1	0
in.	0,80	0,99	0,00

RECOMMENDED BY LEMO

Tools

Crimp Tool:	DPC.91.101.A
Crimp settings:	AWG/Selector = 14-16-18/7-6-5
Positionner:	DCE.91.162.BVCM
Extractor:	DCF.91.162.2LT
Replacement contact:	EGG.2B.670.ZZM

Cables

LEMO products and services are provided "as is". LEMO makes no warranties or representations with regard to LEMO product & services or use of them, express, implied or statutory, including for accuracy, completeness, or security. The user is fully responsible for his products and applications using LEMO components.