

# Molded Inductors, Axial Leads, High Frequency and Noise Suppression Applications

### **FEATURES**

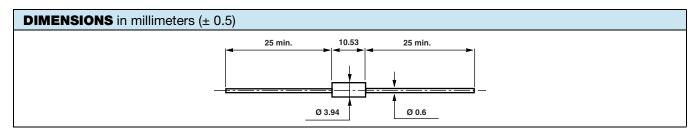
- · Accurate dimensions
- · Superior moisture protection



COMPLIAN

 Material categorization: for definitions of compliance please see <a href="https://www.vishay.com/doc?99912">www.vishay.com/doc?99912</a>

The inductors have copper winding on magnetic core structure.



STANDARD ELECTRICAL SPECIFICATIONS						
MODEL	INDUCTANCE RANGE µH	RATED POWER P <sub>70</sub> °C W	LIMITING ELEMENT VOLTAGE V <sub>RMS</sub>	TOLERANCE (1) ± %	Q RANGE	I RANGE mA
TR022	0.1 to 1000	0.180	500	10	35 to 60	94 to 2600

#### Note

(1)  $\pm$  10 % for 0.1  $\mu$ H < L  $\leq$  1000  $\mu$ H . On request:  $\pm$  5 % and  $\pm$  2 % for 1  $\mu$ H < L  $\leq$  1000  $\mu$ H

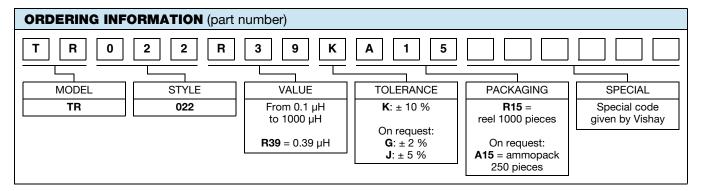
MECHANICAL SPECIF	SPECIFICATIONS			
Coating	Molded epoxy			
Weight	0.78 g			

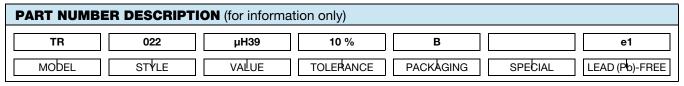
ENVIRONMENTAL SPECIFICATIONS				
Operating temperature range	0 °C to +70 °C			
Temperature limits	-55 °C to +125 °C			

#### **PACKAGING**

Standard: in tape and reel of 1000 pieces, code R15 (R) On request: 250 pieces tape in box "ammopack", code A15 (B)

	MARKING
I	Standard:
	print marked-manufacturer, inductance value, tolerance







www.vishay.com

# Vishay Sfernice

STANDARD VALUES						
INDUCTANCE VALUE µH	TOLERANCE	Q MIN.	TEST FREQUENCY MHz	RESISTANCE MAX. Ω	SRF MIN. MHz	I MAX. mA
0.10	± 10	35	25	0.027	550	2600
0.12	± 10	35	25	0.029	530	2490
0.15	± 10	35	25	0.030	525	2450
0.18	± 10	35	25	0.042	500	2070
0.22	± 10	35	25	0.050	450	1900
0.27	± 10	35	25	0.075	410	1550
0.33	± 10	35	25	0.090	370	1400
0.39	± 10	35	25	0.10	310	1330
0.47	± 10	35	25	0.12	260	1225
0.56	± 10	35	25	0.14	250	1130
0.68	± 10	35	25	0.15	240	1100
0.82	± 10	35	25	0.22	220	900
1	± 10	35	25	0.24	200	860
1.2	± 10	35	7.9	0.20	170	950
1.5	± 10	35	7.9	0.21	150	925
1.8	± 10	35	7.9	0.23	135	885
2.2	± 10	35	7.9	0.24	125	865
2.7	± 10	35	7.9	0.21	110	925
3.3	± 10	35	7.9	0.25	105	850
3.9	± 10	35	7.9	0.27	95	815
4.7	± 10	35	7.9	0.29	90	790
5.6	± 10	35	7.9	0.32	60	750
6.8	± 10	35	7.9	0.47	55	630
8.2	± 10	35	7.9	0.57	50	560
10	± 10	40	7.9	0.90	45	445
12	± 10	50	2.5	1.10	40	400
15	± 10	50	2.5	1.30	38	370
18	± 10	55	2.5	2	34	300
22	± 10	60	2.5	2.2	30	275
27	± 10	60	2.5	2.6	25	260
33	± 10	60	2.5	2.65	22	255
39	± 10	60	2.5	2.70	18	250
47	± 10	60	2.5	2.90	15	245
56	± 10	60	2.5	3.10	14	240
68	± 10	55	2.5	3.40	12	230
82	± 10	55	2.5	3.90	11	215
100	± 10	55	2.5	4.50	10	200
120	± 10	55	0.79	5.20	9	185
150	± 10	55	0.79	5.80	8	175
180	± 10	55	0.79	6.50	7	165
220	± 10	55	0.79	7.20	6	158
240	± 10	55	0.79	7.40	6	155
270	± 10	55	0.79	8	5.7	150
330	± 10	55	0.79	9	5.5	140
390	± 10	55	0.79	10	5.3	135
470	± 10	55	0.79	15	5	110
560	± 10	55	0.79	15.5	4	108
680	± 10	55	0.79	16.5	3.8	104
820	± 10	55	0.79	18	3.6	100
1000	± 10	55	0.79	20	3.2	94



# **Legal Disclaimer Notice**

Vishay

## **Disclaimer**

ALL PRODUCT, PRODUCT SPECIFICATIONS AND DATA ARE SUBJECT TO CHANGE WITHOUT NOTICE TO IMPROVE RELIABILITY, FUNCTION OR DESIGN OR OTHERWISE.

Vishay Intertechnology, Inc., its affiliates, agents, and employees, and all persons acting on its or their behalf (collectively, "Vishay"), disclaim any and all liability for any errors, inaccuracies or incompleteness contained in any datasheet or in any other disclosure relating to any product.

Vishay makes no warranty, representation or guarantee regarding the suitability of the products for any particular purpose or the continuing production of any product. To the maximum extent permitted by applicable law, Vishay disclaims (i) any and all liability arising out of the application or use of any product, (ii) any and all liability, including without limitation special, consequential or incidental damages, and (iii) any and all implied warranties, including warranties of fitness for particular purpose, non-infringement and merchantability.

Statements regarding the suitability of products for certain types of applications are based on Vishay's knowledge of typical requirements that are often placed on Vishay products in generic applications. Such statements are not binding statements about the suitability of products for a particular application. It is the customer's responsibility to validate that a particular product with the properties described in the product specification is suitable for use in a particular application. Parameters provided in datasheets and / or specifications may vary in different applications and performance may vary over time. All operating parameters, including typical parameters, must be validated for each customer application by the customer's technical experts. Product specifications do not expand or otherwise modify Vishay's terms and conditions of purchase, including but not limited to the warranty expressed therein.

Hyperlinks included in this datasheet may direct users to third-party websites. These links are provided as a convenience and for informational purposes only. Inclusion of these hyperlinks does not constitute an endorsement or an approval by Vishay of any of the products, services or opinions of the corporation, organization or individual associated with the third-party website. Vishay disclaims any and all liability and bears no responsibility for the accuracy, legality or content of the third-party website or for that of subsequent links.

Except as expressly indicated in writing, Vishay products are not designed for use in medical, life-saving, or life-sustaining applications or for any other application in which the failure of the Vishay product could result in personal injury or death. Customers using or selling Vishay products not expressly indicated for use in such applications do so at their own risk. Please contact authorized Vishay personnel to obtain written terms and conditions regarding products designed for such applications.

No license, express or implied, by estoppel or otherwise, to any intellectual property rights is granted by this document or by any conduct of Vishay. Product names and markings noted herein may be trademarks of their respective owners.