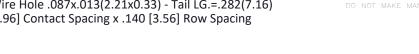
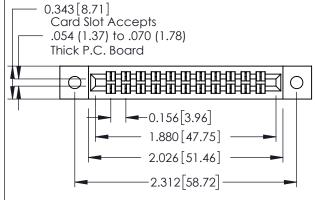
Mounting Option

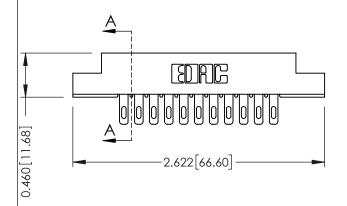
Contact Detail

02-.128 (3.25) Dia. Mounting Holes

500-Wire Hole .087x.013(2.21x0.33) - Tail LG.=.282(7.16) .156 [3.96] Contact Spacing x .140 [3.56] Row Spacing







See Accompanying Page for: Mounting Options

0.295[7.49] Card Slot SECTION A-A 0.090[2.29] Point of Contact

305 / 315 / 355 Card Edge Connector Part Number: 355-022-500-202		ACAD REFERENCE NO. 305 ENG MASTER			
		DRAWN:	J.LEE	DATE: SEPT. 21/09	
		CHECKE):	DATE:	
TORONTO, ONTARIO	THESE DRAWINGS AND SPECIFICATIONS ARE THE PROPERTY OF EDAC INC.,AND SHALL NOT BE REPRODUCED,OR COPIED OR USED AS THE BASIS FOR THE MANUFACTURE OR SALE OF APPARATUS WITHOUT WRITTEN PERMISSION.	SCALE:	NTS	SHEET	1 OF 2
		DRAWING	NUMBER		ISSUE
		3	05 Assembly		1

